




Product catalog Valid from May 2018

Contents

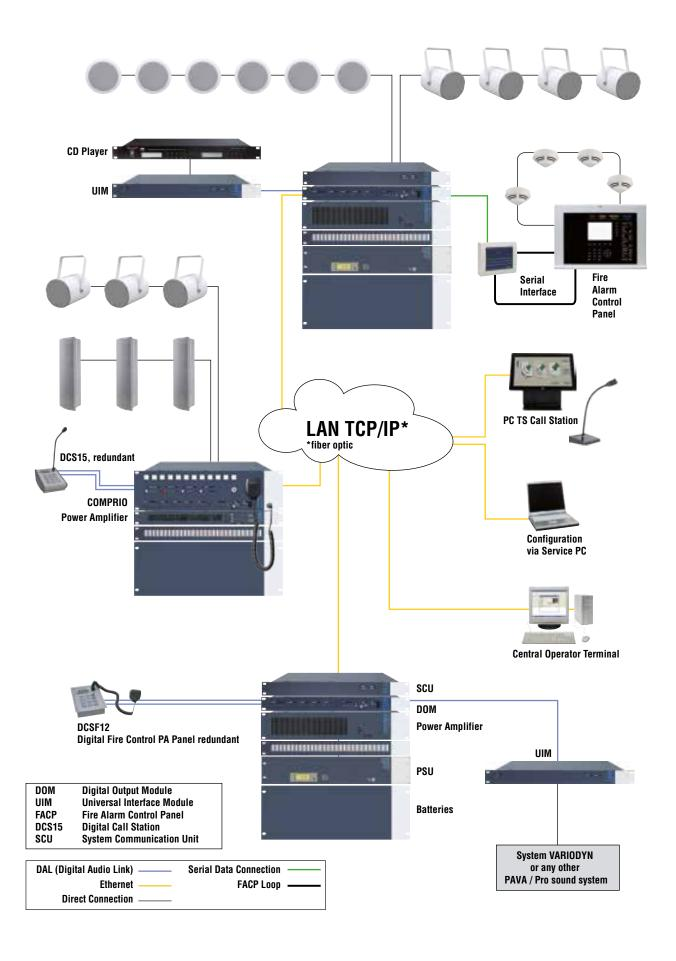
1	VARIODYN D1	3-58
	General Digital Output Module VARIODYN D1 Comprio Loop Technology LIM Power Amplifier Digital Call Station Mains Switching Unit System Communication Unit Universal Interface Module Additional Components / Audio Devices Power Supply Accessories Surge Protection Module FACP Interface VARIODYN D1 PAMMI Plus Cable Overview	4-5 6-7 8-15 16-17 18-21 22-32 33 34 35-36 37 38-40 41-46 47-48 49-51 52-54
2	Sound System	59-60
	Sound System	60
3	Loudspeaker EN 54-24	61-80
	Ceiling Loudspeaker Cabinet Loudspeaker Horn Loudspeaker Sound Projector Spherical Loudspeaker Column Loudspeaker	62-68 69-73 74-76 77-78 79 80
4	Standard Loudspeaker	81-87
	Ceiling Loudspeaker Wall Surface Moubted Loudspeaker Sound Projector Spherical Loudspeaker Horn Loudspeaker Music Cabinet Loudspeaker Accessories	82 83-84 85 85 86 87
5	Volume Regulators	88-89
	Volume Regulators	89
6	Passive Beam Steering Systems	91-96
	LEN-20 LEN-60 LEN-100 LEN-150 LEN-220	92 93 94 95 96
7	Index	97-101
	Part Number Index Keyword Index	98 99-101



		_			
\ / A	ы	$\boldsymbol{\sim}$	-		-1
VΔ	ĸ			Y IV	D1

General	4-5
Digital Output Module	6-7
VARIODYN D1 Comprio	8-15
Loop Technology LIM	16-17
Power Amplifier	18-21
Digital Call Station	22-32
Mains Switching Unit	33
System Communication Unit	34
Universal Interface Module	35-36
Additional Components / Audio Devices	37
Power Supply	38-40
Accessories	41-46
Surge Protection Module	47-48
FACP Interface	49-51
VARIODYN D1 PAMMI Plus	52-54
Cable Overview	55-58

VARIODYN D1



VARIODYN D1 DOM firmware allows to connect up to 400 units and get advantage of the new logical functions, which make it much easier and efficient to configure the DOM. With the firmware comes also the option to connect call stations with a second cable. So it is now possible to do the cable connection to the call station in a redundant way.

VARIODYN D1 Designer, our graphical configuration tool, includes now cutting edge Boolean algebra like "and" and "or" functions to program advanced logical dependency. The program provides now some improved functions and features as well. We suggest to always use the latest edition for your projects.

The new DCS plus call station with DKM plus button extension offers a proven and increased handling for operators. It uses similar functions like DCS15 but an additional red LED ring, close to the microphone capsule, visually signalize "readines to speak" also an additional LED shows fault of the system.

Our management system PAMMI is now in a new version available and enables the use of a microphone on the PC hosting the PAMMI software.

Please also refer to the information we have provided online. In the protected customer area, there are a wide range of resources relating to system setup and planning available for download. Finally, we would like to mention that it is always a good idea to view the areas of fire detection technology and voice alarm as a whole. For that reason, we also provide serial interfaces with great benefits in security and service.

Digital Output Module

583361.22



Features

- Compliant with EN 60849 and EN 50849
- EN 54-16 certified
- 16 audio slots giving a total of 1 hour memory
- 4 independent amplifier channels suitable for use with spurs, zones or loop technology. Built in parametric equalizer, compressor limiter and delay function (upto 9.9 seconds)
- · All functions of an alarm and evacuation system
- · Network into a large system via Ethernet connection
- Offers full monitoring of the system functions
- Automatic and dynamic switching to redundant emergency amplifiers
- Automatic volume control (AVC) even during announcements
- Remote monitoring and configuration via the network
- 24 V DC emergency power supply

Digital Output Module DOM4-8

Part of EN 54-16 approval

The DOM (Digital Output Module) is the central control element of VARIODYN D1. It has interfaces to all input/output assemblies, administers, and monitors the loudspeaker circuits for voice alarm systems and electro-acoustic emergency warning system per EN 60849 and EN 50849. Large or complex system configurations can be implemented through the networking of multiple DOMs via Ethernet. The DOM offers a high level of automatic and constant monitoring as standard. All connected power amplifiers are permanently monitored by the DOM and if a power amplifier becomes faulty, it can be replaced dynamically by a backup amplifier or a backup amplifier channel. The switchover is done automatically by the DOM. The loudspeaker lines are permanently monitored for short circuit, ground fault, and failure as well as impedance deviation. Faulty loudspeaker zones are separated in a non-reacting manner. A DOM contains storage capacity for preset announcements, which can be used for alarm texts and signals (escape alarm, caution signal) and warning signals (gongs). The volume of each source and each amplifier channel can be controlled. Additional filters like parametric equalizer, high-and low pass filter are available. All errors are recognized, displayed and recorded within few seconds meeting the standards. For special applications such as e.g. tunnel, a delay in all four channels can be programmed up to 9.9 sec.

With the available firmware it is to connect up to 400 units and get advantage of the logical functions which make it much easier and efficient to configure the DOM.

The control unit DOM4-8 is equipped with 4 independent amplifier channels in order to operate 8 loudspeaker areas or 4 loudspeaker circuits in VARIODYN D1 loop technology. There is also the option of mixing loop and spur technology with a DOM.

Technical Data Audio output: Output type symmetrically Nominal level max. Outputlevel 0 dBu < 6 dBu 20 ... 20000 Hz < 0.03 % @ 1 kHz > 70 dB/75 dB (A) Transmission range Harmonic distortion at nominal level Signal/Noise ratio Output impedance Sensor Input (AVC): $> 5 k\Omega, < 500 pF$ symmetrically -51 dBu Input type Nominal level 0 dBu Nominal level for emergency telephone station 100 ... 8000 Hz < 0.02 % @ 1 kHz > 60 dB/65 dB (A) Transmission range Harmonic distortion at nominal level Signal/Noise ratio typ. 200 Ω Load impedance Common technical data: 90 .. 264 V AC 47 ... 63 Hz 24 V DC Rated voltage Rated frequency Emergency power supply Power consumption 24 V DC 40 / 70 W (@230 V, w/o / with 4 x DAL) 100 V DC/1 Å -5 °C ... 55 °C 15 ... 90 % (non-condensing) Contact load relay Ambient temperature Air humidity approx. 5.7 kg W: 483 mm H: 44 mm D: 345 mm (1 HU, 19") Weiaht Dimensions

Accessories

Declaration of Performance

583451.21	Cable for cabinet rear panel DOM4-8
583486A	Patch cable CAT5, 1 m yellow (Ethernet)
583487A	Patch cable CAT5, 2 m yellow (Ethernet)
583488A	Patch cable CAT5, 3 m yellow (Ethernet)
583496	End-of-line module (EOL)
581310	Measuring microphone for D1 AVC in a 5" recessed ceiling housing
581316	Microphone, for AVC
583703	Mounting set 1
583342	Loop Isolator Module
583708.HO	Ventilation panel 1 HU with Honeywell logo

583362.22



Features

- Compliant with EN 60849 and EN 50849
- EN 54-16 certified
- 16 audio slots giving a total of 1 hour memory
- 4 independent amplifier channels suitable for use with spurs, zones or loop technology. Built in parametric equalizer, compressor limiter and delay function (upto 9.9 seconds)
- · All functions of an alarm and evacuation system
- · Network into a large system via Ethernet connection
- Offers full monitoring of the system functions
- · Automatic and dynamic switching to redundant emergency amplifiers
- · Automatic volume control (AVC) even during announ-
- Remote monitoring and configuration via the network
- 24 V DC emergency power supply

Digital Output Module DOM4-24

Part of EN 54-16 approval

The DOM (Digital Output Module) is the central control element of VARIODYN D1. It has interfaces to all input/output assemblies, administers, and monitors the loudspeaker circuits for voice alarm systems and electro-acoustic emergency warning system per EN 60849 and EN 50849. Large or complex system configurations can be implemented through the networking of multiple DOMs via Ethernet. The DOM offers a high level of automatic and constant monitoring as standard. All connected power amplifiers are permanently monitored by the DOM and if a power amplifier becomes faulty, it can be replaced dynamically by a backup amplifier or a backup amplifier channel. The switchover is done automatically by the DOM. The loudspeaker lines are permanently monitored for short circuit, ground fault, and failure as well as impedance deviation. Faulty loudspeaker zones are separated in a non-reacting manner. A DOM contains storage capacity for preset announcements, which can be used for alarm texts and signals (escape alarm, caution signal) and warning signals (gongs). The volume of each source and each amplifier channel can be controlled. Additional filters like parametric equalizer, high-and low pass filter are available. All errors are recognized, displayed and recorded within few seconds meeting the standards. For special applications such as e.g. tunnel, a delay in all four channels can be programmed up to 9.9 sec.

With the new Firmware it is now possible to connect up to 400 units and get advantage of the new logical functions which makes it much easier and efficient to configure the DOM.

The control unit DOM4-24 is equipped with 4 independent amplifier channels in order to operate 24 loudspeaker areas or 4 loudspeaker circuits in VARIODYN D1 loop technology. There is also the option of mixing loop and spur technology with a DOM

Technical Data Audio output: Output type Nominal level max. Outputlevel symmetrically 0 dBu < 6 dBu 20 ... 20000 Hz < 0.03 % @ 1 kHz > 70 dB/75 dB (A) > 5 kΩ, < 500 pF Transmission range Harmonic distortion at nominal level Signal/Noise ratio Output impedance Sensor Input (AVC): symmetrically -51 dBu 0 dBu Input type Nominal level Nominal level for emergency telephone station 100 ... 8000 Hz < 0.02 % @ 1 kHz > 60 dB/65 dB (A) Transmission range Harmonic distortion at nominal level Signal/Noise ratio typ. 200 Ω Load impedance Common technical data: 90 .. 264 V AC 47 ... 63 Hz 24 V DC Rated voltage Rated frequency Emergency power supply Power consumption Contact load relay

24 V DC 50 / 80 W (@230 V, w/o / with 4 x DAL) 100 V DC/1 Å -5 °C ... 55 °C 15 ... 90 % (non-condensing) Ambient temperature Air humidity approx. 6.8 kg W: 483 mm H: 44 mm D: 349 mm (1 HU, 19") Weiaht

Dimensions

Declaration of Performance DoP-2099713070

Accessories

583452.21	Cable for cabinet rear panel DOM4-24
583486A	Patch cable CAT5, 1 m yellow (Ethernet)
583487A	Patch cable CAT5, 2 m yellow (Ethernet)
583488A	Patch cable CAT5, 3 m yellow (Ethernet)
583496	End-of-line module (EOL)
581310	Measuring microphone for D1 AVC in a 5" recessed ceiling housing
581316	Microphone, for AVC
583703	Mounting set 1
583342	Loop Isolator Module
583708.HO	Ventilation panel 1 HU with Honeywell logo

VARIODYN D1

VARIODYN D1 Comprio

VARIODYN D1 Comprio

Our VARIODYN D1 Voice Alarm System has grown, so that in the future it can be even better, even more cost effective, and even more efficient in small and medium-sized properties. The compact Comprio control unit is available in different variants, and together with the new 4XD125B and 4XD250B four-channel amplifiers, it represents a complete voice alarm system for small and medium-sized properties.

The 4XD125B and 4XD250B four-channel amplifiers also includes a battery charger for the emergency power supply of this small system. The new amplifiers also provide the option to use one channel as backup amplifier for the other three channels. In this case a separate backup amplifier is no longer required.. The components are designed for installation in a 19" housing or upright cabinet. We have provided special compact housing variants with 12 HU each. If desired, these components can also be housed in the larger housings and upright cabinets of our VARIODYN D1 line together with the other DOM and amplifiers.

The new components are integrated in the product approval of the VARIODYN D1 Voice Alarm System.

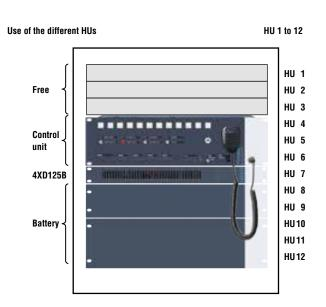
Of course, all peripheral components and accessory parts of the VARIODYN D1, such as call stations, housing, converter, cable, etc., can also be used with these new components. The programming is still carried out easily and conveniently using the Designer software tool. An VARIODYN D1 expert can jump into the Comprio at full speed without any additional effort and use the new components with no problems. That saves time, money, warehouse space, and minimizes additional training costs. If desired, the Part No. 583308 handheld microphone can be plugged directly into the Comprio.

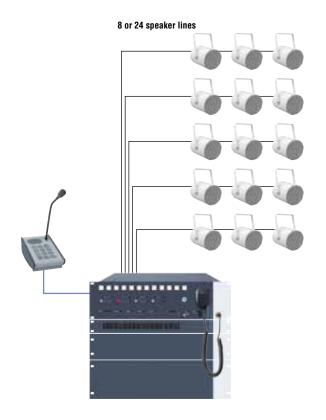
Comprio system (4 variants)

583940 VARIODYN D1 Comprio 4-8 (standalone without ethernet) 583941 VARIODYN D1 Comprio 4-24 (standalone without ethernet) 583944 VARIODYN D1 Comprio 4-8 net (network variant) 583945 VARIODYN D1 Comprio 4-24 net (network variant)

Rack mounted system (12 HUs)

System overview





VARIODYN D1 Comprio

583940



Features

- One hour audio memory (flash)
- 4 channel parametric equalizer, compressor/limiter and delay (up to 9.9 seconds)
- Loudspeaker LOOP support
- EN 54-16 certified
- Compliant with EN 60849 and EN 50849
- All functions of an alarm and evacuation system
- Permanent monitoring of all functions
- · Automatic and dynamic switching of back up amplifier
- Automatic volume control (AVC) even also during announcements
- Two monitored 24 V DC power supply inputs
- 12 contact inputs (8 of which can be monitored)
- 8 relay outputs
- 1 audio output and 2 audio inputs
- 3 DAL port
- 1 TWI port

VARIODYN D1 Comprio 4-8 (Stand alone without Ethernet)

Part of EN 54-16 approval

Comprio is the central control panel of a VARIODYN D1 system for small and medium sized projects. When combined with the 4XD125B or 4XD250B four channel amplifiers, they provide a complete voice alarm system for projects such as schools and small hotels. The emergency power supply is integrated into the 4XD125B and 4XD250B four channel amplifiers. The system is compliant with voice alarm standards and elector-acoustic emergency warning systems DIN VDE 0833-4, EN 60849 and EN 50849.

All amplifiers are permanently monitored and in the case of a fault a backup amplifier can automatically replace it. If a 4XD125B or 4XD250B amplifier is used it is possible to use three channels to power the speaker zones and use the fourth channel as a backup amplifier. All loudspeaker zones are permanently monitored for short circuit, ground fault, failures and impedance deviation. Faulty loudspeaker zones are separated in a non-reactive manner. Any errors are recognized, displayed and recorded within seconds, ensuring all relevant standards are met.

The Comprio control panel contains storage capacity pre-recorded audio messages which can be used for alarm texts and signals (evacuation alarm/ all clear signals) and caution signals (gongs). The volume of each source and each amplifier channel can be controlled. Additional filters such as parametric equalizer, high-and low pass filter can be programmes. For special applications such as tunnels a delay is available of to 9.9 seconds can be programmed.

The Comprio control panel can be connected to four independent amplifier channels to operate a total of 8 loudspeaker zones or four loudspeaker rings in VARIODYN D1 loop technology. It is also possible to mix spur and loop technology.

The Comprio further features 12 contact inputs, of which eight can be programmed with supervision, 8 potential-free relay outputs, an audio line out and up to 2 audio line in ports, and / or up to 3 microphone inputs, 3 DAL connections, and one TWI port.

This variant is a "stand-alone" unit. If Ethernet networking is desired to connect with other Comprio control panels or DOM, the network variant Part No. 583944 should be ordered.

Additional accessories like the handheld microphone, housing, cable, call station etc. must be ordered separately.

Technical Data

Transmission range 20 ... 20000 Hz typ. 200 Ω < 0.03 % -5 °C ... 55 °C -10 °C ... 60 °C Load impedance Harmonic distortion at nominal level Ambient temperature Storage temperature ... 60 °C Air humidity 15 ... 90 % Weight

approx. 5.7 kg W: 483 mm H: 133 mm D: 345 mm (3 HE, 19") Dimensions

Declaration of Performance DoP-00376130701

Accessories 583708 HO

583708.HO	Ventilation panel 1 HU with Honeywell logo
583308	Handheld microphone for VARIODYN D1 Comprio
583441.10	Backup cable RC41 VARIODYN D1
584913	Rack for Comprio
584913.R	Rack for Comprio (mounting included)
583414	Cable set 24 V DC-VARIODYN D1 Comprio / 4XD125B or 4XD250B
581732	Battery 12 V / 65 Ah
581340	Periphery clamp for top-hat rail
583466A	Patch cable CAT5, 0.5 m gray (periphery)
583467A	Patch cable CAT5, 1 m gray (periphery)
583469A	Patch cable CAT5, 3 m gray (periphery)
583483	Patch cable CAT5, 3 m blue (DAL)
583451.21	Cable for cabinet rear panel DOM4-8
583477.21	Output cable 2 amplifier DOM
583491	Input cable DOM amplifier, 0.5 m green
583496	End-of-line module (EOL)
581310	Measuring microphone for D1 AVC in a 5" recessed ceiling housing
581316	Microphone, for AVC
583703	Mounting set 1
583332	Overvoltage protection for UIM contacts

VARIODYN D1 Comprio

583941



Features

- One hour audio memory (flash)
- 4 channel parametric equalizer, compressor/limiter and delay (up to 9.9 seconds)
- Loudspeaker LOOP support
- EN 54-16 certified
- Compliant with EN 60849 and EN 50849
- All functions of an alarm and evacuation system
- Permanent monitoring of all functions
- · Automatic and dynamic switching of back up amplifier
- Automatic volume control (AVC) even also during announcements
- Two monitored 24 V DC power supply inputs
- 12 contact inputs (8 of which can be monitored)
- 8 relay outputs
- 1 audio output and 2 audio inputs
- 3 DAL port
- 1 TWI port

VARIODYN D1 Comprio 4-24 (Stand alone without Ethernet)

Part of EN 54-16 approval

Comprio is the central control panel of a VARIODYN D1 system for small and medium sized projects. When combined with the 4XD125B or 4XD250B four channel amplifiers, they provide a complete voice alarm system for projects such as schools and small hotels. The emergency power supply is integrated into the 4XD125B and 4XD250B four channel amplifiers. The system is compliant with voice alarm standards and elector-acoustic emergency warning systems DIN VDE 0833-4, EN 60849 and EN 50849.

All amplifiers are permanently monitored and in the case of a fault a backup amplifier can automatically replace it. If a 4XD125B or 4XD250B amplifier is used it is possible to use three channels to power the speaker zones and use the fourth channel as a backup amplifier. All loudspeaker zones are permanently monitored for short circuit, ground fault, failures and impedance deviation. Faulty loudspeaker zones are separated in a non-reactive manner. Any errors are recognized, displayed and recorded within seconds, ensuring all relevant standards are met.

The Comprio control panel contains storage capacity pre-recorded audio messages which can be used for alarm texts and signals (evacuation alarm/ all clear signals) and caution signals (gongs). The volume of each source and each amplifier channel can be controlled. Additional filters such as parametric equalizer, high-and low pass filter can be programed. For special applications such as tunnels a delay is available of to 9.9 seconds can be programmed.

The Comprio control panel can be connected to four independent amplifier channels to operate a total of 24 loudspeaker zones or four loudspeaker rings in VARIODYN D1 loop technology. It is also possible to mix spur and loop technology.

The Comprio further features 12 contact inputs, of which eight can be programmed with supervision, 8 potential-free relay outputs, one audio line out and up to 2 audio line in ports, and / or up to 3 microphone inputs, 3 DAL connections, and one TWI port.

This variant is a "stand-alone" unit. If Ethernet networking is desired to connect with other Comprio control panels or DOM, the network variant Part No. 583944 should be ordered.

Additional accessories like the handheld microphone, housing, cable, call station etc. must be ordered separately.

Technical Data

 Weight
 approx. 6.8 kg

 Dimensions
 W: 483 mm H: 133 mm D: 345 mm (3 HE, 19")

Declaration of Performance DoP-00376130701

Accessories

Accessories	
583708.HO	Ventilation panel 1 HU with Honeywell logo
583308	Handheld microphone for VARIODYN D1 Comprio
583441.10	Backup cable RC41 VARIODYN D1
584913	Rack for Comprio
584913.R	Rack for Comprio (mounting included)
583414	Cable set 24 V DC-VARIODYN D1 Comprio / 4XD125B or 4XD250B
581732	Battery 12 V / 65 Ah
581340	Periphery clamp for top-hat rail
583466A	Patch cable CAT5, 0.5 m gray (periphery)
583467A	Patch cable CAT5, 1 m gray (periphery)
583469A	Patch cable CAT5, 3 m gray (periphery)
583483	Patch cable CAT5, 3 m blue (DAL)
583452.21	Cable for cabinet rear panel DOM4-24
583477.21	Output cable 2 amplifier DOM
583491	Input cable DOM amplifier, 0.5 m green
583496	End-of-line module (EOL)
581310	Measuring microphone for D1 AVC in a 5" recessed ceiling housing
581316	Microphone, for AVC
583703	Mounting set 1
583332	Overvoltage protection for UIM contacts



Features

- One hour audio memory (flash)
- 4 channel parametric equalizer, compressor/limiter and delay (up to 9.9 seconds)
- Loudspeaker LOOP support
- EN 54-16 certified
- Compliant with EN 60849 and EN 50849
- All functions of an alarm and evacuation system
- Networkable via Ethernet, build in 4 port switch
- · Permanent monitoring of all functions
- · Automatic and dynamic switching of back up amplifier
- Automatic volume control (AVC) even also during announcements
- Remote monitoring and configuration via network
- Two monitored 24 V DC power supply inputs
- 12 contact inputs (8 of which can be monitored)
- 8 relay outputs
- 1 audio output and 2 audio inputs
- 3 DAL port
- 1 TWI port

VARIODYN D1 Comprio 4-8 net (with Ethernet)

Part of EN 54-16 approval

Comprio is the central control panel of a VARIODYN D1 system for small and medium sized projects. When combined with the 4XD125B or 4XD250B four channel amplifiers, they provide a complete voice alarm system for projects such as schools and small hotels. The emergency power supply is integrated into the 4XD125B and 4XD250B four channel amplifiers. The system is compliant with voice alarm standards and elector-acoustic emergency warning systems DIN VDE 0833-4, EN 60849 and EN 50849.

All amplifiers are permanently monitored and in the case of a fault a backup amplifier can automatically replace it. If a 4XD125B or 4XD250B amplifier is used it is possible to use three channels to power the speaker zones and use the fourth channel as a backup amplifier. All loudspeaker zones are permanently monitored for short circuit, ground fault, failures and impedance deviation. Faulty loudspeaker zones are separated in a non-reactive manner. Any errors are recognized, displayed and recorded within seconds, ensuring all relevant standards are met.

The Comprio control panel contains storage capacity pre-recorded audio messages which can be used for alarm texts and signals (evacuation alarm/ all clear signals) and caution signals (gongs). The volume of each source and each amplifier channel can be controlled. Additional filters such as parametric equalizer, high-and low pass filter can be programmed. For special applications such as tunnels a delay is available of to 9.9 seconds can be programmed.

The Comprio control panel can be connected to four independent amplifier channels to operate a total of eight loudspeaker zones or four loudspeaker rings in VARIODYN D1 loop technology. It is also possible to mix spur and loop technology.

The Comprio further features 12 contact inputs, of which eight can be programmed with supervision, 8 potential-free relay outputs, one audio line out and up to 2 audio line in ports, and / or up to 3 microphone inputs, 3 DAL connections, and one TWI port.

This version features an Ethernet connection to other Ethernet capable devices of the VARIODYN D1 family.

Additional accessories like the handheld microphone, housing, cable, call station etc. must be ordered separately.

Technical Data

 Weight
 approx. 5.7 kg

 Dimensions
 W: 483 mm H: 133 mm D: 345 mm (3 HE, 19")

Declaration of Performance DoP-00376130701

Accessories

303700.110	ventilation parier i no with noneywell logo
583308	Handheld microphone for VARIODYN D1 Comprio
583441.10	Backup cable RC41 VARIODYN D1
584913	Rack for Comprio
584913.R	Rack for Comprio (mounting included)
583414	Cable set 24 V DC-VARIODYN D1 Comprio / 4XD125B or 4XD250B
581732	Battery 12 V / 65 Ah
581340	Periphery clamp for top-hat rail
583466A	Patch cable CAT5, 0.5 m gray (periphery)
583467A	Patch cable CAT5, 1 m gray (periphery)
583469A	Patch cable CAT5, 3 m gray (periphery)
583483	Patch cable CAT5, 3 m blue (DAL)
583451.21	Cable for cabinet rear panel DOM4-8
583477.21	Output cable 2 amplifier DOM
583491	Input cable DOM amplifier, 0.5 m green
583496	End-of-line module (EOL)
581310	Measuring microphone for D1 AVC in a 5" recessed ceiling housing
581316	Microphone, for AVC
583703	Mounting set 1
583332	Overvoltage protection for UIM contacts

Ventilation panel 1 HLI with Honeywell logo

VARIODYN D1 Comprio

583945



Features

- One hour audio memory (flash)
- 4 channel parametric equalizer, compressor/limiter and delay (up to 9.9 seconds)
- Loudspeaker LOOP support
- EN 54-16 certified
- Compliant with EN 60849 and EN 50849
- All functions of an alarm and evacuation system
- Networkable via Ethernet, build in 4 port switch
- Permanent monitoring of all functions
- · Automatic and dynamic switching of back up amplifier
- Automatic volume control (AVC) even also during announcements
- Remote monitoring and configuration via network
- Two monitored 24 V DC power supply inputs
- 12 contact inputs (8 of which can be monitored)
- 8 relay outputs
- 1 audio output and 2 audio inputs
- 3 DAL port
- 1 TWI port

VARIODYN D1 Comprio 4-24 net (with Ethernet)

Part of EN 54-16 approval

Comprio is the central control panel of a VARIODYN D1 system for small and medium sized projects. When combined with the 4XD125B or 4XD250B four channel amplifiers, they provide a complete voice alarm system for projects such as schools and small hotels. The emergency power supply is integrated into the 4XD125B and 4XD250B four channel amplifiers. The system is compliant with voice alarm standards and elector-acoustic emergency warning systems DIN VDE 0833-4, EN 60849 and EN 50849.

All amplifiers are permanently monitored and in the case of a fault a backup amplifier can automatically replace it. If a 4XD125B or 4XD250B amplifier is used it is possible to use three channels to power the speaker zones and use the fourth channel as a backup amplifier. All loudspeaker zones are permanently monitored for short circuit, ground fault, failures and impedance deviation. Faulty loudspeaker zones are separated in a non-reactive manner. Any errors are recognized, displayed and recorded within seconds, ensuring all relevant standards are met.

The Comprio control panel contains storage capacity pre-recorded audio messages which can be used for alarm texts and signals (evacuation alarm/ all clear signals) and caution signals (gongs). The volume of each source and each amplifier channel can be controlled. Additional filters such as parametric equalizer, high-and low pass filter can be programmed. For special applications such as tunnels a delay is available of to 9.9 seconds can be programmed.

The Comprio control panel can be connected to four independent amplifier channels to operate a total of 24 loudspeaker zones or four loudspeaker rings in VARIODYN D1 loop technology. It is also possible to mix spur and loop technology.

The Comprio further features 12 contact inputs, of which eight can be programmed with supervision, 8 potential-free relay outputs, one audio line out and up to 2 audio line in ports, and / or up to 3 microphone inputs, 3 DAL connections, and one TWI port.

This version features an Ethernet connection to other Ethernet capable devices of the VARIODYN D1 family.

Additional accessories like the handheld microphone, housing, cable, call station etc. must be ordered separately.

Technical Data

 Weight
 approx. 6.8 kg

 Dimensions
 W: 483 mm H: 133 mm D: 345 mm (3 HE, 19")

Declaration of Performance DoP-00376130701

Accessories

303700.110	veritiation parier i i io with rioneywell logo
583308	Handheld microphone for VARIODYN D1 Comprio
583441.10	Backup cable RC41 VARIODYN D1
584913	Rack for Comprio
584913.R	Rack for Comprio (mounting included)
583414	Cable set 24 V DC-VARIODYN D1 Comprio / 4XD125B or 4XD250B
581732	Battery 12 V / 65 Ah
581340	Periphery clamp for top-hat rail
583466A	Patch cable CAT5, 0.5 m gray (periphery)
583467A	Patch cable CAT5, 1 m gray (periphery)
583469A	Patch cable CAT5, 3 m gray (periphery)
583483	Patch cable CAT5, 3 m blue (DAL)
583452.21	Cable for cabinet rear panel DOM4-24
583477.21	Output cable 2 amplifier DOM
583491	Input cable DOM amplifier, 0.5 m green
583496	End-of-line module (EOL)
581310	Measuring microphone for D1 AVC in a 5" recessed ceiling housing
581316	Microphone, for AVC
583703	Mounting set 1
583332	Overvoltage protection for UIM contacts

Ventilation panel 1 HLI with Honeywell logo

580242



Features

- EN 54-4 and EN 54-16 certified
- Compliant with EN 60849 and EN 50849
- Class D technology, efficiency> = 80 %
- 4 independent amplifier channels
- One of four amplifier channels can be used as general back up channel
- · One height unit
- Ideal for use with the VARIODYN D1 Comprio
- · Self-monitoring and self-test by microcontroller
- · Protected against overload, short circuit and overheating
- Smooth and fast step-down in 1dB steps in the event of overdrive or over load
- 24 V DC PSU for back up mains power
- Integrated battery charger according to EN 54-4 for charging batteries up to a capacity of 65 Ah (2 x 12 V / 65 Ah) for emergency power supply of the amplifier and one Comprio or DOM
- · Temperature controlled variable speed fans

Part of EN 54-16 approval

Four-channel amplifier 4XD125B

Four-channel power amplifier with built in battery charger for emergency power supply of VARI-ODYN D1 Comprio. 4XD125B has 4 independent amplifier channels each with 125 W in class D direct drive technology. Due to the fact that all amplifier channels are completely independent from each other, it is possible to use one channel for back up. This could be for the other 3 channels or alternatively for other amplifier channels of other amplifiers with the same or lower output power (only 4XDxxxB models). The amplifier may be used with the VARIODYN D1 Comprio, as well as a DOM. It is also possible to use the amplifier with a separate PSU, in this case the internal battery charger must be disabled.

Technical Data

Rated voltage 50 ... 60 Hz (+10 % / -5 %) 2.95 A 4 x125W 24 V DC Rated frequency Rated current Power output Emergency power supply Technology Transmission range Class D 20 ... 22000 Hz > 20 kΩ (balanced) > 42 dB < 0.3 % -5 °C ... 55 °C -10 °C ... 55 °C Load impedance Channel separation Harmonic distortion at nominal level Ambient temperature 0 ... 93 % gray Storage temperature Air humidity

gray, similar to RAL 7016 Color Weight approx. 9 kg W: 483 mm H: 44 mm D: 402 mm 1 HU, 19"

Dimensions

Declaration of Performance DoP-00376130701



The amplifier 4XD125B is not suitable for use with VARIODYN D1 loop technology.

Accessories

Input cable DOM amplifier, 0.5 m, green (two units required) 583491

583477.21 Output cable 2 amplifier DOM

583414 Cable set 24 V DC VARIODYN D1 Comprio / 4XD

583413 Cable set for connecting the batteries to the 4XDxxxB amplifiers

580243



Features

- EN 54-4 and EN 54-16 certified
- Compliant with EN 60849 and EN 50849
- Class D technology, efficiency> = 80 %
- 4 independent amplifier channels
- One of four amplifier channels can be used as general back up channel
- Two Height Unit (2 HU)
- Ideal for use with the VARIODYN D1 Comprio
- · Self-monitoring and self-test by microcontroller
- · Protected against overload, short circuit and overhea-
- Smooth and fast step-down in 1dB steps in the event of overdrive or over load
- 24 V DC PSU for back up mains power
- Integrated battery charger according to EN 54-4 for charging batteries up to a capacity of 65 Ah (2 x 12 V / 105 Ah) for emergency power supply of the amplifier and one Comprio or DOM
- · Temperature controlled variable speed fans

Four-channel amplifier 4XD250B

Part of the EN 54-16 approval

Four-channel amplifier with integrated battery recharging system for the emergency power supply to the VARIODYN D1 Comprio. The 4XD250B features 4 independent amplifier channels, each with 250 W, in class D direct drive technology. Due to the fact that all amplifier channels are completely independent from each other, it is possible to use one channel for back up. This could be for the other 3 channels or alternatively for other amplifier channels of other amplifiers with the same or lower output power (only 4XDxxxB and 4XDxxxW models). The amplifier can be used in combination with the VARIODYN D1 Comprio as well as with a DOM. It is also possible to use the amplifier also with a separate PSU, the internal PSU must be switched of then. In this case the internal battery charger must be disabled.

Technical Data

230 V AC 50 ... 60 Hz (+10 % / -5 %) Rated voltage Rated frequency Power output 4 x 250W Emergency power supply 24 V DC Class D 20 ... 22000 Hz > 75 dB Technology Transmission range Channel separation 0.3 % @ 1 kHz
 -5 ° C ... 55 ° C
 -10 ° C ... 55 ° C
 ... 93 %
 gray, smillar to RAL 7016 Harmonic distortion at nominal level Ambient temperature Storage temperature Air humidity Color approx. 12 kg W: 483 mm H: 90 mm D: 408 mm Weight Dimensions DoP-00376130701 Declaration of Performance

Accessories

583491 Input cable DOM amplifier, 0.5 m, green (two times needed) 583477.21 Output cable 2 amplifier DOM Cable set 24 V DC VARIODYN D1 Comprio / 4XD 583414 583413 Cable set for connecting the batteries to the 4XDxxxB amplifiers

VARIODYN D1 Comprio

583308

Hand-held microphone for VARIODYN D1 Comprio



Part of EN 54-16 approval

Hand-held microphone with announcement key in order to talk directly into the Comprio control unit. The microphone is inserted into the socket directly on the front of the Comprio, and can also be mounted there.

Technical Data

Declaration of Performance

DoP-00376130701

581732

Battery 12 V / 65 Ah



Emergency battery for usage in emergency power supply of Voice Alarm applications. Required per 2 pieces.

Technical Data

Weight Dimensions

approx. 21.3 kg W: 348 mm H: 178 mm D: 163 mm

581730

Battery for emergency power supply 12 V / 105 Ah



Emergency battery for usage in emergency power supply of Voice Alarm applications.

Technical Data

Weight Dimensions

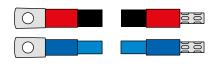
approx. 32.5 kg L: 502 mm W: 111 mm H: 236 mm

Features

- Optimized for using in 19"-cabinets
- Front terminal

583413

Cable set for connecting batteries to VARIODYN D1 4XDxxxB amplifier

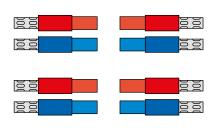


Standard cable set for internal housing connection of the batteries to the amplifier 4XD125B or 4XD250B.



583414

Cable set 24 V DC VARIODYN D1 Comprio 4XD



Standard cable set for connecting Comprios to the amplifier 4XD125B or 4XD250B.

583491A

CAT5 patch cable, 0,5 m green (DOM to amplifier)



Prefabricated cable from the DOM to the 2-channel power amplifier. If a 4 channel amplifier is used, this cable is needed two times.

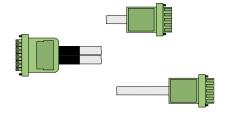
green

Technical Data

Color

583477.21

Output cable 2 amplifier DOM



Prefabricated cabling of power amplifiers, 4 channels (max. 100 V) to the DOM.

583441.10

Backup cable RC 41 VARIODYN D1, 0.5 m



Prefabricated cabling of a general average channel on 3 user channels, for the 3:1 average in conjunction with a four-channel amplifier 4XD125B (Part No. 580242) or 4XD250B (Part No. 580243). Length 2 m. Short version for Comprio applications.

Loop Technology LIM

Technology has developed rapidly in the area of electronics in recent years. This has opened up a host of new possibilities for optimizing existing technical solutions and developing new, innovative products. This trend can also be noted in the area of voice alarms.

Spur circuit versus loop wiring system

In the past, 100 V loudspeaker lines were designed exclusively using spur technology. This led to a high risk of failure, because if one spur circuit was interrupted, all the loudspeakers after the wire break would fail. The entire spur circuit would go down in the case of a short circuit.

Minimizing the risk of failure

To minimize this risk of failure in the case of a wire break or short circuit, A/B wiring was used for a long time for based systems on DIN VDE 0833-4 (safety level 2 and 3).

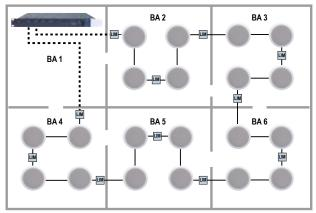
In the case of A/B wiring, half of the loudspeakers in a room are operated on different loudspeaker lines.

This means that in the case of a basic line fault, such as a wire break or short circuit, half of the loudspeakers in the relevant area will still be in operation.

If half of the loudspeakers fail and the alarms are therefore operating at half power, the sound level is reduced by about 3 dB if the loudspeakers are arranged correctly.

VARIODYN D1 loop technology is a new technology for optimizing the reliability of the loudspeaker connection.

With this new type of technology, a wire-break and short-circuit-resistant loop is constructed, similar to the case of fire detection technology.



One of the first systems on the market

VARIODYN D1 is one of the first voice alarm systems on the mark have this loop wiring system technology. This new technology is ba on the proven DOM4-8 which is used for creating up to 4 wire-brea and short-circuit-resistant loops. On each of these 4 loops, up to 64 loop isolator modules can be used. Impedance monitoring is used i terms of monitoring technology, which, unlike other solutions, does require coupling capacitors in the loudspeakers. The loop isolator modules monitor the loudspeaker loop in connection with the DOM isolate the faulty piece of wire from the loop in the case of a short circuit. This means that if each loudspeaker is equipped with a loop isolator module, 100 % system reliability is ensured in the case of a basic line fault

The main advantages of this loop technology are as follows:

- 100 % system reliability when each loudspeaker is provided with loop isolator module
- · A/B wiring can be replaced easily
- · Only minimum E30 cables needed
- · Considerable cost savings for wiring and installation
- · Second loudspeaker not necessary in small rooms

---- E 30 cable
---- Standard cable

583342



Features

- Much higher safety compared to spur cabling
- Fully redundant 100 V loop wiring system technology
- Extensive topologies are possible
- Short-circuit and wire break tolerant
- EN 54-17 certified
- · Large saving in wiring and installation

Loop Isolator Module LIM

Approval: EN 54-17

Loop Isolator Module to install a short-circuit and open-circuit tolerant 100 V loudspeaker loop wiring system in VARIODYN D1 loop technology. The modules monitor the current on the loudspeaker ring and disconnect in case of over-current, e.g. in the case of short-circuit, the defective part of the ring from the rest. Loop failures are displayed on DOM and VCM. Each module has a total of three two-pole terminals to connect the loop wiring system and the speakers. Wires can be connected with a section of up to 2.5 mm² to the terminals. Furthermore, a LED of its operating condition is on each module. The Loop Isolator module is housed in a stable, compact IP 66 housing with more of wiring space and is can be use in projects with difficult environmental condition, e.g. industrial use.

Power amplifier	Max. LIM number	Max. loop length incl. spurs
2XD250	40	1000
2XD400	64	1000
4XD250B	25	500
4XD300	40	1000
4XD500	50	1000

Please consider that the 4XD125B is not compatible with the loop technology!



Features

- . Compliant with EN 60849 and EN 50849
- EN 54-16 certified
- · Class D two channel amplifier
- · Protected against overload and short- circuits
- · Protected against overheating
- Monitoring by VARIODYN D1 DOM
- 24 V DC emergency power supply input

General display element

- System voltage (green LED)
- CPU status (green LED)
- Combined fault (yellow LED)
- 24 V emergency power supply (yellow LED)

Display element per amplifier channel

- Operation (green LED)
- Amplifier channel status (green LED)
- Amplifier channel error (yellow LED)
- . Clip display (yellow LED)

Power amplifier 2XD250

Part of EN 54-16 approval

The power amplifier has two independent amplifier channels, each with 250 Watt and is compatible to VARIODYN D1 system. The power amplifiers are controlled and monitored by VARIODYN D1 Comprio DOM4-8 or DOM4-24.

Technical Data

230 V AC Rated voltage 50 ... 60 Hz (+10 % / -5 %) 2.8 A Rated frequency Rated current 2 x 250 W (sin, @ 40 Ω) 24 V DC Power output Emergency power supply

Technology Class D 50 ... 22000 Hz 0 dBu Transmission range Input level

Load impedance

> 20 kΩ (symmetrically) < 0.3 % @ 1 kHz > 80 % (at max. level) Harmonic distortion at nominal level -5 °C ... 55 °C -10 °C ... 55 °C 0 ... 93 % gray, similar to RAL 7016 Ambient temperature Storage temperature Air humidity

Color Weight

approx. 16.5 kg W: 482 mm H: 89 mm D: 402 mm (2 HU, 19") Dimensions

Declaration of Performance DoP-20997130701

Accessories

583491 Cable DOM-XV for amplifier audio input and remote control

583476.21 Cable XV-DOM for amplifier audio output (for 1 amplifier @ one DOM or

583477.21 Cable XV-DOM for amplifier audio output (for 2 amplifier @ one DOM or

Comprio)

583703 Mounting set 1

580232



Features

- Compliant with EN 60849 and EN 50849
- EN 54-16 certified
- · Class D two channel amplifier
- · Protected against overload and short- circuits
- · Protected against overheating
- Cooling by way of controlled ventilation
- Monitoring by VARIODYN D1 DOM
- 24 V DC emergency power supply input

General display element

- System voltage (green LED)
- CPU status (green LED)
- · Combined fault (yellow LED)
- 24 V emergency power supply (yellow LED)

Display element per amplifier channel

- Operation (green LED)
- Amplifier channel status (green LED)
- Amplifier channel error (yellow LED)
- . Clip display (yellow LED)

Power amplifier 2XD400

Part of EN 54-16 approval

The power amplifier has two independent amplifier channels, each with 400 Watt and is compatible to VARIODYN D1 system. The power amplifiers are controlled and monitored by VARIODYN D1 Comprio DOM4-8 or DOM4-24.

Technical Data

230 V AC 50 ... 60 Hz Rated voltage Rated frequency 4.5 A 2 x 400 W (sin, @ 25 Ω) 24 V DC Rated current Power output Emergency power supply Class D 50 ... 22000 Hz Technology
Transmission range 0 dBu > 20 k Ω (symmetrically) < 0.3 % @ 1 kHz > 80 % (at max. level) Input level Load impedance Harmonic distortion at nominal level Efficiency

-5 °C ... 55 °C -10 °C ... 55 °C < 93 % Ambient temperature Storage temperature Air humidity Weight

approx. 19 kg W: 482 mm H: 89 mm D: 402 mm (2 HU, 19") Dimensions Declaration of Performance DoP-20997130701

Accessories

Cable DOM-XV for amplifier audio input and remote control 583491

583476.21 Cable XV-DOM for amplifier audio output (for 1 amplifier @ one DOM or

Cable XV-DOM for amplifier audio output (for 2 amplifier @ one DOM or 583477.21

Comprio)

583703 Mounting set 1



Features

• EN 54-4 and EN 54-16 certified

VARIODYN D1

- Compliant with EN 60849 and EN 50849
- Class D technology, efficiency> = 80 %
- 4 independent amplifier channels
- One of four amplifier channels can be used as general back up channel
- · One height unit
- Ideal for use with the VARIODYN D1 Comprio
- · Self-monitoring and self-test by microcontroller
- · Protected against overload, short circuit and overheating
- Smooth and fast step-down in 1dB steps in the event of overdrive or over load
- 24 V DC PSU for back up mains power
- Integrated battery charger according to EN 54-4 for charging batteries up to a capacity of 65 Ah (2 x 12 V / 65 Ah) for emergency power supply of the amplifier and one Comprio or DOM
- Temperature controlled variable speed fans

Part of EN 54-16 approval

Four-channel amplifier 4XD125B

Four-channel power amplifier with built in battery charger for emergency power supply of VARIODYN D1 Comprio. 4XD125B has 4 independent amplifier channels each with 125 W in class D direct drive technology. Due to the fact that all amplifier channels are completely independent from each other, it is possible to use one channel for back up. This could be for the other 3 channels or alternatively for other amplifier channels of other amplifiers with the same or lower output power (only 4XDxxxB models). The amplifier may be used with the VARIODYN D1 Comprio, as well as a DOM. It is also possible to use the amplifier with a separate PSU, in this case the internal battery charger must be disabled.

Technical Data

Rated voltage 50 ... 60 Hz (+10 % / -5 %) 2.95 A 4 x125W 24 V DC Rated frequency Rated current Power output Emergency power supply Technology Transmission range Class D 20 ... 22000 Hz > 20 kΩ (balanced) > 42 dB < 0.3 % -5 °C ... 55 °C -10 °C ... 55 °C Load impedance Channel separation Harmonic distortion at nominal level Ambient temperature 0 ... 93 % gray Storage temperature Air humidity gray, similar to RAL 7016 Color Weight

approx. 9 kg W: 483 mm H: 44 mm D: 402 mm 1 HU, 19" Dimensions

Declaration of Performance DoP-00376130701



The amplifier 4XD125B is not suitable for use with VARIODYN D1 loop technology.

Accessories

Input cable DOM amplifier, 0.5 m, green (two units required) 583491

583477.21 Output cable 2 amplifier DOM

583414 Cable set 24 V DC VARIODYN D1 Comprio / 4XD

583413 Cable set for connecting the batteries to the 4XDxxxB amplifiers

580243



Features

- EN 54-4 and EN 54-16 certified
- Compliant with EN 60849 and EN 50849
- Class D technology, efficiency> = 80 %
- 4 independent amplifier channels
- One of four amplifier channels can be used as general back up channel
- Two Height Unit (2 HU)
- Ideal for use with the VARIODYN D1 Comprio
- · Self-monitoring and self-test by microcontroller
- · Protected against overload, short circuit and overheating
- Smooth and fast step-down in 1dB steps in the event of overdrive or over load
- 24 V DC PSU for back up mains power
- Integrated battery charger according to EN 54-4 for charging batteries up to a capacity of 65 Ah (2 x 12 V / 105 Ah) for emergency power supply of the amplifier and one Comprio or DOM
- · Temperature controlled variable speed fans

Four-channel amplifier 4XD250B

Part of the EN 54-16 approval

Four-channel amplifier with integrated battery recharging system for the emergency power supply to the VARIODYN D1 Comprio. The 4XD250B features 4 independent amplifier channels, each with 250 W, in class D direct drive technology. Due to the fact that all amplifier channels are completely independent from each other, it is possible to use one channel for back up. This could be for the other 3 channels or alternatively for other amplifier channels of other amplifiers with the same or lower output power (only 4XDxxxB and 4XDxxxW models). The amplifier can be used in combination with the VARIODYN D1 Comprio as well as with a DOM. It is also possible to use the amplifier also with a separate PSU, the internal PSU must be switched of then. In this case the internal battery charger must be disabled.

Technical Data

230 V AC 50 ... 60 Hz (+10 % / -5 %) Rated voltage Rated frequency 4 x 250W Power output Emergency power supply 24 V DC Class D 20 ... 22000 Hz > 75 dB Technology Transmission range Channel separation 0.3 % @ 1 kHz
 -5 ° C ... 55 ° C
 -10 ° C ... 55 ° C
 ... 93 %
 gray, smillar to RAL 7016 Harmonic distortion at nominal level Ambient temperature Storage temperature Air humidity Color approx. 12 kg W: 483 mm H: 90 mm D: 408 mm Weight Dimensions Declaration of Performance DoP-00376130701

Accessories

583491 Input cable DOM amplifier, 0.5 m, green (two times needed) 583477.21 Output cable 2 amplifier DOM Cable set 24 V DC VARIODYN D1 Comprio / 4XD 583414 583413 Cable set for connecting the batteries to the 4XDxxxB amplifiers

580248.11



Features

- Built- in electronic protective circuit against thermal overload, DC signals, sub frequent signals, short circuit, open outputs and HF interference
- Individual status LEDs indicate channel CLIP, PROTECT, SIGNAL, POWER, LINE and 24 V DC power Back switch contact for sequential remote power
- 2 back fault message contacts
- Back fault message contact for missing 24 V emergency power supply
- 24 V emergency power supply input
- Suitable for use with loop technology

Four-channel amplifier 4XD300

Part of the EN 54-16 approval

Power amplifier for the voice alarm system VARIODYN D1 in class D technologies with four independent power channels and galvanic isolated 100 V direct outputs, symmetric inputs, inrush current limitation and soft start. In comparison to our 4XDxxxB series amplifiers, one amplifier can back up another amplifier.

Four built-in fans with smooth temperature controlled speed control.

Technical Data

 Rated voltage
 230 V AC

 Rated frequency
 50 ... 60 Hz (+10 % / -5 %)

 Power output
 4 x 300 W

 Emergency power supply
 24 V DC

 Technology
 Class D

 Channel separation
 > 92 dB

 Harmonic distortion at nominal level
 < 0.02 %</td>

 Ambient temperature
 -5 °C ... 55 °C

 Air humidity
 40 ... 93 %

Air humidity 40 ... 93 %
Color gray, similar to RAL 7016
Weight approx. 13.8 kg

 Weight
 approx. 13.8 kg

 Dimensions
 W: 484 mm H: 88 mm D: 400 mm (2HU 19")

Accessories

583491 Input cable DOM-amplifier, 0.5 m green (two units required)

583477.21 Output cable 2 amplifier -DOM

580249.11



Features

- Built- in electronic protective circuit against thermal overload, DC signals, sub frequent signals, short circuit, open outputs and HF interference
- Individual status LEDs indicate channel CLIP, PROTECT, SIGNAL, POWER, LINE and 24 V DC power Back switch contact for sequential remote power
- 2 back fault message contacts
- Back fault message contact for missing 24 V emergency power supply
- 24 V emergency power supply input
- Suitable for use with loop technology

Four-channel amplifier 4XD500 Part of the EN 54-16 approval

Power amplifier for the voice alarm system VARIODYN D1 in class D technologies with four independent power channels and galvanic isolated 100 V direct outputs, symmetric inputs, inrush current limitation and soft start. In comparison to our 4XDxxxB series amplifiers, one amplifier can

Four built-in fans with smooth temperature controlled speed control.

Technical Data

back up another amplifier.

Rated voltage 230 V AC
Rated frequency 50 ... 60 Hz (+10 % / -5 %)
Power output 4 x 500 W
Emergency power supply 24 V DC
Technology Class D
Channel separation > 92 dB
Harmonic distortion at nominal level
Ambient temperature -5 °C ... 55 °C

Ambient temperature -5 °C ... 55 °C
Color gray, similar to RAL 7016
Weight approx. 14 kg

Weight approx. 14 kg
Dimensions W: 484 mm H: 88 mm D: 400 mm (2 HU 19")

Accessories

583491 Input cable DOM amplifier, 0.5 m, green (two units required)

583477.21 Output cable 2 amplifier DOM

VARIODYN D1



Features

580261

- Power amplifier 4-channel, 100 V outputs
- Efficiency higher than 80 %
- · Control and monitoring by DOM
- Integrated electronic protection against thermal overload and short-circuit on the output

Four-channel amplifier 4XV300

Power amplifier for the voice alarm system VARIODYN D1 in class D technology with four independent power channels and galvanic isolated 100 V direct outputs, symmetric inputs, inrush current limitation and soft start.

Four built-in fans with smooth temperature controlled speed control.

Technical Data

Rated voltage Rated frequency Power output 230 V AC 50 ... 60 Hz (+10 % / -5 %) 4x 300 W 4X 300 W Class D 20 ... 20000 Hz > 20 kΩ (symmetrically) < 0.03 % @ 1 kHz -5 °C ... 55 °C -10 °C ... 55 °C 0 ... 93 % Technology Transmission range Load impedance
Harmonic distortion at nominal level
Ambient temperature Storage temperature
Air humidity
Color
Weight
Dimensions

gray, similar to RAL 7016 approx. 12 kg W: 484 mm H: 88 mm D: 400 mm (2 HU 19")

Accessories

583444 Backup cable RC 44

583491 Input cable DOM amplifier (2 x required) 583477.21 Output cable 4XV amplifier DOM 583477.21

580262



Four-channel amplifier 4XV500

As 580261, but with 500 Watt power.

Redundant Call Station

583520



Features

- High failure safety due to redundant transmission route
- · Cost-effective CAT5 cabling
- · Electret gooseneck microphone with cardioid pattern
- Exchangeable gooseneck microphone with protection by using a specific tool to lock/unlock
- Permanent monitoring of the microphone and cable
- Mechanical protection against cable disconnection
- Build-in loudspeaker for monitoring and for intercom operation between other paging stations
- Independent additional audio input/output e.g. for audio player
- 12 freely configurable keys with independent programmable LEDs

Digital Call Station DCS plus

Part of the EN 54-16 approval

The digital call station DCS plus allow the selection of loudspeaker circuits, the transmission of voice announcements as well as various gongs and alarms. The digital call station is connectable via a standard CAT5 cable to the VARIODYN D1 control devices DOM and Comprio. All control signals, up to four simultaneous audio signals and the power supply are transmitted. This connection can be done by single or redundant cabling up to 300 m away. It can be increased to 20 Kilometers by using fiber-optic cabling.

The digital call station DCS plus can be expanded with up to six digital keyboard modules DKM plus, whereby the total number of available keys and LEDs increases to 120 per communication station.

The function of the microphone and the cable connection is permanently monitored. The DCS plus provides an additional external audio input and output, which can be used to connect audio devices such as CD players. A 3 m long CAT5 cable to connect the digital call station to a wall jack is included.

Technical Data

Nominal level
Transmission range
Nominal level
Microphone
Swan-neck
Loudspeaker
Sample rate
AD/DA converter
Current consumption
Ambient temperature
Air humidity
Color
Weight

0 dBu
60 ... 22000 Hz
0 dBu
Electret, uni-directional
400 mm
2W
48 kHz
24 Bit
< 70 mA
-5 °C ... 55 °C
15 ... 95 %
Black, similar to RAL 9005
approx. 1.42 kg
W: 200 mm H: 49.4 mm D: 200 mm



Dimensions

The Digital Call Station DCS plus may be embedded in the surface of a table.



A 3 m long CAT5 cable to connect the digital call station to a wall jack is included in delivery.

Accessories

DOM 1

583526 Digital Key Module DKM plus

Redundant Connection to Two DOMs'



Single Connection

583526



Digital Key Module DKM plus Part of the EN 54-16 approval

The Digital Key Module DKM plus offer 18 freely configurable keys and 18 LEDs. Up to six Digital Key Module DKM plus can be connected to a Digital Call Station DCS plus. This allows communication stations with up to 120 keys and 120 LEDs.

Technical Data

Ambient temperature Air humidity Color Weight Dimensions -5 °C ... 55 °C 15 ... 95 % Black, similar to RAL 9005 approx. 1.22 kg W: 200 mm H: 49.4 mm D: 200 mm



The Digital Key Module DKM plus may be embedded in the surface of a table.

Features

- Daisy chain cabling from DCS plus to one or more DKM plus
- Mechanical connection to DCS plus and further DKM plus

583501.RE



Features

- High failure safety due to redundant transmission route
- Cost-effective CAT5 cabling
- Elektret gooseneck microphone with cardioid pattern
- Permanent monitoring of the microphone and cable
- · Loudspeaker for monitoring and for intercom operation between other paging stations (DCS series)
- 24-bit AD/DA converter
- · Independent additional audio input/output e.g. for audioplayer
- 12 freely configurable keys with independent programmable LED
- A separate LED, programmable in yellow or red
- · Can be used redundantly as well as non-redundantly

Digital Call Station DCS15 redundant

Part of the EN 54-16 approval

In many installation codes it is necessary to have redundancy in critical signal routes like speaker cables (Loop or AB cabling), between fire panel and the PAVA system. In some installation codes this includes also the connection to the fire men paging microphone. If the connection is lost, there is no way for any live announcement to people which are potentially or actually in high danger. Our paging station supports redundant cable connections to two separate Comprio with Ethernet (not standalone version of Comprio) or DOM. This means it is possible to connect two (CAT5) cables to one paging station providing redundant operation. For redundant operation, two cables (CAT5) connected to one paging microphone are needed. The digital paging microphone DCS15 RE serves for the selection of loudspeaker circuits and for setting off speech announcements as well as various gong or alarm sounds. It features 12 freely configurable keys, 13 LED's and a gooseneck microphone. The paging microphone is connected with our DAL (Digital Audio Link) bus to a Comprio or DOM by a standard CAT5 cable. All audio signals and all control signals are transmitted digitally. The function of the microphone of the digital paging microphone is permanently acoustically monitored. The DCS15 RE also provides an external audio input and output which can be used for connecting audio devices such as CD players. Up to four DAL bus links can be connected to a DOM. Every DCS in the system can simultaneously generate and receive different voice transmissions and control signals. A digital paging microphone can be offset up to 300 m by means of a CAT5 cable. Extension to a greater distance is possible with fiber optic (FO) cables see respective FO converters which are needed additionally. A redundant connection with FO cables can be be achieved. If more keys and/or LEDs are needed, it is possible to add up to six digital key modules (DKM18), which allows the increase of the total number of available keys and LEDs to 120 per call station.

Technical Data

Audio output: Nominal level

0 dBu 20 ... 22000 Hz Transmission range **Audioinput:** 0 dBu

Nominal level Common technical data:

Elektret, cardoid characteristic Microphone

Swan-neck 250 mm 1 W Loudspeaker Sample rate 48 kHz AD/DA converter 24 Bit Current consumption < 70 mA -5 °C ... 55 °C 15 ... 90 % Ambient temperature

Air humidity black, similar to RAL 9005 (side frames) Color gray, similar to RAL 7037 (middle body) Weight

approx. 1.6 kg W: 123 mm H: 71 mm D: 180 mm Dimensions Declaration of Performance DoP-20997130701

The digital call station may be embedded in the surface of a table, for which a table mounting kit is required. In order to protect from unintentional key press, a transparent key cap is available. Pressing of keys is only possible with open caps. Each cap will protect three horizontal keys.

A 3 m long CAT5 cable for connecting the digital communication unit to a wall jack, is included in delivery.

Accessories

583506 Digital push-button module DKM 18 for redundant call stations 583311 Keyboard protection for call station DCS VARIODYN D1 Installation kit for redundant DCS 583507

583318 Substitute key caps (PU 12 pieces)

Redundant Connection to Two DOMs





Single Connection

Digital Call Station

583502.RE



Features

- · High failure safety due to redundant transmission route
- · A light emitting diode, programmable in yellow or red
- Can be used redundantly as well as non-redundantly

Digital Call Station DCS2 redundant

Part of the EN 54-16 approval

As Part No. 583501.RE, however, with only one free configurable key, two LEDs, one microphone and one speaker. An additional audio input/output is not available with this device.

Technical Data

Ambient temperature Air humidity Color Weight

Dimensions Declaration of Performance -5 °C ... 55 °C 15 ... 90 % gray, similar to RAL 7037

approx. 1.6 kg W: 123 mm H: 71 mm D: 180 mm

DoP-20997130701



A 3 m long CAT5 cable for connecting the digital communication unit to a wall jack, is included in delivery.

Accessories

583507 Installation kit for redundant DCS

583506

Digital Key Module DKM18 for redundant call stations

Part of the EN 54-16 approval

Digital key module DKM18 with 18 freely configurable keys and 18 LEDs. Up to 6 of these DKM18 key modules can be connected to a redundant DCS15 or DCS2. This allows for redundant call stations with up to 120 keys and 120 LEDs. Only suitable for call stations with the .RE suffix. Please note this unit is not suitable for use with the older 58330X.21 call stations. If you need to replace or add a DKM to a 58330x.21 station please contact sales support.

Technical Data

Ambient temperature Air humidity Color Weight Dimensions

Declaration of Performance

-5 °C ... 55 °C 15 ... 90 %

gray, similar to RAL 7037 approx. 1.6 kg W: 123 mm H: 71 mm D: 180 mm DoP-20997130701

Accessories

583507 Installation kit for redundant DCS

583529

Keyboard cover for DCS plus und DKM plus

Transparent key cap to protect from accidental key presses. So, pressing the keys is only possible with an open cap. With one of these caps, three horizontally arranged keys of a digital call station DCS plus or a digital key module DKM plus can be protected.



This product will be available with Q3/2018.

Redundant fire brigade stations

583503.RE



Features

- High failure safety due to redundant transmission route
- · Hand-held microphone with built-in loudspeaker and acoustic microphone monitoring
- · Permanent monitoring of the line to the next interface module
- 24-bit AD/DA converter
- 12 freely configurable keys
- Additional LED programmable in yellow or red
- · Can be used redundantly as well as non- redundantly

Digital firefighter microphone DCSF12 redundant

Part of the EN 54-16 approval

In many installation codes it is necessary to have redundancy in critical signal routes like speaker cables (Loop or AB cabling), between fire panel and the PAVA system. In some installation codes this includes also the connection to the fire men paging microphone. For very good reason, because if the connection to the call station is lost, there is no way for any live announcement to people which are potential or actually in high danger.

Our paging station also supports redundant cable connection to two separate Comprio (not standalone Version of Comprio) or DOM's which means it's possible to connect two cables (CAT5) to one paging station. The digital paging microphone DCSF12 serves for the selection of loudspeaker circuits and for setting off speech announcements as well as various gong or alarm sounds. It features 12 freely configurable keys, 13 LED and a handheld microphone. The paging microphone is connected with our DAL (Digital Audio Link) bus to a Comprio or DOM by means of a standard CAT5 cable. All audio signals and all control signals are transmitted digitally. The function of the digital paging microphone is permanently acoustically monitored.

Up to four DAL bus links can be connected to a DOM. Every digital call station in the system can simultaneously generate and receive different voice transmissions and control signals. A digital paging microphone can be offset up to 300 m by means of a CAT5 cable. Extension to a greater distance is possible with fiber optic (FO) cables - see respective FO converters which are needed additionally. Also a connection with FO cables can be done redundant. If more keys and/or LEDs are needed, it is possible to add up to six digital key modules (DKM18), which allows the increase of the total number of available keys and LEDs to 120 per call station.

Technical Data

Microphone Loudspeaker Elektret, cardoid characteristic 1 W Sample rate AD/DA converter 48 kHz Current consumption < 150 mA -5 °C ... 55 °C 15 ... 90 % Ambient temperature Air humidity gray, similar to RAL 7037 Color approx. 1.6 kg W: 134 mm H: 40 mm D: 196 mm Weight Dimensions Declaration of Performance DoP-20997130701

In order to protect from unintentional key press, a transparent key cap is available. Pressing of keys is only possible with open caps. Each cap will protect three horizontal keys.

A 3 m long CAT5 cable for connecting the digital communication unit to a wall jack, is included in delivery.

Accessories

Digital push-button module DKM 18 for redundant call stations
Keyboard protection for call station DCS VARIODYN D1
FO conversion for OIM control panel VARIODYN D1
FO conversion for digital call stations DCS VARIODYN D1
PSU for FO converter DCS O VARIODYN D1
Wall junction box for call station DCS VARIODYN D1
Substitute key caps (PU 12 pieces)
Blind cover for the installation of a DCSF12 or a DCSF1 in the upright cabinet
Enclosure for one FB call station DCSF
Enclosure for two FB call stations DCSF

Single Connection Redundant Connection to Two DOMs* DOM 1 DCSF12 RE DOM 2 DOM DCSF12 RE

Digital Call Station

583504.RE



Features

- High failure safety due to redundant transmission
- · A light emitting diode, programmable in yellow or red
- · Can be used redundantly as well as non-redundantly
- Hand-held microphone with built-in loud speaker and acoustic microphone monitoring
- · Permanent monitoring of the line to the next interface module
- 24-bit AD/DA converter

Digital firefighter microphone DCSF1 redundant

Part of the EN 54-16 approval

Same as Part No. 583503.RE but with one freely configurable key, two LEDs and a manual microphone with a built-in loudspeaker.

-5 °C ... 55 °C 15 ... 90 %

Technical Data

Ambient temperature Air humidity Color Weight

approx. 1.6 kg W: 134 mm H: 196 mm D: 40 mm Dimensions Declaration of Performance

DoP-20997130701



A 3 m long CAT5 cable for connecting the digital communication unit to a wall jack, is included in delivery.

gray, similar to RAL 7037

Accessories

583709 Dummy plate

584961 Enclosure for one FB call station DCSF 584962 Enclosure for two FB call station DCSF

Redundant Connection to Two DOMs*

Single Connection



583505.RE

Features

- Five freely-programmable buttons for alarms
- One freely configurable button for the all-clear signal
- · One button for resetting/acoustics
- Three integrated LED (Operation, Fault, Occupied)
- Hand-held microphone with cardioid characteristics and PTT talk button
- Optional fiber optic connection for distances of up to 2000 m
- EN 54-16 certified

Fire Brigade Call Station DCSF7

Part of EN 54-16 approval

The Digital Fire Brigade Call Station DCSF7 serves to dial and start pre-configured alarm text messages and to broadcast voice announcements by the fire brigade.

This call station is designed for the use in Austria. The buttons are labeled in German language, but can easily be replaced in local language

The Digital Fire Brigade Call Station DCSF7 is used along with ENS VARIODYN D1 and contains a hand-held microphone with talk button, operation/display elements and an inbuilt loudspeaker for acoustic microphone monitoring and the acoustic error message to be broadcast.

All other features, including the redundant cabling are as per the DCS and DSCF call stations.

24 V DC

Technical Data

Operating voltage Microphone

Manual microphone, cardoid characteristic,

Push-To-Talk (PTT) button Loudspeaker 48 kHz

Sample rate AD/DA converter 24 Bit < 150 mA -5 °C ... 55 °C 15 ... 90 % Current consumption Ambient temperature Air humidity

red, similar to RAL 3000 (housing) Color white, similar to RAL 9002 (key pad)

approx. 2 kg W: 200 mm H: 300 mm D: 55 mm DoP-20997130701 Dimensions

Declaration of Performance

Accessories

583316.21 LWL-Converter-Central

583317.21 LWL-Converter-communication unit Replacement-Key caps (VPE 12 pieces) 583318

Redundant Connection to Two DOMs*

Single Connection



Accessories for paging microphones

584961



Features

- Powder coated in red, similar RAL 3000
- Door with a viewing window 180 x 120 mm with acrylic glass cover
- Internal mounting plate for installation of the DCS
- 3 cable entries on rear wall of housing
- 2 cable entries on the upper and lower housing and -bottom side respectively
- . A cable entry on the right and left of the housing
- · A mounting bracket for fiber optic converter Part No. 583317.21 in the housing

Enclosure for a firefighter paging microphone DCSF

Wall enclosure manufactured out of sheet steel for the inclusion a firefighter paging microphone DCSF12 (Part No. 583503.RE) or DCSF (Part No. 583504.RE) in the original enclosure. Additionally you should to order an installation kit (Part No. 583507 for each DCS/DKM).

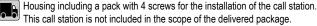
Profile half-cylinder with standard closure

Technical Data

Type of protection Color Weight Dimensions

IP 30 red, similar to RAL 3000

approx. 4.8 kg W: 350 mm H: 265 mm D: 100 mm



584963

Accessories

584962



Features

- Powder coated in red, similar RAL 3000
- Door with 2 viewing windows 180 x 120 mm with acrylic glass cover
- Prepared to include fire closure
- Internal mounting plate for installation of the DCS/
- 6 Cable entries on rear wall of housing
- 2 Cable entries on the upper and lower housing and -bottom side respectively
- 2 Cable entries right and left of housing respectively
- 2 Mounting brackets for LWL-Converter type. Part No. 583317.21 in housing

Enclosure for one firefighter paging microphone and one DKM

Wall enclosures made of sheet steel for holding one firefighter paging microphone DCSF12 (Part No. 583503.RE) or DCSF (Part No. 583504.RE) and one DKM18 (Part No. 583306.21) in the original enclosure. Additionally you should order an installation kit (Part No. 583507) for each DCS/ DKM.

Technical Data

Type of protection Color IP 30 red, similar to RAL 3000 approx. 8.4 kg W: 350 mm H: 500 mm D: 100 mm Weight Dimensions



Housing including accessory kit with 8 screws for assembly of the callstations. This call station is not included in the scope of the delivered package.

Accessories

584963 Profile half-cylinder with standard closure

584963



Profile half-cylinder with standard closure

Profile half-cylinder with standard locking for mounting in fire brigade call station housing Part No. 584961 or 584962.



Fastening screw and 2 keys are included in the delivery.

Accessories for Call Stations

583316.21

LWL converter multi mode



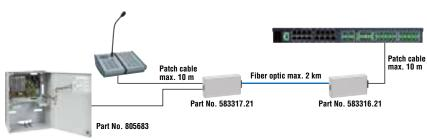
Part of EN 54-16 approval

Module required for connection of digital communication units DCS or universal interface module UIM to VARIODYN D1 via multimode optical fiber. If the system is in use for VA purposes, it is necessary to provide power either from 24 V DC source or from a battery (Part No. 805683).

Technical Data	
Wavelength	1308 nm
Range	< 2 km
FO-Connector	Duplex SC
Dimensions	W: 115 mm H: 55 mm D: 25 mm

Accessories

583315.02 Power supply for LWL converter 805683 External power supply DCU 2403



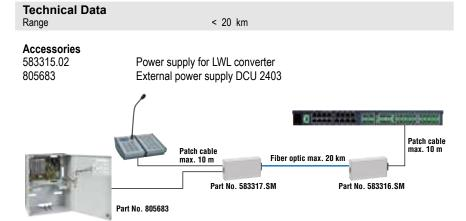
583316.SM

LWL converter single mode



Part of EN 54-16 approval

Module required for connection of digital communication units DCS or universal interface module UIM to VARIODYN D1 via multimode optical fiber. If the system is in use for VA purposes, it is necessary to provide power either from 24 V DC source or from a battery (Part No. 805683).



LWL converter for DCS multi mode




Part of EN 54-16 approval

Module required for connection of digital communication units DCS or universal interface module UIM to VARIODYN D1 via multimode optical fiber. If the system is in use for VA purposes, it is necessary to provide power either from 24V DC source or from a battery (Part No. 805683).

Technical Data Operating voltage 24 V DC Current consumption @ 24 V DC approx. 500 mA Wavelength 1308 nm Range < 2 km FO-Connector Duplex SC

Dimensions W: 115 mm H: 55 mm D: 25 mm



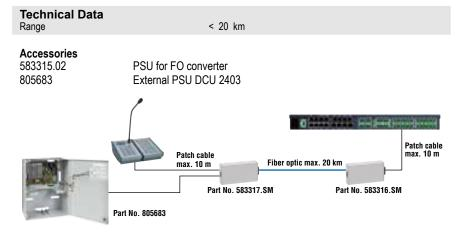
583317.SM

LWL converter for DCS single mode



Part of the EN 54-16 certification

Module required for connection of digital communication units DCS or universal interface module UIM to VARIODYN D1 via multimode optical fiber. If the system is in use for VA purposes, it is necessary to provide power either from 24V DC source or from a battery (Part No. 805683).



583315.02

Power supply for LWL converter



Power supply for fiber optic converter Part No. 583317.21. For non-security applications.

29

7

Digital Call Station

583307

Wall-surface mount terminal box for DCS



Wall jack to connection of a communication unit of the series DCS or DCSF.

583300.HO

Adhesive label for DCS "Esser by Honeywell"



Label for the stations of the DCS series and DCSF with the inscription "ESSER by Honeywell." 10 pieces

583311

Keyboard cover for DCS VARIODYN D1 call station



Transparent key cap to protect from accidental key presses. So, pressing the keys is only made possible with an open cap. With one of these caps, three horizontally arranged keys of a digital call station or a digital key module can be protected.

583507

Installation kit for redundant DCS



Installation kit for DCS15RE, DCS2RE, or DKM18. This installation kit is needed to install a paging microphone in a table surface or the 19" panel (Part No. 583709).

Technical Data Dimensions

W: 134 mm H: 40 mm D: 196 mm

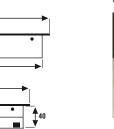


Can be used for RE versions!

Accessories

583709

Blind cover 4 HU



583318

Key cap



Replacement key caps for telephone stations of the DCS, DCFS and DKM series.



12 pieces

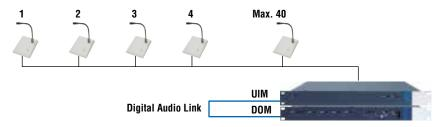
Call stations for non-safety related applications

1

The DIGISystem M is a universal call station system for loudspeakers. Up to 40 call stations can be connected parallel, though only one NF-input and up to 5 digital inputs are used on a UIM. Processor-controlled different functions for the keys are possible. No speacial receiver is required in the VARIODYN system, only one UIM. The NF-output should be connected on a UIM-line input and the switching outputs to UIM-contact inputs. The control line 9 (PPT contact) is equipped to trigger this function with a minimum lag of time to prevent mechanical noise while pressing the keys.

The telephone stations are suitable for the use in departmental stores, courts, furniture stores, home improvement store etc.

The call stations are NOT for safety-related announcements, for e.g. for alerts and evacuation messages.



586102

Desktop microphone with pre chime DIGIM1

Desktop call station built-in pre chime DIGI M1. 1 writable button with LED indicator for keyboard control and busy /operating-/chime display. Processor control with programming via diodes. Integrated limiter and special circuit to eliminate thumps. Built-in + 6 dB NF-amplifier with volume control. Concise short chime with controls for volume and pitch. Parallel connection of up to 40 call stations on line JY(ST)Y6 (4) x 2 x 0.8 (0.6). 3 m connecting cable with D-Sub-plug 9-pin. Cardioid swan-neck in electret condenser technology.

Technical Data

Dimensions

Operating voltage Current consumption @ 24 V DC Housing

24 V DC

approx. 24 mA ABS light gray L: 250 mm W: 125 mm H: 30 mm D: 150 mm

586103



Desktop call station with pre chime DIGIM4

Desktop call station with chime-system DIGI M4 placed in housing. 4 writable buttons with LED indicator for keyboard control and busy /operating-/chime display. Processor control with programming via diodes. Integrated limiter and special circuit to eliminate thumps. Built-in +6 dB NF-amplifier with volume control. Concise short chime with controls for volume and pitch. Parallel connection of up to 40 call stations on line JY(ST)Y6(4)x2x0.8(0.6). 3 m connecting cable with D-Sub-plug 9-pin. Cardioid swan-neck in electret condenser technology.

Technical Data

24 V DC approx. 30 mA ABS light gray L: 250 mm W: 125 mm H: 30 mm D: 150 mm Operating voltage Current consumption @ 24 V DC Housing Dimensions

586104



UP-box for DIGISystem desktop paging microphon DIGIST09

Flush mount box for DIGISystem desktop call stations with a lockable 9-pin Sub-D socket connector including an EMI/RFI filter. Quick coupling with spring clips. The outlet may be configured either vertically or at a 30° tilt. Pure white and complete with GIRA system 55-fitting uniframe. Intended for use with surface mount housing (Part No. 581329).

NEW



Features

- Zero-bezel model provides a seamless, edge-to-edge design for a sleek appearance that is easy to clean and provides maximum display space
- Pure glass touchscreen for optimal picture quality is factory sealed to resist spills, dust and grease
- Durable to withstand the rigors of use in a public environment
- Dynamic gooseneck microphone with on/off switch
- Sennheiser CL2- line cable between Call Station and Microphone

PC Touch Screen Call Station

An elegant touch screen solution, designed for use in front of house environments or complex buildings. Combined with the PAMMI plus software the user has an intuitive tool for creating announcements with graphical display of the site and zones. The sleek yet durable call station delivers a 15-inch touchscreen, Intel Celeron dual-core processor, 2 GB RAM and 320 GB storage.

Designed to fit on top of an office desk, reception desk, information desk or gate desk.

With no moving parts to wear out, touch response is fast, accurate, and drift free using a finger or soft stylus. Pure glass construction allows high light transmission, ensuring good visibility in bright light environments, without compromising durability or functionality.

The first class gooseneck microphone with cardioid characteristics is perfect for noisy environments. With the high grade cable it is possible to place the microphone remotely from the call station hardware, allowing for the user to create a comfortable working environment.

Technical Data

Ambient temperature 0 °C ... 35 °C
Air humidity 20 ... 80 %
Weight approx. 7.3 kg



Intel Celeron Processor, Intel HD Graphics, 2 GB RAM, Windows POS Ready OS, 1 x line out, 2 x line in, 1 x Gigabit LAN

583565

NEW



Dynamic Microphone with Gooseneck

Suitable for control desks, table- or wallmounting. Microphone capsule protected against structure-born sound.

Technical Data

Ambient temperature Air humidity Housing Weight Dimensions -30 °C ... 60 °C < 93 % Metal / Plastic approx. 400 g

approx. 400 g W: 150 mm H: 300 mm D: 150 mm

583371.21



Features

- Approved as per EN 54-16
- . Three 18 A overload switch with control contacts and indicator light
- For maintenance purposes IEC and Ethernet port for connecting a service PC
- The three terminals for auxiliary change-over per overload switch
- Up to four devices can be connected per overload switch
- · Plastic cover of the keys

Mains Switching Unit MSU

Part of EN 54-16 approval

The power panel MSU is used to secure the power supply of all VARIODYN D1 components that are installed in a cabinet. In addition, it offers a connector for connecting a service PC for local / network-wide maintenance purposes.

Each of up to three phases that will be charged max. 18 A. The overload switch automatically releases the current, but can also be used for manual switching of the power supply.

The operating state is indicated by green indicator lights. The switch position can be evaluated via auxiliary contacts. A front-mounted 230 V mains connector and an RJ45 jack are provided for connecting a service PC.

18 A 10.000 cycles

1-pole

Technical Data Thermal Protection:

Rated current Operating life Shutdown **Auxiliary Contacts:** Type

Changeover contact 250 V, max. 4 A 24 V, max 4 A Contact load AC Contact load DC

Common technical data:

-5 °C ... 55 °C 15 ... 90 % Ambient temperature Air humidity Weight Dimensions


approx. 4.2 kg W: 483 mm H: 44 mm D: 345 mm (1 HU, 19")

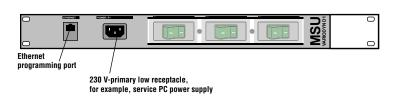
Declaration of Performance DoP-20997130701

This unit does not protect against neutral conductor interruption. If this is not done on customer side, you need to include accessory Part No. 584970 and 584971. An electrical professional is needed to connect this item to mains power.

Accessories

583703 Mounting set 1





MSU rear view and front view

System Communication Unit

583381.31



Features

- EN 54-16 certified
- Digital audio memory for VARIODYN D1
- · Networkable via Ethernet
- · Can be used for the logging and recording of announcements
- · Automatic buffer and repetition of interrupted announcements
- 24 V DC emergency power supply

System Communication Unit SCU

Part of EN 54-16 approval

The System Communications Unit serves as a digital audio memory for the VARIODYN D1 system. It is possible to record and playback multiple audio data streams simultaneously.

The connection to the other VARIODYN D1 modules is made via the Ethernet, and is permanently monitored.

The audio storage for critical evacuation alerts and notifications is done in accordance with IEC EN 60849 in a non-volatile flash memory. Depending on the format, storage capacity is approx. two hours.

Additional prerecorded audio messages such as announcements, signals, or commercial texts are stored on a hard disk. Depending on the format, storage capacity here is approx. 1000 hours.

The SCU can also be used for the logging and recording of announcements. These are also stored in the memory, and logged with date, time, and activation details. The automatic buffer makes it possible to transmit announcements that cannot be played to all targets as soon as these targets become available.

Connections

- Ethernet connection 100 Mbit/s
- Network connection
- 24 V DC emergency input

Displays

- POWER-LED, HARDDISK-LED
- ERROR-LED, STAND-ALONE-LED

Not for safety-related voice messages, these must be stored in the DOM.

Technical Data

Emergency power supply: Rated voltage

24 V DC 24 W Power consumption Common technical data:

Rated voltage 90 ... 265 V AC 47 ... 63 Hz approx. 2 h Rated frequency Flash memory Hard drive capacity approx. 1000 h -5 °C ... 45 °C 15 ... 90 % Ambient temperature Air humidity

Color Weight gray, similar to RAL 7016

approx. 3 kg W: 483 mm H: 44 mm D: 360 mm (1 HU, 19") Dimensions Declaration of Performance DoP-20997130701

Accessories

Patch cable CAT5, 1 m yellow (ETH) 583486 583487 Patch cable CAT5, 2 m yellow (ETH) 583488 Patch cable CAT5, 3 m yellow (ETH)

583703 Mounting set 1

583331.21



Features

- EN 54-16 certified
- · Two analog audio inputs/outputs
- 48 contacts freely programmable as inputs and
- . Digital Audio link (DAL) to DOM

Universal Interface Module UIM

Part of EN 54-16 approval

The universal interface module serves as the interface module of the VARIODYN D1 public address system for connecting two analog audio inputs, two analog audio outputs, as well as 48 control contacts. For eight control contacts, short-circuit and interruption monitoring can be activated.

The UIM is connected to the VARIODYN D1 module DOM via the DAL bus.

It digitizes two analog audio inputs, i.e. from a CD player or a hazard detection system, and transmits the digitized audio data to the VARIODYN D1 module DOM via the DAL bus. In order to transmit all played messages to an external device, for instance, two outputs are available as analog audio sources. The 48 contacts can serve as contact inputs or as contact inputs. This allows for an external control of the VARIODYN D1 system, and information about the status of the system is made available.

< 150 mA

Technical Data

Audio output:

Nominal level 0 dBu Transmission range Harmonic distortion at nominal level

20....22000 Hz <0.05~% $200~\Omega$ / $200~\Omega$ (XLR / Cinch, potential free) Output impedance

Audioinput: 0~ dBu $20~\dots~22000~$ Hz <0.05~% 100 k Ω / 1 k Ω (XLR / Cinch, potentialfrei) Nominal level Transmission range

Harmonic distortion at nominal level

Load impedance
Common technical data: Current consumption @ 24 V DC

Inputs
Outputs
Ambient temperature
Air humidity max. 36 V DC 36 V DC/50 mA -5 °C ... 55 °C 15 ... 90 % Weight

approx. 3.6 kg W: 483 mm H: 44 mm D: 345 mm (1 HE, 19") Dimensions Declaration of Performance DoP-20997130701

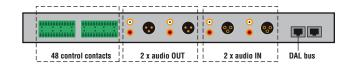
Accessories

583401.21 Signal cable12 for UIM 583481

Patch cable CAT5, 1 m blue (DAL) 583482 Patch cable CAT5, 2 m blue (DAL) 583483 Patch cable CAT5, 3 m blue (DAL)

583703 Mounting set 1

583332 Overvoltage protection module for UIM-contacts





UIM rear view and front view

Part of EN 54-16 approval

583332



Overvoltage protection for UIM contacts

The UIM has 48 contact inputs or outputs. These inputs and outputs are divided into 4 blocks, each with 12 pieces.

In EN 54-16 compliant systems, to connect cables, which head to the external contacts and are longer than 3 m, the crowbar circuit protection module should be used. With Crowbar circuit module, in each case, 12 inputs and outputs (1 Block) are fused. It is then used instead of the signal cable 12 (Part No. 583401.21) A connection cable is included in shipping.

Technical Data

DoP-20997130701 Declaration of Performance

View Control Module VCM



Part of EN 54-16 approval

The VCM was added to the VARIODYN D1 system in accordance with the requirements for EN 54-16 approval. It enables the standardized display of collective messages and has a 5-button operator control panel. At least one VCM is required for EN 54-16 systems. If several upright cabinets are set up directly side-by-side in a room and form a single system, one VCM per room is sufficient. Remotely positioned cabinets require a separate VCM each. The VCM is connected directly to a UIM and 24 V DC. The max. 3 DOMs in the cabinet in which the VCM is located are also connected to three separate VCM inputs. All other DOMs are linked via Ethernet. The VCM can be programmed easily and conveniently using a macro in the "Designer" programming software.

Technical Data

Current consumption @ 24 V DC Declaration of Performance

approx. 10 mA DoP-20997130701

Additional Components / Audio Devices

583341.21



Features

- EN 54-16 certified
- Contacts as inputs or outputs freely programmable /4 of which can be monitored
- CAT5 cabling to DOM
- Mounting by mounting to the DIN-track possible
- · Connection of different trades possible via CIM

Contact Interface Module CIM

Part of EN 54-16 approval

The CIM is used as an interface of VARIODYN D1 system for the connection of 8 control contacts. The 8 control contacts can be configured as either an input or an output. Four of the eight contacts can be programmed in the input function with monitoring of connection line. A 3 m long Cat 5 cable is included to connect from CIM to the TWI input of DOM.

Technical Data

Inputs Outputs Ambient temperature Air humidity Weight Dimensions Declaration of Performance max. 36 V 36 V DC / 50 mA -5 °C ... 55 °C 15 ... 90 % (non condensing) approx. 310 g W: 105 mm H: 40 mm D: 105 mm DoP-20997130701



Control contacts are listed as open-collector.

X-MAP04



Features

- Two independent audio outputs for DVD / USB / SD and FM / AM Tuner
- Two independent volumes can be set
- · A combined audio output

DVD/CD/MP3/FM/AM audio player

The X-MAP04 audio device features an integrated DVD/CD player, an MP3 player and an FM/AM tuner, as well as an USB/SD interface. The device supports two modes of operation. Mode of operation 1: DVD/USB/SD and FM/AM tuner can be operated simultaneously via two separate ports. Mode of operation 2: DVD/USB/SD and FM/AM tuner can be switched. The selected signal is transmitted via a joint port. DVD videos and JPEG are supported. The connection to the VARI-ODYN D1 system is done via a cinch audio link. Suitable for 24-hour operation.

Technical Data

DVD\CD\Audio:

2 V DC ± 0,2 V Output voltage Harmonic distortion at nominal level < 0.05 % Signal-to-noise ratio Channel separation > 80 dB > 75 dB Tuner:

Frequency band AM

531 ... 1710 kHz Frequency band FM
Common technical data:
Rated voltage
Power consumption 87,5 ... 108 MHz 230 V AC

13 W Inputs

FM 75 Ω, USB-Port, SD-Port 1 x Cinch for FM/AM-Tuner, 1 x Cinch for DVD/USB/SD, 1 x Outputs

Cinch for mixed signals

approx. 3.8 kg W: 482 mm H: 44 mm D: 252 mm (1 HU) Weight

VARIODYN D1 Power Supply

Emergency power supply

The emergency power supply is certified according to the standard EN 54-4 (A2), which is mandatory since August 2009 for emergency power supply of voice alarm systems. Which battery capacity and the number of devices required to operate the voice alarm system, depends on the required buffer time, power, the alarm time etc. To ensure the optimum designing of emergency power supply, simply and efficiently, a calculation tool for VARIODYN D1 emergency power supply is available for you in our service area of our website as a file to download.



All batteries must be ordered in pairs!

581722



Features

- Emergency power supply in the 1 HU enclosure
- Outputs for control devices such as DOM or Comprio net
- 8 individually fused high power outputs for output amplifiers, each with 30A max.
- Authorisation pursuant to EN 54-4(A2)
- · LED displays and display for status reports
- Potential-free contacts for the transmission of alarm messages
- . Battery capacity up to a total of 320 Ah
- Maximum output 186 A

Emergency power supply PSU 24 V-2

Part of the EN 54-16 approval

Emergency manager for use as emergency power supply of an Voice Alarm – application.

Technical Data

 Rated voltage
 230 V AC

 Rated frequency
 50 ... 60 Hz

 Output current
 max. 186 A (battery)

 Battery capacity
 max. 320 Ah

 Emergency power supply
 24 V DC

 Ambient temperature
 -5 °C ... 40 °C

 Storage temperature
 -40 °C ... 85 °C

 Weight
 approx. 5.2 kg

 Dimensions
 W: 483 mm H: 45 mm D: 328 mm



2 batteries of the same kind are required for each emergency power supply.

Accessories

581730 Battery for emergency power supply 12 V / 105 Ah 581731 Battery for emergency power supply 12 V / 150 Ah

581723



Features

- Emergency power supply in the 2 HU enclosure
- Outputs for control devices such as DOM or Comprio net
- 1 individually fused high power outputs for output amplifiers (12 outputs in total but one output cannot be used)
- Authorisation pursuant to EN 54-4(A2)
- · LED displays and display for status reports
- Potential-free contacts for the transmission of alarm messages
- Battery capacity up to a total of 640 Ah
- Maximum output current in case of emergency power situation 372 A

Emergency power supply PSU 24 V-4

Part of the EN 54-16 approval

Emergency manager for use as emergency power supply of an Voice Alarm – application.

Technical Data

 Rated voltage
 230 V AC

 Rated frequency
 50 ... 60 Hz

 Output current
 max. 372 A (battery)

 Battery capacity
 max. 640 Ah

 Emergency power supply
 24 V DC

 Ambient temperature
 -5 °C ... 40 °C

 Storage temperature
 -40 °C ... 85 °C

 Weight
 approx. 8.8 kg

 Dimensions
 W: 483 mm H: 89 mm D: 328 mm



Up to 2 x 2 batteries of the same kind are required for each emergency power supply.

Accessories

581730 Battery for emergency power supply 12 V / 105 Ah 581731 Battery for emergency power supply 12 V / 150 Ah

Emergency power supply PSU 24 V-2 net

Features

- Emergency power supply in the 1 HU enclosure
- Outputs for control devices such as DOM or Comprio net
- 6 individually fused high power outputs for output amplifiers
- Authorization pursuant to EN 54-4(A2)
- LED displays and display for status reports
- · Potential-free contacts for the transmission of alarm messages
- . Battery capacity up to a total of 320 Ah
- Maximum output current in case of emergency power situation 186 A
- · Ethernet interface for reading service information

Part of the EN 54-16 approval

Emergency manager for use as emergency power supply of an Voice Alarm – application. This version offers in addition to the features of Part No. 581722 an Ethernet interface for reading service information over USB via Ethernet.

Technical Data

230 V AC Rated voltage 50 ... 60 Hz max. 186 A (battery) Rated frequency Output current Battery capacity Emergency power supply max. 320 Ah 24 V DC -5 °C ... 40 °C -40 °C ... 85 °C Ambient temperature Storage temperature approx. 5.2 kg W: 483 mm H: 45 mm D: 328 mm Weight

Dimensions



2 batteries of the same kind are required for each emergency power supply.



Delivery time on request.

Accessories

581730 Battery for emergency power supply 12 V / 105 Ah 581731 Battery for emergency power supply 12 V / 150 Ah

581725

Features

- Emergency power supply in the 2 HU enclosure
- · Outputs for control devices such as DOM or Comprio
- 1 individually fused high power outputs for output amplifiers (12 outputs in total but one output cannot be used)
- Authorization pursuant to EN 54-4(A2)
- · LED displays and display for status reports
- · Potential-free contacts for the transmission of alarm messages
- Battery capacity up to a total of 640 Ah
- · Maximum output current in case of emergency power situation 372 A
- · Ethernet interface for reading service information

Emergency power supply PSU 24 V-4 net

Part of the EN 54-16 approval

Emergency manager for use as emergency power supply of an Voice Alarm – application. This version offers in addition to the features of Part No. 581722 an Ethernet interface for reading service information over USB via Ethernet.

Technical Data

Rated voltage Rated frequency 230 V AC 50 ... 60 Hz max. 372 A (aus Akku) Output current max. 640 Ah 24 V DC -5 °C ... 40 °C -40 °C ... 85 °C approx. 8.8 kg Battery capacity Emergency power supply Ambient temperature Storage temperature Weight Dimensions W: 483 mm H: 89 mm D: 328 mm



Up to 2 x 2 batteries of the same kind are required for each emergency power supply.



Delivery time on request.

Accessories

581730 Battery for emergency power supply 12 V / 105 Ah 581731 Battery for emergency power supply 12 V / 150 Ah

581721



Features

- Emergency power supply in 1 HU housing
- 3 individually fused outputs for control devices (DOM)
- 6 individually fused high power outputs for power amplifiers
- Approval according to EN 54-4 (A2)
- LED indicators for power, battery, consumer
- · Potential free contacts for forwarding of error messages
- . Battery capacity up to 225 Ah
- Maximum output 150 A

Part of EN 54-16 approval

Emergency power supply 24 V / 150 A

Emergency manager for use as emergency power supply of an Voice Alarm – application.

Technical Data

230 V AC Rated voltage 50 ... 60 Hz 24 V DC Rated frequency Output voltage Output current max.150 A -5 °C ... 45 °C (at 100 % load) -25 °C ... 85 °C 0 ... 95 % Ambient temperature Storage temperature Air humidity Weight approx. 6 kg W: 483 mm H: 88 mm D: 395 mm (2 HU, 19") Dimensions



2 batteries of the same kind are required for each emergency power supply.



Delivery time on request.

Accessories

Battery for emergency power supply 12 V / 105 Ah 581730 581731 Battery for emergency power supply 12 V / 150 Ah **VARIODYN D1 Power Supply**

581730

Battery for emergency power supply 12 V / 105 Ah

Emergency battery for usage in emergency power supply of Voice Alarm applications.

Technical Data

Weight Dimensions

approx. 32.5 kg L: 502 mm W: 111 mm H: 236 mm

Features

- Optimized for using in 19"-cabinets
- Front terminal

581731



Battery for emergency power supply 12 V/150 Ah

Emergency battery for usage in emergency power supply of Voice Alarm applications.

Technical Data

Weight Dimensions

approx. 49.5 kg L: 552 mm W: 110 mm H: 288 mm

Features

- Optimized for using in 19"-cabinets
- Front terminal

581732



Battery 12 V / 65 Ah

Emergency battery for usage in emergency power supply of Voice Alarm applications. Required per 2 pieces.

Technical Data

Weight Dimensions

approx. 21.3 kg W: 348 mm H: 178 mm D: 163 mm



Features

- Two supervised relay outputs for the system VARI-ODYN D1, for connection of optical alarms
- Per relay output can be connected up to 10 visual alarm (Applicable types see accessories)
- Per DOM / UIM or Comprio can be connected up to 4 alarm transponder

Alarm transponder VARIODYN D1

The alarm transponder for VARIODYN D1 provides each 2 supervised relay outputs for optical alarm signaling devices to provide alarms to people in very noisy areas or to deaf people. It works independently, is driven by the VARIODYN D1 and this message to the VARIODYN D1 is reported in case of failure of the relay line.

The transponder is installed with in the cabinet of VARIODYN D1.

For the installation of the alarm transponder for VARIODYN D1, the following case is available as an option:

-788603.10 (For DIN rail mounting in the enclosure cabinet or stand)

The power supply of the alarm transponder via the system's 24 V DC.

The alarm transponder is attached to the DOM and UIM or VARIODYN D1 Comprio.

Per relay line can be connected up to 10 visual alarm of the series Part No. 766410 ... 766 414 or the series Part No. 766420.

The visual alarm, refer to the fire alarm systems catalog.

Technical Data

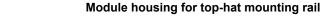
Operating voltage
Contact load relay
Ambient temperature
Storage temperature
Weight
Dimensions

10 ... 28 V DC 30 V DC / 1 A -10 °C ... 50 °C -25 °C ... 75 °C approx. 28 g W: 82 mm H: 72 mm D: 20 mm

Accessories

788603.10	Top-hat rail mounting
766411766414	Optical alarm signaling device
766420766424	Optical alarm signaling device

788603.10





For snap-on mounting rail of several electronic modules with 82 x 72 mm PCB size. Angled cable entry.

Technical Data

Color

Green



1 x UM-profile and 2x side panels



Application example with transponder Part No. 583535

VARIODYN D1 **Accessories**

581310



Features

- · Decoupled mounting in a ceiling loudspeaker housing
- · Easy and quick installation

Measuring microphone for D1 AVC in a 5" recessed ceiling housing

System-tested sensing microphone for automatic volume control (AVC) of the VARIODYN D1 system. This decoupled sensing microphone is mounted in a 5" ceiling loudspeaker (DL 130 construction, incl. fire dome) flush and invisibly inside the ceiling. Connection is accomplished by means of an enclosed 3-pole XLR plug.

Technical Data

Transmission range Sensitivity Sound level Impedance Ambient temperature Weight Dimensions

20 ... 16000 Hz 2.5 mV max. 157 dB 2000 Ω -10 °C ... 55 °C approx. 1 kg Ø: 180 mm D: 135 mm





581316

Microphone P4, for AVC



Microphone for using the AVC functionality (Automatic volume control) of the DOM. The microphone is installed in the affected area and connected via the XLR socket (Part No. 581320) to the appropriate DOM input.

Technical Data

Transmission range 20 ... 16000 Hz Sensitivity 2.5 mV max. 157 dB 2000 Ω Sound level Impedance approx. 400 g Weight

581317

Mounting kit for microphone P4

Mounting kit for ALR microphone Part No. 581316.

HN-D32N

Noise Detector

Features

- · Collect ambient noise from built-in microphone
- Elegant appearance
- Easy field installation with spring loaded clips
- 2-core shielded cable
- Transmission distance I 200 meters

HN-D32N Noise Detector is designed to collect ambient noise samples and transmit them to the control system. The system can then automatically adjust the volume to deliver intelligible sound. It is intended for use in areas such as metro station, airport, shopping mall, where noise level varies constantly and sound clarity is of utmost importance.

Technical Data

Transmission range Sensitivity Sound level Impedance Color Dimensions

60 ... 18000 Hz 2.4 mV max. 152 dB 2000 Ω white, similar to RAL 9010 Ø: 200 x 118 mm

581320

Flush-mounted XLR panel jack



Flush-mounted box with a XLR socket 3-pole / GIRA System 55.

Technical Data

pure white / silk-mat Color

Accessories

581329 Surface mount

Surface mount box



Surface mount frame for the Part No. 581320 to 581323 / GIRA System 55.

Technical Data

lor pure white / silk-mat



Delivery time on request

583496

581329

End-of-Line module EOL



Part of EN 54-16 approval

End-of-line module for the end of the VARIODYN D1 voice alarm system loudspeaker line for standard-compliant monitoring, when more than 20 loudspeakers are connected to a line. The module is connected to the final loudspeaker at the end of the line.

Independent of the number and the output of the connected loudspeakers.

Technical Data

Weight
Dimensions
Declaration of Performance

approx. 20 g L: 40 mm W: 29 mm D: 11 mm DoP-20997130701

Features

- Approved as per EN 54-16
- · Standard monitoring
- Final element for 100 V of loudspeaker line in 2-wire technology
- Different connection possibilities for optimum line adaptation (3 connections)
- The module is sealed and has therefore an optimum humidity protection

583386.21

Adapter TWI-RS232



Part of EN 54-16 approval

The TWI-RS232 adaptor serves for implementing of the TWI bus on RS232. Use for special servicing and connecting an external system (e.g., a FACP IQ8Control or FlexES Control).

The TWI-RS232 adapter is connected directly to the DOM. The VARIODYN D1 system can be controlled by the fire alarm control panel via this connection.

Faults in the VARIODYN D1 system are reported to the fire alarm control panel and can also be reset via the external operating panels. The connection between the two systems is constantly monitored for short-circuit and interruption. The system time and the date of both systems are synchronized automatically (received from FAS -> DOM or DOM -> FAS - depending on selection).

black

Technical Data

Color Weight Dimensions Declaration of Performance

approx. 45 g L: 65 mm W: 33 mm H: 16 mm DoP-20997130701 VARIODYN D1 Accessories

583394.11





Features

- 6-port 10/100/1000Tx Gigabit Ethernet
- 2-port 100/1000 SFP Slot
- · Configuration: Web GUI, Serial Console, CLI Command
- Network Redundancy support: G.8032 ERPS,RSTP, **MSTP**
- Supports IGMP v1/v2, up to 256 groups
- Supports IEEE802.1p QoS and CoS/ToS
- Supports IEEE802.1Q VLAN, SNMP v1/v2c/v3
- System Warning setting for automatic warning through e-mail
- Redundant Power Input Design, 12 48 V
- Rugged Metal Case Design
- DIN-Rail Mounting, Wall Mounting (optional)

Fibre Optic Switch for Ethernet ring

Part of EN 54-16 approval

The Fiber Optic switch is used for designing an Ethernet network in loop topology. On account of the loop structure, the network is fully redundant since, in the case of an fiber rupture, it is possible to still communicate through the other side of the loop. In addition, every Fiber Optic switch has two operating voltage inputs (24 V DC) and one relay for the forwarding of fault signals.

Technical Data

Operating voltage Power consumption Ambient temperature Storage temperature Air humidity Type of protection Housing Weight Dimensions

12 ... 48 V DC 15 W -5 °C ... 45 °C -40 °C ... 85 °C . 73 °C 40 °C ... 85 °C 15 ... 95 % IP 30 Metal

approx. 870 g W: 46 mm H: 142 mm D: 99 mm

The Fiber Optic switch can be equipped with one (for point-to-point connection) or two (for redundant loop connection) fiber optic module(s):

583392.11 Fiber Optic module for FO Switch monomode for up to 2 km distances 583393.11 Fiber Optic module for FO Switch single mode for up to 20 km distances

583392.11



Features

- RoHS compliant
- · Compliant with Fast Ethernet standard
- · Compatible with SONET/SDH application
- Industry standard small form pluggable (SFP)
- Duplex LV connector
- · Differential LVPECL inputs and outputs
- Single power supply 3.3V
- TTL signal detect indicator
- Hot Pluggable
- Class 1 laser product complies with EN 60825-1

Fiber Optic module for FO Switch, multimode

Part of EN 54-16 approval

Pluggable Fiber Optic module for the fiber optic switch 583394.11 in 1310 nm multimode. This provide a Fiber Optic cable length up to 2 km.

Technical Data

Housing

Weight

Transmission distance Fiber Ambient temperature Air humidity

Multimode 50/125 μ m, 62,5/125 μ m -5 °C ... 45 °C 15 ... 95 % approx. 100 g

max. 2 km



Features

- · RoHS compliant
- · Compliant with Fast Ethernet standard
- · Compatible with SONET/SDH application
- Industry standard small form pluggable (SFP) package
- Duplex LV connector
- · Differential LVPECL inputs and outputs
- Single power supply 3.3V
- · TTL signal detect indicator
- Hot Pluggable
- Class 1 laser product complies with EN 60825-1

Part of EN 54-16 approval

Pluggable Fiber Optic module for the fiber optic switch 583394.11 in 1310 nm single mode. This provide a Fiber Optic cable length up to 20 km.

Technical Data

Transmission distance

Ambient temperature Air humidity Housing Weight

max. 20 km

Singlemode 9/125 μm, 10/125 μm -5 °C ... 45 °C 15 ... 95 %

Metal approx. 100 g

586115

Doormaster-Smart-PAL-Telephone interface



DOORMASTER-SMART-PAL-Telephone interface is used for recording the announcements via similar telephone system in VARIODYN D1 voice alarm system. Up to 4 different call circuits or areas can be addressed using the telephone system. For this purpose 1+ 4 control contacts are available for switching on and/or zone selection.

The connection of telephone interface to VARIODYN D1 takes place via control inputs and audio input of UIM Part. No. 583331.21. 12 V operating voltage can be generated from 24 V emergency power supply with voltage converter Part No. 781336 that is available in the voice alarm system. The voltage converter can be mounted in housing Part No. 788603 on the C-rail in rack.

The programming takes place with MFV post dial, so that the device can also be used from distance.

Technical Data

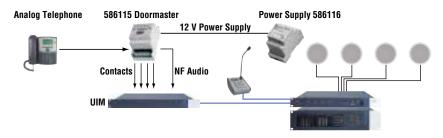
Operating voltage Current consumption @ 12 V DC Contact load relay

Ambient temperature Mounting Dimensions

12 V DC approx. 100 mA 24 V DC/0,5 A (relay 1/2) 24 V DC/1 A (relay 3/4) -5 °C ... 45 °C mounting rail W: 52 mm H: 89 mm D: 57 mm

Accessories

586116 Power supply for telephone interface



586116

Power supply for telephone interface



Power supply for telephone interface Part No. 586115.

Technical Data

Rated voltage 127 / 230 V AC Output voltage Output current 13 V AC max. 0.6 A

VARIODYN D1 Accessories

583703

Mounting kit 1



Each contains 24 cage nuts, screws and washers.

583704

Dummy plate 1 HU



Dummy plate in VARIODYN D1 design with 1 HU to cover open slots in upright cabinets.

583705

Dummy plate 2 HU



Dummy plate in VARIODYN D1 design with 2 HU to cover open slots in upright cabinets.

583706

Dummy plate 3 HU



Blind cover in VARIODYN D1 design with 3 HU to cover free installation space in upright cabinets.

583707

Dummy plate 4 HU



Dummy plate in VARIODYN D1 design with 4 HU to cover open slots in upright cabinets.

583708

Ventilation panel 1 HU (without branding)



Ventilation panel in VARIODYN D1 Design with 1 height unit and without branding.

583708.HO

Ventilation panel 1 HU (Honeywell branding)



Ventilation panel in VARIODYN D1 Design with 1 HU and with Honeywell branding.

583709

Dummy plate 4 HU (DCSF)



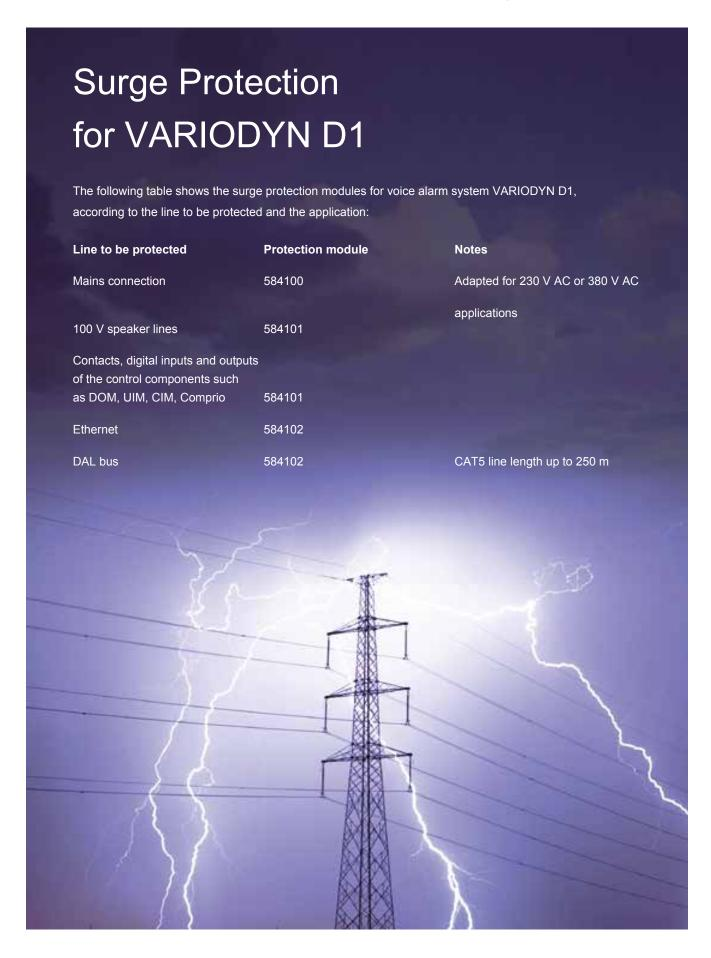
Dummy plate to install a fire stations DCSF12 or DCSF1 in the upright cabinets. The dummy plate has a height of 4 HU and is available on a cutout for telephone station and the holes for the fixing screws. The mounting screws are included in shipping.

583710

Dummy plate 4 HU (DCSF/DKM)



Dummy plate to install 2 fire stations DCSF12 or DCSF1 in the upright cabinets. The dummy plate has a height of 4 HU and is available on 2 cutouts for microphone units or DKM18. To install a digital key module DKM18, the installation kit Part No. 583507 and a standard RJ11 cable is required.



Surge Protection Module

584100



Surge voltage protection module for connection to the mains

Approvals KEMA, VDE, UL

Overvoltage protection module to protect the mains connection of a VARIODYN D1 voice alarm system. The overvoltage protection module can be used for 230 V AC or 380 V AC mains connections and can be accommodated with its housing for DIN rail installation quickly and easily in the 19" cabinet.

Features

- Protect single-phase 230 V AC mains connections
- Protect three-phase 380 V AC mains connections

584101



Surge voltage protection module for loudspeaker cables

Approvals KEMA, VDE, UL, VdS, CSA

Overvoltage protection module to protect the 100 V loudspeaker lines of a VARIODYN D1 voice alarm system or of the dry contact or digital inputs and outputs of the control components, such as DOM, UIM, CIM, Comprio. The overvoltage protection module can be housed with its housing for DIN rail installation quickly and easily in the 19" cabinet.

Features

- Protect 100 V loudspeaker lines
- Protect contact or digital inputs and outputs of the control components, such as DOM, UIM, CIM, Comprio

584102



Surge voltage protection for Ethernet or DAL bus

Approvals CSA, UL, GOST

Overvoltage protection module to protect the Ethernet or DAL bus lines of a VARIODYN D1 voice alarm system. The overvoltage protection module can be housed with its housing for DIN rail installation quickly and easily in the 19" cabinet.

Features

- Protect Ethernet
- · Protect DAL bus

772386

Interface module RS232 / 24 V

For the serial essernet interface for a length up to 15 m.

788606



Housing for SEI

Housing for the serial essernet interface (SEI).

784840.10



essernet module, 62.5 kBd for IQ8Control

Network interface module for max. 16 network participants. Transmission via Token-Passing protocol, similar to DIN 19245-1 (Profibus) loop technology, interruption and short-circuit tolerance.


784841.10



essernet module, 500 kBd for IQ8Control

Network interface module such as essernet module Item no. 784840.10, however for max. 31 network participants.

784856



SEI serial essernet interface EDP, bidirectional

The serial essernet interface can be used as a gateway to link remote computers that support the ESSER by Honeywell data protocol (EDP). The EDP version (bidirectional) with remote control options e.g. for the connection to a Building Management System (BMS). The unit includes a slot for an essernet module and is therefore a fully functional unit within the short circuit and open circuit resistant essernet.

Features

- Serial data rate 19.2 kBd
- · RS 485 interface on-board for a max. length of 1,000 m

Technical Data

Operating voltage Current consumption @ 12 V DC Current consumption @ 24 V DC Storage temperature Air humidity

Ambient temperature

10.5 ... 28 V DC approx. 60 mA approx. 30 mA -10 °C ... 50 °C < 95 % (non-condensing)

The essernet micromodule and the interface module either RS 232 (Part No. 772386) or TTY (Part No. 772387) are not included and must be ordered separately in accordance with the required essernet type and the serial transmission standard. The optional interface module must be ordered separately and is a supplement to the serial essernet interface. It is plugged into the connectors provided on the main PCB. Depending on the required application, a TTY /CL 20 mA (Part No. 772387) or a RS232 / V.24 (Part No.

772386) interface module may be installed on the serial essernet interface.

When using virtual control groups (PA/VA), a hardware output shall be provided on the FACP side per virtual control group, e.g. through the output of an esserbus coupler. To avoid any kind of problem, please contact the International Sales Support for advice before quoting or installing the serial essernet interface!

Accessories

788606 Housing kit

772386 Interface module RS 232/24 V 772387 Interface module TTY/CL 20 mA 784840.10 essernet micromodule (62.5 kBd) 784841.10 essernet micromodule (500 kBd)

Interface to Fire Control Panels

788603.10

Module housing for top-hat mounting rail

For snap-on mounting rail of several electronic modules with 82 x 72 mm PCB size. Angled cable entry.



1 x UM-profile and 2x side panels



Application example with transponder Part No. 583535

805683



Features

- Reversible output voltage 12 V DC or 24 V DC
- Simple integration into esserbus/esserbus-Plus
- Internal service LED displays
- Four floating relay outputs
- Monitoring of mains voltage with selectable delay time
- Individual battery monitoring for emergency power operation
- · Switchable ground fault monitoring
- · Front door with cover contact
- in compliance with EN 54-4/A2
- for use in voice alarms to supply recessed components, such as at fiber optic recessed callstations

External power supply DCU 2403

Approval: G 210052

External power supply in a compact metal housing for up to two 12 V/ 24 Ah batteries. This power supply facilitates an uninterruptable supply of power. Integration into the esserbus/esserbus-Plus optional via optional adapter card (Part No. 805684.10) and esserbus Transponder (Part No. 808623). Four floating relay outputs are available for the transmission of disturbances (power failure, ground fault, battery failure and collective fault). External LED display for operation and collective fault on the lockable front door, internal LEDs for detailed recognition of emergency power operation, individual monitoring of battery failure and ground fault.



Batteries used in the power supply must be tested and VdS approved. Batteries of the same age from the same manufacturer coming from the same production batch must be used when connecting batteries in parallel.



Pre-installed connector cable for 12 V / 24 Ah SB-type battery (Part No. 018006) Housing lock with key

Device accessory kit contains: dummy cover, jumper bar for standby terminal, device fuses, jumper for setup of output voltage

Accessories

805684.10 808623 Adapter card for DCU 2402 esserbus alarm transponder

781336



Features

- Galvanic isolation of DC voltage potentials
- Voltage interface, for instance for 12 V DC operation of couplers in an 8010 Series 3 extinguishing system.
- Connecting terminals up to 1.5 mm²
- · short-circuit proof

DC/DC converter output voltage 12 V DC

Approval: VdS

The converter provides a galvanically isolated 12 V power supply for a detector for special applications. The input voltage is 12 V, and it is supplied from the fire alarm control panel or from an external PSU. The module can be integrated into the 120240, 788600, 788601, 788603, 788650.10, or 788651.10 enclosures.

When planning the project, please pay attention to primary (12 V) current drain in case of a mains failure.



The module can also be used in explosion endangered zones for the galvanic separation of the esserbus voltage supply.

583386.21

Adapter TWI-RS232

Part of EN 54-16 approval

The TWI-RS232 adaptor serves for implementing of the TWI bus on RS232. Use for special servicing and connecting an external system (e.g., a FACP IQ8Control or FlexES Control).

The TWI-RS232 adapter is connected directly to the DOM. The VARIODYN D1 system can be controlled by the fire alarm control panel via this connection.

Faults in the VARIODYN D1 system are reported to the fire alarm control panel and can also be reset via the external operating panels. The connection between the two systems is constantly monitored for short-circuit and interruption. The system time and the date of both systems are synchronized automatically (received from FAS -> DOM or DOM -> FAS - depending on selection). 1

VARIODYN D1

VARIODYN D1 PAMMI Plus

Features

- · Multiple PAMMI Plus clients on a server
- Audio Streaming in VARIODYN D1
- Server computer in a redundant layout, optionally with automatic switching
- Control of VARIODYN D1 and its VARIODYN D1 3000 predecessor system from a control panel
- Interface with various display systems (manufacturerspecific)
- Interface with Automatic Train Control (manufacturerspecific)
- Interface with SCADA (manufacturer-specific)
- · Interface with radio and phone via DTMF
- Indicate system status (such as error signals)
- Graphical overview of zones + zone prefixes
- · Display of occupied zones
- Setting off standard texts / alarms (in connection with SCU)
- Audio database for announcements
- Assembly of automatic announcements ("Flight LH3434 to Vienna is ready for boarding")
- Multiple languages with variables in different orders
- Scheduler for timed release of announcements (once, multiple times)
- Live announcements (in combination with call station of the VARIODYN D1 with PAMMI Plus)
- Start playing music
- · Logging of announcements, error signals, alarms, etc.
- Safe user administration against unauthorized access
- · Priority control
- Instant messaging (inclusion of announcement and repeated release)
- Previewing of recordings before release
- Simple and convenient programming, commissioning and use via a Windows user interface

The VARIODYN D1 PAMMI Plus management system: easy and convenient display of VARIODYN D1 system information and for operation and use of the voice alarm and public address system as well. It's installed on a PC running the Windows operating system as a software application and offers optimum flexibility and freedom of control and use.

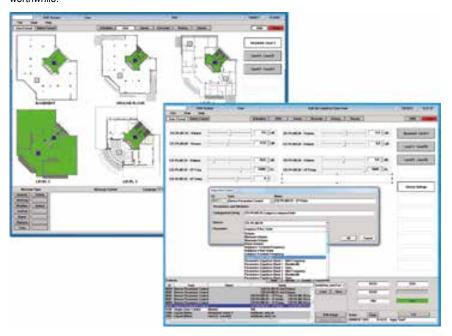
The graphical user interface can be customized for a particular property, thus being very useful. Whether the customer requires list displays, building plans, or other graphical representations, with PAMMI Plus everything is straightforward and quickly possible.

The entire voice alarm and public address system can therefore be serviced and controlled from one or many locations, thanks to the reliable server/client structure of PAMMI Plus,

This represents a great benefit and cost-savings potential to facilities such as airports, train stations, multi-branch industrial plants, hotels, shopping centers, and more.

PAMMI Plus = Public Address Man Machine Interface Plus

This product offers such a wide range of functionalities, that this description can only focus on a fraction of its abilities. Therefore a detailed conversation with one of our specialists in any case is worthwhile.



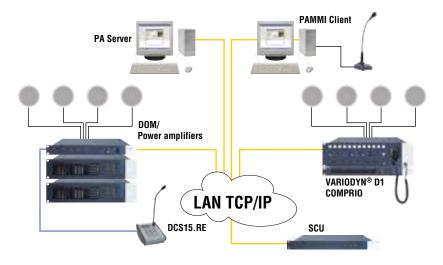
583651 PAMMI Plus PA server



Features

- Supports to stream audio into VARIODYN D1
- Checking and monitoring of alarms and evacuation
- Checking and monitoring of announcements and other audio notifications, scheduling of announcements
- Interface to further functions in the facility
- Display and checking of system status of the VARI-ODYN D1 system
- Software license including USB-Dongle

The PAMMI Plus server applications is the core of the VARIODYN D1 PAMMI Plus Management System. It realises system control and communication with the components of the VARIOIDYN D1 voice alarm system and the PAMMI Plus client via Ethernet. The PAMMI Plus server manages and controls, for instance, the announcements and audio information of various PAMMI clients, the timed information. Furthermore, it is often possible to incorporate other systems in the object, such as flight control systems, person information systems, train traffic control systems, or text-to-speech systems into the PAMMI Plus Management System. Apart from our current VARIODYN D1 voice alarm and public address system, existing VARIODYN D1 3000 systems can obviously be incorporated as well. Here too, we are fully backward compatible. Parallel to the PAMMI Plus server, an additional PC can be operated in hot standby mode, to which one can switch, if necessary. This means that we have a fully redundant solution with optimal failure safety.



583652



Features

- Supports to stream audio into VARIODYN D1
- Graphical User Interface
- Checking and monitoring of alarms and evacuation
- Management and control of announcements and other audio information, timing of announcements
- · Volume and sound control
- Zone selection
- Logbook for documentation of the listed functions
- Display and checking of system status of the VARI-ODYN D1 system
- Software license including USB-Dongle

PAMMI Plus client

PAMMI Plus client Application is a PC workstation with which the input can be made in PAMMI Plus and the information can be retrieved. PAMMI Plus client is the graphical user interface or the operating station. PAMMI Plus client is connected with PAMMI Plus Server via Ethernet and can be set up in a customer specific way. Many PAMMI Plus clients can be operated with one PAMMI Plus server.

In connection with the call station of VARIODYN D1 system, live announcements and buffered messages with the PAMMI Plus clients can be released or controlled. Thus, the user can e.g. narrate, save and control the message. After controlling, the message can be then be released. This prevents the danger of false announcements or live announcements of bad quality.

VARIODYN D1 PAMMI Plus

583653

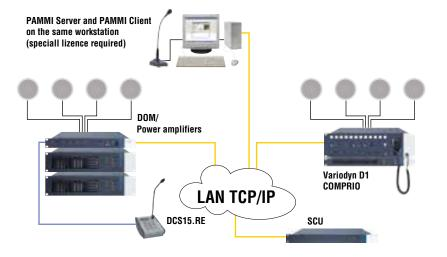


Features

- Supports to stream audio into VARIODYN D1
- Graphical User Interface
- Checking and monitoring of alarms and evacuation
- Management and control of announcements and other audio information, timing of announcements
- Volume and sound control
- Zone selection
- Logbook for documentation of the listed functions
- Display and checking of system status of the VARI-ODYN D1 system
- Software license including USB-Dongle

PAMMI Plus server/client

Combination of PAMMI Plus server (Part No. 583651) and client software (Part No. 583652), so that the entire PAMMI Plus Management System can be operated with full functionality on a PC. This software includes the complete functionality of PAMMI Plus server (Part No. 583651) and client (Part No. 583652). Software license including USB-Dongle.



583401.21

Control cable 12 for UIM

Prefabricated cabling from 12 control contacts of the UIM to the cabinet rear panel; up to 4 pieces connectable per UIM.

583422.21



Backup cable RC 22 VARIODYN D1

Prefabricated cabling of 2 accident channels to 4 user channels

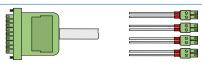
583444



Backup cable RC 44 VARIODYN D1, 2 m

Prefabricated cabling of 4 auxiliary channels on 4 bearer channels.

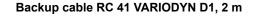
583444.10



Backup cable RC 44 VARIODYN D1, 0.5 m

Prefabricated cabling of 4 accident channels on 4 user channels. Short version for Comprio applications.

583441





Prefabricated cabling of a general average channel on 3 user channels, for the 3:1 average in conjunction with a four-channel amplifier 4XD125B (Part No. 580242) or 4XD250B (Part No. 580243).

583441.10

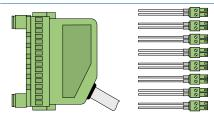
Backup cable RC 41 VARIODYN D1, 0.5 m



Prefabricated cabling of a general average channel on 3 user channels, for the 3:1 average in conjunction with a four-channel amplifier 4XD125B (Part No. 580242) or 4XD250B (Part No. 580243). Length 2 m. Short version for Comprio applications.

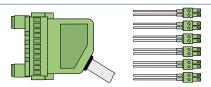
583451.21

Cable for cabinet rear panel DOM4-8



Prefabricated cabling of the 100 V outputs of DOM4-8 to the cabinet back wall; per DOM4-8, 1 piece can be connected. Also suitable for the wiring of the switching contacts of the DOM4-X to the cabinet back wall.

583452.21



Cable for cabinet rear panel DOM4-24

Prefabricated cabling of the 100 V outputs of DOM4-24 to the cabinet back wall; per DOM4-24, up to 4 pieces can be connected.

Cable Overview VARIODYN D1

583476.21

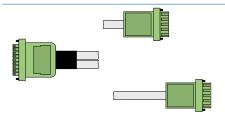
Output cable amplifier DOM



Prefabricated cabling of power amplifiers, 2 channels (max. 100 V) to the DOM.

583477.21

Output cable 2 amplifier DOM



Prefabricated cabling of power amplifiers, 4 channels (max. 100 V) to the DOM.

583471.21

Input cable DOM (G1) - XV amplifier (G1)



Prefabricated cabling from DOM to power output amplifier, 2 channels (LF, control).

583472.21

Input cable DOM (G1) - amplifier (as of G2)



Cable for connecting older 1st generation devices with the current 2nd generation models.

583473.21

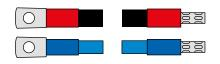
Input cable DOM (G1) - amplifier (as of G2)



Cable for connecting older 1st generation devices with the current 2nd generation models.

583410

Connection cable battery -PSU



Cable set for connecting batteries to the emergency power supply (Part No. 581721) onto the VARIODYN D1.



583481A

583482A

CAT5 patch cable, 1 m blue (DAL)



CAT5 patch cable, 2 m blue (DAL)



583483A CAT5 patch cable, 3 m blue (DAL)

583486A

Cable Overview

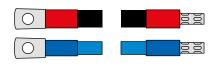
583487A CAT5 patch cable, 2 m yellow (Ethernet) 583488A CAT5 patch cable, 3 m yellow (Ethernet) 583466A CAT5 patch cable, 0.5 m gray (Periphery) 583467A CAT5 patch cable, 1 m gray (Periphery) 583469A CAT5 patch cable, 3 m gray (Periphery) 583489 XLR cable 1 m, plug jack length 1 m Audio-connection cable with a XLR plug and XLR jack, e.g. for connecting an external audio device to the UIM. XLR cable 10 m, plug jack length 10 m 583490 Audio-connection cable with a XLR plug and XLR jack, e.g. for connecting an external audio device to the UIM. 583491A CAT5 patch cable, 0,5 m green (DOM to amplifier) Prefabricated cable from the DOM to the 2-channel power amplifier. If a 4 channel amplifier is used, this cable is needed two times. 583492 Audio-connection cable length 1.8 m Audiocable, stereo-cinch. 583414 Cable set 24 V DC VARIODYN D1 Comprio 4XD Standard cable set for connecting Comprios to the amplifier 4XD125B or 4XD250B.

CAT5 patch cable, 1 m yellow (Ethernet)

VARIODYN D1 Cable Overview

583413

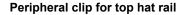
Cable set for connecting batteries to VARIODYN D1 4XDxxxB amplifier



Standard cable set for internal housing connection of the batteries to the amplifier 4XD125B or 4XD250B.



581340





Adapter box to connect peripheral components, such as for example analog microphones, to the VARIODYN D1. The incoming installation cable is connected directly to the installation box. Also, the cable shield of the installation cable can be connected in the adapter box. The output of the adapter box is connected directly via a pluggable power cable (Part No. 583466A, 583467A or 583469A) with the corresponding input of the VARIODYN D1. The pin assignments for the individual applications are listed in the VARIODYN D1 installation instructions (Part No. 798663).



Please order a suitable CAT5 cable from our product portfolio (e.g. Part No. 583466A)







Sound System Sound System 60

Sound System

581352

MMA 240 mixing amplifier



Five zone mixing amplifier with 240W rated output power. The device is designed for background music and public address broadcast for up to five different zones. One slot for interchangeable music source modules, 6 Mic/Line inputs, gain control, paging microphone input, chime function, phantom power, priority inputs, graphic equalizer, five zone selector.

Technical Data

Harmonic distortion at the nominal level
Channel separation
Transmission range
Rated voltage
Power consumption
Weight

< 0.5 %
> 90 dB
50 ... 15000 Hz
230 V AC
280 W
approx. 9.7 kg

Dimensions W: 420 mm H: 88 mm D: 320 mm

581353

FM/AM/USB/SD player



FM/AM/USB/SD radio tuner and player, designed to play compressed audio files. Volume control, equalizer, mute function, input source selection, repeat, random functions. For MMA 240 Mixing amplifier (581352) only!

Technical Data

Operating voltage 12 V DC
Current consumption 0.5 A
Harmonic distortion at the nominal level < 0.1 %
Channel separation > 70 dB
Transmission range 87.5 ... 108 Hz
Weight approx. 9.7 kg

Dimensions W: 420 mm H: 88 mm D: 320 mm

581355

TALK ST table stand



Microphone stands for XLR gooseneck microphones (TALK C1 or TALK D) with on/off switch.

Connector: Microphone input: 3-pin female XLR

Cable: 3-pin male XLR

Characteristics:

Plug-in metal desk stand with on/off switch for microphones with XLRM connec-

tors

Technical Data

Color black
Weight approx. 0.9 kg

Dimensions W: 45 mm H: 110 mm D: 140 mm

Not included is the connection to MMA 240 mixing amplifier (581352) via 1 m (583489) or 10 m (583490) XLR cable.

581357

TALK D dynamic microphone



Dynamic gooseneck microphone with robust body and steel grill capsule basket. Designed for paging purposes. It can be used with TALK ST stands for fixed installation as desktop microphone. XLR connector is integrated into the metal body. Supplied with windscreen.

Technical Data

Transmission range 150 ... 12000 Hz
Color black
Weight approx. 176 g
Dimensions L: 425 mm





Loudspeaker EN 54-24

Ceiling Loudspeaker	60-63
Cabinet Loudspeaker	64-67
Horn Loudspeaker	68-69
Sound Projector	70-7
Spherical Loudspeaker	72
Column Loudspeaker	7:

Loudspeaker EN 54-24


Ceiling Loudspeaker

Important information on sound pressure level specifications:

In the EN 54 Part 24 product standard, the specification of the sound pressure level is defined in the form of an average bandwidth (frequency range from 88.6 Hz to 11.3 kHz).

This parameter so called Sensitivity which is referred to in EN standards and thus crucial for project planning for loudspeakers. In our catalog you will only find sound pressure level measured according to the EN standards for EN 54-24 loudspeakers.

LSC-506



6 W 5" ceiling loudspeaker EN 54 with fire dome, metal

Approval as per EN 54-24, 0359/CPD/00138

This voice alarm ceiling loudspeaker is specifically designed for use in buildings where performance of systems for voice evacuation announcements is governed by regulations. It is designed for flush mounting in suspended ceiling and ideal for even sound distribution. The appearance and neutral white RAL 9003 color have been selected to be unobtrusive in virtually all interiors. The fire dome increases protection of the cable termination. The driver unit is impregnated against moisture. For additional safety, this EN 54-24 ceiling loudspeaker features a ceramic terminal block and a thermal fuse.

Technical Data

Rated Power
Transformer power taps
Rated impedance
Sensitivity EN 54-24, 1 W / 1 m
Sensitivity EN 54-24, max 1 m
Transmission range
Dispersion angle
Ambient temperature
Storage temperature
Air humidity
Material
Color
Weight
Cut-out size
Dimensions
Declaration of Performance


6 W 6 / 3 / 1,5 / 0,75 W 1,7 / 3,3 / 6,7 / 13 kΩ 91 dB 99 dB 180 ... 20000 Hz (-10 dB) 173° (H), 174° (V) @ 1 kHz -25° C ... 55° C -40° C ... 70° C < 95 % Metal white, similar to RAL 9003 / rer

white, similar to RAL 9003 / red similar to RAL 3000 approx. 1.29 kg

(Ø min.) 155 mm Ø: 181 mm D: 129 mm CPR-DoP-2013002

Delivery time on request.

LSC-606



6 W 6.5" ceiling loudspeaker EN 54 with fire dome, metal

Approval as per EN 54-24, 0359/CPD/00138

This voice alarm ceiling loudspeaker is specifically designed for use in buildings where performance of systems for voice evacuation announcements is governed by regulations. It is designed for flush mounting in suspended ceiling and ideal for even sound distribution. The appearance and neutral white RAL 9003 color have been selected to be unobtrusive in virtually all interiors. The fire dome increases protection of the cable termination. The driver unit is impregnated against moisture. For additional safety, this EN 54-24 ceiling loudspeaker features a ceramic terminal block and a thermal fuse.

Technical Data

Rated Power
Transformer power taps
Rated impedance
Sensitivity EN 54-24, 1 W / 1 m
Sensitivity EN 54-24, max 1 m
Transmission range
Dispersion angle
Ambient temperature
Storage temperature
Air humidity
Material
Color
Weight
Cut-out size
Dimensions

6 W 6/3/1,5/0,75 W 1,7/3,3/6,7/13 kΩ 91 dB 99 dB 170 ... 20000 Hz (-10 dB) 170° (H), 171° (V) @ 1 kHz -25 °C ... 55 °C -40 °C ... 70 °C <95 % Metal

white, similar to RAL 9003 / red similar to RAL 3000 approx. 1.57 kg

 Cut-out size
 (Ø min.)
 195 mm

 Dimensions
 Ø: 222 mm D: 129 mm

 Declaration of Performance
 CPR-DoP-2013002



Approval as per EN 54-24, 0359/CPD/00455

The 6.5" ceiling loudspeaker with its 2-way system features an excellent sound quality. It offers a broad frequency range and a high sound pressure level, thereby guaranteeing excellent music and speech reproduction. It is eminently suitable for demanding sound applications such as bistros, restaurants, hotels, and many other public locations. The ceramic terminal block and the thermal fuse increase the protection for the loudspeaker lines. The driver unit is impregnated against moisture. The loudspeaker complies with standard BS 5859 Part 8, and is certified in accordance with EN 54 Part 24.

24 W 24 / 12 / 6 / 3 W

Technical Data

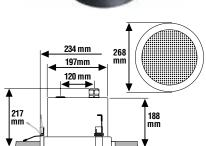
Rated Power
Transformer power taps
Rated impedance
Sensitivity EN 54-24, 1 W / 1 m
Sensitivity EN 54-24, max 1 m
Transmission range
Dispersion angle
Ambient temperature
Storage temperature
Air humidity
Material
Color
Weight
Cut-out size
Dimensions
Declaration of Performance

 $\begin{array}{l} 0,42\,/\,0,83\,/\,1,67\,/\,3,33~k\Omega\\ 91~dB\\ 103~dB\\ 120~...~20000~Hz~(-10~dB)\\ 165°~(H)\,/\,167°~(V)~@~1~kHz\\ -20~°C~...~55~°C\\ -40~°C~...~70~°C\\ 0~...~95~\%\\ Metal\\ white, similar to RAL 9003\\ approx.~2.25~kg\\ (Ø~min.)~195~mm\\ ©:~226~mm~D:~129~mm\\ CPR-DoP-2014004\\ \end{array}$

582402

10 W 8" ceiling loudspeaker EN 54, metal





Approval as per EN 54-24, 1438/CPD/0233

Ceiling mount loudspeaker in plastic coated metal work with high efficiency and moisture proof broadband loudspeaker chassis, certified as per EN 54-24.

DL 10-200/T-EN 54 (200 mm Chassis) has maximum power of 20 W and can be adjusted to 6 W, 10 W or 1.5 W if required. Spring clamps with cropped leg spring, with high clamping force, and short tension distance enables a quick and easy mounting. A smart inner ring prevents the grille from collapsing even under heavy load due to environmental influences. For additional protection, this EN 54-24 ceiling mount loudspeaker is assembled with ceramic clamp and thermal fuse as well as equipped with a fire dome. It has PG16-cable outlet and a blind cover. The fire dome prevents the suction effect of the chimney at the suspended ceiling in case of fire, after possible burning of the loudspeaker membrane.

Technical Data

Rated Power
Transformer power taps
Sensitivity EN 54-24, 1 W / 1 m
Sensitivity EN 54-24, max 1 m
Transmission range
Dispersion angle
Ambient temperature
Color
Weight
Cut-out size
Dimensions
Declaration of Performance

10 W 10 / 6 / 3 / 1,5 W 93.9 dB 103.4 dB 243 ... 19700 Hz (-10 dB) 178° @ 1kHz -20°C ... 80°C white, similar to RAL 9010 approx. 2.1 kg (Ø min.) 238 mm Ø: 268 mm D: 217 mm 001-13





Recessed Ceiling Loudspeaker DL 06-130/T-EN54

Approval as per EN 54-24, 1438/CPD/0233

Modern ceiling installation loudspeaker in plastic-coated metal design (RAL 9010) with high efficiency and moisture-proof broadband loudspeaker chassis, certified as per EN54-24.

DL 06-130/T-EN54 (130 mm chassis) has a maximum power of 6 W and can be modified to 3 W or 1.5 W if required. Spring clamps with cropped leg spring, increased clamp force and shortened tension distance allow you to assemble it quickly and easily. A smart inner ring mounting prevents the grille from collapsing even under high load due to environmental influences. For additional safety, this EN54-24 ceiling installation loudspeaker is equipped with a ceramic clamp and thermal fuse, and fitted with a fire dome. It has a PG16 cable outlet and blind cover. The fire dome prevents the suction action of the chimney effect with suspended ceilings in case of fire, after some of the loudspeaker membrane has been burnt through.

Technical Data

Loading capacity
Transformer power taps
Sensitivity EN 54-24, 1 W / 1 m
Sensitivity EN 54-24, 1 m
Transmission range
Dispersion angle
Ambient temperature
Color
Weight
Ceiling opening
Dimensions

6 W 6 / 3 / 1,5 W 93.5 dB 101.3 dB 350 ... 13.800 Hz 180° (H), 180° (V) -20°C ... 80°C white, similar to RAL 9010 approx. 1.17 kg (Ø min.) 165 mm Ø: 180 mm D: 106 mm



Delivery time on request

582401



Recessed Ceiling Loudspeaker DL 06-165/T-EN54

Approval as per EN 54-24, 1438/CPD/0233

Modern ceiling installation loudspeaker in plastic-coated metal design (RAL 9010) with high efficiency and moisture-proof broadband loudspeaker chassis, certified as per EN54-24.

DL 06-165/T-EN54 (165 mm chassis) has a maximum power of 6 W and can be modified to 3 W or 1.5 W if required. Spring clamps with cropped leg spring, increased clamp force and shortened tension distance allow you to assemble it quickly and easily. A smart inner ring mounting prevents the grille from collapsing even under high load due to environmental influences. For additional safety, this EN54-24 ceiling installation loudspeaker is equipped with a ceramic clamp and thermal fuse, and fitted with a fire dome. It has a PG16 cable outlet and blind cover. The fire dome prevents the suction action of the chimney effect with suspended ceilings in case of fire, after some of the loudspeaker membrane has been burnt through.

Technical Data

Loading capacity
Transformer power taps
Sensitivity EN 54-24, 1 W / 1 m
Sensitivity EN 54-24, 1 m
Transmission range
Dispersion angle
Ambient temperature
Color
Weight
Ceiling opening
Dimensions

6 W 6/3/1,5 W 93.5 dB 101.3 dB 404 ... 10.100 Hz 180° (H), 180° (V) -20 °C ... 80 °C white, similar to RAL 9010 approx. 1.36 kg (Ø min.) 200 mm Ø: 220 mm D: 112 mm



Recessed Ceiling Loudspeaker DL 10-165/T plus-EN54

Approval as per EN 54-24, 1438/CPD/0233

High-quality 2-way ceiling installation loudspeaker in plastic-coated metal design (RAL 9010) with excellent sound quality. This EN54-24 certified loudspeaker is optimally protected against humidity by a moisture-proof chassis.

DL 10-165/T plus-EN54 (165 mm chassis) has a maximum power of 10 W and can be modified to 6 W, 3 W or 1.5 W if required. It is best suited for demanding audio system projects like bistros, restaurants, hotels and many other facilities of public life. Spring clamps with cropped leg spring, increased clamp force and shortened tension distance allow you to assemble it quickly and easily. For additional safety, the loudspeaker is equipped with a ceramic clamp and thermal fuse. A fire dome completes the safety equipment of this loudspeaker. It has a PG16 cable outlet and blind cover. The fire dome prevents the suction action of the chimney effect with suspended ceilings in case of fire, after some of the loudspeaker membrane has been burnt through.

Technical Data

Loading capacity Transformer power taps Sensitivity EN 54-24, 1 W / 1 m Sensitivity EN 54-24, 1 m Transmission range Dispersion angle Ambient temperature Color Weight Ceiling opening **Dimensions**

10 W 10 / 6 / 3 / 1,5 W 87.7 dB 97.7 dB 374 ... 23.400 Hz 180° (H), 180° (V) -20 °C ... 80 °C white, similar to RAL 9010 approx. 1.66 kg (Ø min.) 200 mm Ø: 220 mm D: 134 mm



Delivery time on request

582406



2x6 W 2x4" ceiling loudspeaker EN 54, metal

Approval as per EN 54-24, 1438/CPD/0233

The A/B-line ceiling loudspeaker for voice alarm systems is certified in accordance with EN 54-24 and offers maximum safety for voice alarm projects.

The DL-AB 06- 200/T-EN 54 features two mutually independent chassis and two 100 V output transformers, and allows for a cost-effective supply via two separate (A/B) lines. In the event of a failure of one line, the loudspeaker redundancy allows continued acoustic notification of the respective area. For every installation position, the presence of an A line as well as of a B line provides redundancy. The DL-AB 06-200/T-EN 54 ceiling loudspeaker made out of powder-coated metal features 2 x 6 W output. it can be adjusted to 2 x 3 W or 2 x 1.5 W, and is equipped with a fire dome. It features two cable ducts. The fire dome prevents the chimney suction effect with hanging ceilings in case of a fire, for instance after the blow-out of the loudspeaker membrane. Both A/B-line loudspeakers respective feature 2 integrated ceramic terminals and 2 thermal fuses.

Technical Data

Rated Power Transformer power taps Sensitivity EN 54-24, 1 W / 1 m Sensitivity EN 54 (double) Sensitivity EN 54-24 max (double) Sensitivity EN 54-24, max 1 m Transmission range Ambient temperature Color Weight Cut-out size **Dimensions** Declaration of Performance

2x6 / 3 / 1,5 W 89.8 dB 92.8 dB 100.3 dB 97.3 dB 162 ... 18600 Hz (-10 dB) 145° @ 1kHz -20 °C ... 80 °C white, similar to RAL 9010 approx. 2.02 kg (Ø min.) 236 mm Ø: 267 mm D: 138 mm



Ceilling Speaker DL-E 06-130/T-EN



Approval as per EN 54-24, 1438/CPD/0233

This novel EN54-24 certified recessed ceiling loudspeaker for metal ceilings (RAL 9010) visually blends into the ceiling due to its flat design. The moisture-impregnated 5" broadband loudspeaker chassis is characterized by high efficiency. Adaptation to 6 W, 3 W or 1.5 W is implemented in the usual form on the loudspeaker. The spring-loaded connector (two included) guarantees simple, quick mounting in the ceiling. By default, a plastic protective cover is mounted on the back of the loudspeaker, but a fire dome, which is also EN54-24 certified, is available as well. If the loudspeaker will be used as specified by BS 5839-8, it is also possible to order and install an optional thermal fuse as well as a ceramic connector clamp.

Technical Data

Loading capacity Transformer power taps Sensitivity EN 54-24, 1 W / 1 m 6/3/1.5 W 88.9 dB Sensitivity EN 54-24, max 1 m 96.7 dB Transmission range 104 ... 17200 Hz 180° (H), 180° (V) -10 °C ... 55 °C Dispersion angle Ambient temperature white, similar to RAL 9010 Color Weight approx. 0.51 kg (Ø min.) 156 mm Ceiling opening Ø: 181.5 mm D: 66 mm Dimensions



Ready-to-install recessed ceiling loudspeaker

Accessories

582407.FD Fire dome (FE 130.1) for recessed ceiling loudspeaker Part No. 582407 581286 Ceramic clip and thermal fuse

582407.SAFE





EN54-24 approval pending

This novel EN54-24 certified recessed ceiling loudspeaker for metal ceilings (RAL 9010) visually blends into the ceiling due to its flat design. The SAFE variant has a ceramic connector clamp and thermal fuse mounted at the factory. The moisture-impregnated 5" broadband loudspeaker chassis is characterized by high efficiency. Adaptation to 6 W, 3 W or 1.5 W is implemented in the usual form on the loudspeaker. The spring-loaded connector (two included) guarantees simple, quick mounting in the ceiling. By default, a plastic protective cover is mounted on the back of the loudspeaker, but a fire dome, which is also EN54-24 certified, is available as well. This is also required to mount these SAFE in projects that require use in compliance with BS 5839-8.

Technical Data

Loading capacity 6 W 6/3/1.5 W Transformer power taps Sensitivity EN 54-24, 1 W / 1 m Sensitivity EN 54-24, max 1 m 88.9 dB 96.7 dB 104 ... 17200 Hz 180° (H), 180° (V) -10 °C ... 55 °C Transmission range Dispersion angle Ambient temperature Color white, similar to RAL 9010 Weight approx. 0.51 kg (Ø min.) 156 mm Ø: 181.5 mm D: 66 mm Ceiling opening Dimensions

Accessories

582407.FD Fire dome (FE 130.1)

582407.FD

Firedome for Ceiling Speaker Part No. 582407

Approval as per EN 54-24, 1438/CPD/0233

Fire dome (FE 130.1) for the 5" recessed ceiling loudspeaker (Part No. 582407) for increasing passive safety levels. This fire dome, together with the recessed ceiling loudspeaker above, is EN54-24 certified. The fire dome prevents chimney effect drafts through suspended ceilings in case of fire, should the speaker diaphragm burn through.

Technical Data

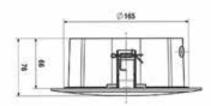
Color black approx. 0.3 kg Weight D: 70 mm **Dimensions**



Hot pot is linked to Part No. 582407, 582407. SAFE, certified according to EN 54-24.

582408





6 W 6.5" ceiling loudspeaker EN 54, metal

Approval as per EN 54-24, 1438/CPD/0233

With its flat forms, the type DL-E. 06-165/T-EN 54-24 is optically a good fit for the ceilings for which they were designed. The 6.5" broadband loudspeaker chassis, which is impregnated against humidity, distinguishes itself by way of its high degree of effectiveness. Typically, the 6 W, 3 W, or 1.5 W power setting can be selected. The spring latch (3 pieces) guarantees an uncomplicated and quick mounting onto the ceiling. In the standard version, a protective cover made out of a synthetic material is mounted to the back side of the loudspeaker, but a fire dome certified according to the EN 54 Part 24 standard is optionally available as well. If the loudspeaker is also meant to be used in accordance with BS 5839-8, it is possible to order the optional thermal fuse and a ceramic terminal, and to mount them (also certified in accordance with EN 54-24).

Technical Data

Rated Power Transformer power taps
Sensitivity EN 54-24, 1 W / 1 m
Sensitivity EN 54-24, max 1 m Transmission range Dispersion angle Ambient temperature Color Weight Cut-out size Dimensions Declaration of Performance

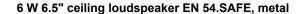
6 W 6/3/1.5 W 97.8 dB 105.3 dB 300 ... 19300 Hz (-10 dB) 180° @ 1kHz -10 °C ... 55 °C white, similar to RAL 9016 approx. 0.68 kg (Ø min.) 165 mm Ø: 199 mm D: 76 mm

Accessories

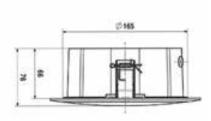
Optional: 582408.FD

Fire dome (FE 165.1) for ceiling loudspeaker Part No. 582408, 582408.

582408.SAFE







Approval as per EN 54-24, 1438/CPD/0233

With its flat form, these novel type DL-E 06-165/T-EN 54.SAFE is optically a good fit for the ceilings for which they were designed. The SAFE versions are equipped with a premounted ceramic terminal and a thermal fuse. The 6.5" broadband loudspeaker chassis, which is impregnated against humidity, distinguishes itself by way of its high degree of effectiveness. Typically, the 6 W, 3 W, or 1.5 W power setting. The spring latch (3 pieces) guarantees uncomplicated and quick mounting onto The ceiling. In the standard version, a protective cover made out of a synthetic material is mounted to the back side of the loudspeaker, but a fire dome certified according to the EN 54 Part 24 standard is optionally available as well. This is also necessary in order to mount this SAFE-type also in projects which require compliance with BS 5839-8.

Technical Data

Rated Power
Transformer power taps
Sensitivity EN 54-24, 1 W / 1 m
Sensitivity EN 54-24, max 1 m
Transmission range
Dispersion angle
Ambient temperature
Color
Weight
Cut-out size
Dimensions
Declaration of Performance

6 W 6/3/1.5 W 97.8 dB 105.3 dB 300 ... 19300 Hz (-10 dB) 180° @ 1kHz -10 °C ... 55 °C white, similar to RAL 9016 approx. 0.68 kg (Ø min.) 165 mm Ø: 199 mm D: 76 mm 012-13

Accessories

Optional:

582408.FD Fire dome (FE 165.1)

582408.FD





Approval as per EN 54-24, 1438/CPD/0233

Fire dome (FE 165.1) for the 6" ceiling loudspeaker (Part No. 582408) for increased passive safety. This fire dome, in combination with the aforementioned ceiling loudspeaker, is certified according to EN 54-24. The fire dome prevents the chimney suction effect with hanging ceilings in case of a fire, for instance after the blow-out of the loudspeaker membrane.

Technical Data

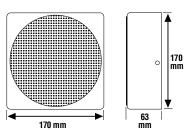
ColorblackWeightapprox. 0.39 kgDimensionsØ: 155 mm D: 87 mmDeclaration of Performance012-13

Hot pot is linked to Part No. 582408, 582408.SAFE, certified according to EN 54-24.

Wall-mounted Model Ceiling-mounted **Ball-proof** 582422 582422.10 Χ 582423 Χ Χ Χ 582424 Χ Χ Χ 582470 Χ Χ Χ 582426 Χ Х Χ 582428 Χ Χ Χ

582470





6 W 4" cabinet loudspeaker EN 54, metal

Approval as per EN 54-24, 0359/CPD/00174

The cabinet loudspeaker offers a broad frequency range and a high sound pressure level for an accurate and intelligible transmission of the evacuation messages, including an excellent sound reproduction. It is ideal for an even dispersion of sound in public and commercial buildings. Its low-profile, white color design blends easily with most interiors in locations such as hotels, schools, conference rooms, cinemas, amusement parks, factories, and trade fair halls. The driver unit is impregnated against moisture.

This cabinet loudspeaker complies with the BS 5859-8 standards, and is certified according to the EN 54-24 standard.


Technical Data

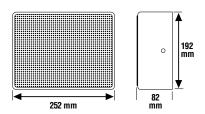
recillical Data
Rated Power
Transformer power taps
Rated impedance
Sensitivity EN 54-24, 1 W / 1 n
Sensitivity EN 54-24, max 1 m
Transmission range
Dispersion angle
Ambient temperature
Storage temperature
Air humidity
Material
Color
Weight
Dimensions
Declaration of Performance

 6 W $^{6/3}$ / 1,5 / 0,75 W 1,7 / 3,3 / 6,7 kΩ 91 dB 99 dB 300 ... 15000 Hz (-10 dB) 175° (H), 174° (V) @ 1 kHz $^{-25}$ °C ... 55 °C $^{-40}$ °C ... 70 °C $^{<95}$ % Metal white, similar to RAL 9003 approx. 1.56 kg L: 170 mm W: 170 mm D: 63 mm CPR-DoP-2013002

Delivery time on request

582420





Wall Surface Mount Speaker WA 06-165/T-EN54

Approval as per EN 54-24, 1438/CPD/0231

Wall surface mount speaker WA 06-165/T with high-quality 165 mm broadband loudspeaker chassis with softline design.

The wall surface mount speaker with high density, shock-resistant MDF wood hausing provides low resonance sound. It is very versatile in use, for example for providing PA services in government buildings, schools or hospitals. The proven spring-loaded snap lock on the back panel guarantees quick wall mounting.

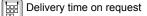
Technical Data

Loading capacity
Transformer power taps
Sensitivity EN 54-24, 1 W / 1 m
Sensitivity EN 54-24, max 1 m
Transmission range
Dispersion angle
Ambient temperature
Type of protection
Color
Weight
Dimensions

6 / 3 / 1,5 W 94.6 dB 102.4 dB 197 ... 21.900 Hz 180° (H), 180° (V) -20 °C ... 80 °C IP54 white, similar to RAL 9010 approx. 1.95 kg W: 252 mm H: 192 mm D: 82 mm

Features

• Ball-proof

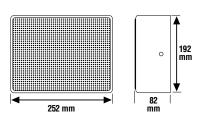


Cabinet Loudspeaker

582420.10

6 W cabinet loudspeaker, wooden, EN 54-24





Approval as per EN 54-24, 1438/CPD/0231

Wall surface mount speaker WA 06-165/T with high-quality 165 mm broadband loudspeaker chassis with softline design.

The wall surface mount speaker with high density, shock-resistant MDF wood hausing provides low resonance sound. It is very versatile in use, for example for providing PA services in government buildings, schools or hospitals. The proven spring-loaded snap lock on the back panel guarantees quick wall mounting.

6 W

IP54

6/3/1,5W 94.6 dB

17 ... 21.900 Hz 180° (H), 180° (V) -20 °C ... 80 °C

white, similar to RAL 9010

approx. 1.95 kg W: 252 mm H: 192 mm D: 82 mm

102.4 dB

Technical Data

Loading capacity Transformer power taps Sensitivity EN 54-24, 1 W / 1 m Sensitivity EN 54-24, max 1 m Transmission range Dispersion angle Ambient temperature Type of protection Color Weight

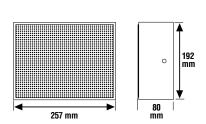
Dimensions

Delivery time on request

582421

Wall Surface mount Speaker WA 06-165/T Metal-EN54





Approval as per EN 54-24, 1438/CPD/0231

WA-06-165/T metal EN 54 is a vandal-proof wall-mounted loudspeaker designed entirely in metal with a maximum power of 6 W. It can be modified to 3 W or 1.5 W if required. Very good speech intelligibility is ensured by the 165 mm broadband chassis. The corrosion-resistant powder-coating (RAL 9010) ensures durable protection against environmental influences. The loudspeaker is equipped with an integrated ceramic clamp and thermal fuse. In addition, the loudspeaker chassis's are protected against the action of moisture.

Technical Data

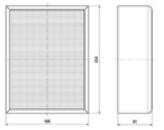
Loading capacity Transformer power taps Sensitivity EN 54-24, 1 W / 1 m Sensitivity EN 54-24, max 1 m Transmission range Dispersion angle Ambient temperature Color Weight Dimensions

6 W 6 / 3 / 1,5 W 94.6 dB 102.4 dB 170 ... 18.500 Hz 180° (H), 180° (V) -20 °C ... 80 °C white, similar to RAL 9010 approx. 2.04 kg W: 257 mm H: 192 mm D: 80 mm

2 x 6 W, 2 x 4" AB cabinet loudspeaker EN 54, MDF

582422





Features

Ball-proof

Approval as per EN 54-24, 1438/CPD/0230

The A/B line cabinet loudspeaker for voice alarm systems is certified in accordance with EN 54-24 and offers maximum safety for voice alarm projects.

The WA-AB 06-100/T-EN 54 V features two mutually independent chassis and two 100 V output transformers. It allows for cost-effective supply via two separate (A/B) lines. In the event of a failure of one line, the loudspeaker redundancy allows continued allert of the respective area. For every installation position, the presence of an A line as well as of a B line provides redundancy. The high density MDF wood enclosure (in white) ensures low-resonance sound quality. This version is ball impact resistant and suitable for wall or ceiling mounting. The IP 54 rating guarantees operational safety even under harsh environmental conditions. Both A/B-line loudspeakers respectively feature 2 integrated ceramic terminals and 2 thermal fuses. The chassis are impregnated against moisture.

Technical Data

Rated Power
Transformer power taps
Sensitivity EN 54-24, 1 W / 1 m
Sensitivity EN 54-24 max (double)
Sensitivity EN 54-24, max 1 m
Transmission range
Dispersion angle
Ambient temperature
Type of protection
Color
Weight
Dimensions
Declaration of Performance

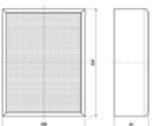
12 W
2 x 6 / 3 / 1,5 W
89.5 dB
92.6 dB
100.1 dB
97 dB
227 ... 14600 Hz (-10 dB)
180° (H), 160° (V) @ 1 kHz
-20°C ... 80°C
IP 54 (zertifiziert)
white, similar to RAL 9010
approx. 2.3 kg
W: 254 mm H: 195 mm D: 81 mm
008-13



Delivery time on request

582422.10





2 x 6 W, 2 x 4" AB cabinet loudspeaker EN 54, MDF

Authorized in compliance with EN 54-24, 1438/CPD/0230

The A/B line cabinet loudspeaker for speech alarm systems is certified in accordance with EN 54-24 and offers maximum safety for speech alarm projects.

The WA-AB 06-100/T-EN 54 V features two mutually independent chassis and two 100 V output transformers. It allows for cost-effective supply via two separate (A/B) lines. In the event of a failure of one line, the loudspeaker redundancy allows continued acoustic irradiation of the respective area. For every installation position, the presence of an A line as well as of a B line provides redundancy. The high density MDF wood enclosure (in white) ensures low-resonance sound quality. This version is exclusively intended for wall mounting. The IP 54 product standard guarantees operational safety even under harsh environmental conditions. Both A/B-line loudspeakers respectively feature 2 integrated ceramic terminals and 2 thermal fuses. The chassis are impregnated against moisture.

Technical Data

Rated Power

Transformer power taps
Sensitivity EN 54-24, 1 W / 1 m
Sensitivity EN 54 (double)
Sensitivity EN 54-24 max (double)
Sensitivity EN 54-24, max 1 m
Transmission range
Dispersion angle
Ambient temperature
Type of protection
Color
Weight
Dimensions
Declaration of Performance

12 W
2 x 6 / 3 / 1,5 W
89.5 dB
92.6 dB
100.1 dB
97 dB
227 ... 14600 Hz (-10 dB)
180° (H), 160° (V) @ 1 kHz
-20 ° C ... 80 ° C
IP 54 (zertifiziert)
white, similar to RAL 9010
approx. 2.3 kg
W: 254 mm H: 195 mm D: 81 mm
008-13

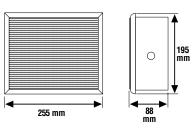


Cabinet Loudspeaker

582425

6 W 6.5" flush-mounted wall loudspeaker EN 54





Approval as per EN 54-24, 1438/CPD/0230

The white WU 06-165/T EN 54-24 was specifically developed for flush mount-installations. The stable rectangular in-wall loudspeaker with its stable sheet steel perforated grid cover also stands out due to its discrete softline appearance. It has a maximum output of 6 W, and can be adjusted to 3 W or 1.5 W, if necessary. Balanced sound dynamics are provided by a high-grade 165 mm broadband loudspeaker chassis. The loudspeaker is protected against dust and other forms of environmental impact by way of a synthetic shock-resistant ABS-flush mount enclosure in black. The loudspeaker features an integrated ceramic terminal block and a thermal fuse. Moreover, the loudspeaker chassis is impregnated against moisture.

Technical Data

Rated Power
Transformer power taps
Sensitivity EN 54-24, 1 W / 1 m
Sensitivity EN 54-24, max 1 m
Transmission range
Dispersion angle
Ambient temperature
Color
Weight
Dimensions
Declaration of Performance

6 W 6 / 3 / 1,5 W 91.6 dB 99.1 dB 93 ... 23500 Hz (-10 dB) 180° (H), 170° (V) @ 1 kHz -20 °C ... 80 °C white, similar to RAL 9010 approx. 1.4 kg W: 255 mm H: 195 mm D: 88 mm 009-13

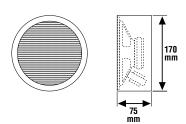


Delivery time on request

582423

10 W 6.5" round wall or ceiling surface mount loudspeaker, metal





Approval as per EN 54-24, 1438/CPD/0232

The loudspeaker DL-A 10-165/T-EN 54 for voice alarm made of powder-coated metal in white with high degree of efficiency and a high-quality 200 mm broadband loudspeaker chassis. DL-A 10-165/T-EN 54 can be installed on ceiling and walls, where recessed mounting is not possible. Flat and elegant design for unobtrusive installations provided with a metal back plate. The loudspeaker is equipped for highest security requirements with a ceramic terminal and a thermal fuse. The Chassis is protected against moisture by impregnation. The DL-A 10-165/T EN 54 offers a powerful sound besides the high safety standard.

Technical Data

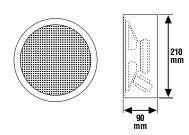
Rated Power
Transformer power taps
Sensitivity EN 54-24, 1 W / 1 m
Sensitivity EN 54-24, max 1 m
Transmission range
Dispersion angle
Ambient temperature
Color
Weight
Dimensions
Declaration of Performance

10 W 10 / 6 / 3 / 1,5 W 90.7 dB 100.7 dB 290 ... 23400 Hz (-10 dB) 180° @ 1 kHz -20 ° C ... 80 ° C white, similar to RAL 9010 approx. 1.3 kg Ø: 170 mm D: 75 mm 004-13



582424





10 W 8" round wall or ceiling surface mount loudspeaker, metal

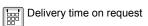
Approval as per EN 54-24, 1438/CPD/0232

The loudspeaker DL-A 10-200/T-EN 54 for voice alarm made of powder-coated metal in white with high degree of efficiency and a high-quality 200 mm broadband loudspeaker chassis. The DL-A 10-200/T EN 54 can be mounted onto ceilings and walls when recessed mounting is not possible. Flat and elegant design for unobtrusive installations provided with a metal back plate. The loudspeaker features a ceramic terminal and a thermal fuse in order to meet the highest safety requirements. The chassis is impregnated against moisture. Apart from a very high safety standard, the DL-A 10-200/T EN 54-24 also features a powerful sound.

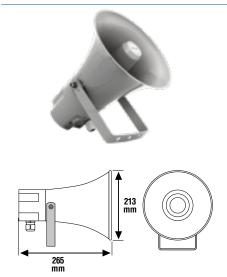
Technical Data

Rated Power
Transformer power taps
Sensitivity EN 54-24, 1 W / 1 m
Sensitivity EN 54-24, max 1 m
Transmission range
Dispersion angle
Ambient temperature
Color
Weight
Dimensions
Declaration of Performance

10 W 10 / 6 / 3 / 1,5 W 92.5 dB 102 dB 275 ... 19100 Hz (-10 dB) 180° @ 1 kHz -20°C ... 80°C white, similar to RAL 9010 approx. 1.69 kg Ø: 208 mm D: 89.5 mm 004-13



15 W horn loudspeaker EN 54, ABS



Approval as per EN 54-24, 0359/CPD/00456

The horn loudspeaker offers a high sound pressure and long-lasting weather resistance, ideal for use in industrial projects. The IP 66 high protection class guarantees operational safety even under the most difficult conditions. The loudspeaker is also equipped with a ceramic terminal block and a thermal fuse for increased safety. The shock-resistant ABS enclosure according to UL94V0 ensures long-lasting stability. A U-shaped non-corrosive universal bracket is enclosed for flexible mounting. The cable connection is done without need for an additional junction box. The flexible power adjustment can be easily done with the rotary switch on the back side of the loudspeaker. The loudspeaker is also suitable for outdoors use. The loudspeaker complies with standard BS 5859 Part 8, and is certified in accordance with EN 54 Part 24.

Technical Data

Rated Power
Transformer power taps
Rated impedance
Sensitivity EN 54-24, 1 W / 1 m
Sensitivity EN 54-24, max 1 m
Transmission range
Dispersion angle
Ambient temperature
Storage temperature
Type of protection
Material
Color
Weight
Dimensions

Declaration of Performance

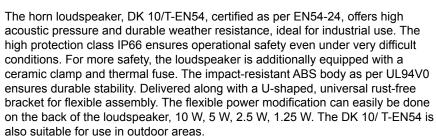
15 W
15 / 10 / 5 W
0.667 / 1 / 2 kΩ
105 dB
117 dB
300 ... 16000 Hz (-10 dB)
124° (H) / 143° (V) @ 1 kHz
-25° C ... 55° C
-40° C ... 70° C
IP 66
ABS
light grey, similar to RAL 7035
approx. 2.05 kg
Ø: 213 mm D: 265 mm
CPR-DoP-2014005

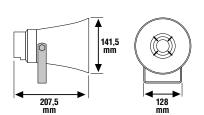
582430

Horn Loudspeaker DK 10/T EN54



Approval as per EN 54-24, 1438/CPD/00242





Technical Data

Loading capacity
Transformer power taps
Sensitivity EN 54-24, 1 W / 1 m
Sensitivity EN 54-24, max 1 m
Transmission range
Dispersion angle
Ambient temperature
Type of protection
Color
Weight
Dimensions

10 W
10 5/2.5/1.25 W (20)
98 dB
108 dB
569 ... 7.000 Hz
140° (H), 140° (V)
-20°C ... 90°C
IP66
gray, similar to RAL 7035
approx. 1.81 kg
Ø: 142 mm D: 210 mm

Horn Loudspeaker DK 15/T EN54



Approval as per EN 54-24, 1438/CPD/0242

The horn loudspeaker, DK 15/T-EN54, certified as per EN54-24, offers high acoustic pressure and durable weather resistance, ideal for industrial use. The high protection class IP66 ensures operational safety even under very difficult conditions. For more safety, the loudspeaker is additionally equipped with a ceramic clamp and thermal fuse. The impact-resistant ABS body as per UL94V0 ensures durable stability. Delivered along with a U-shaped, universal rust-free bracket for flexible assembly. The flexible power modification can easily be done on the back of the loudspeaker, 15 W, 7.5 W, 3.75 W, 1.87 W. The DK 15/T-EN54 is also suitable for use in outdoor areas.

Technical Data

Loading capacity Transformer power taps Sensitivity EN 54-24, 1 W / 1 m Sensitivity EN 54-24, max 1 m Transmission range Dispersion angle Ambient temperature Type of protection Color Weight

15 W 15/7.5/3.75/1.87 W (20) 100.5 dB 112.3 dB 677 ... 5.400 Hz 110° (H), 110° (V) -20 °C ... 90 °C IP66 gray, similar to RAL 7035

approx. 2.1 kg Ø: 209 mm D: 273 mm

Dimensions

Delivery time on request

582432

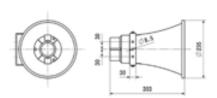
582431

30 W horn loudspeaker EN 54, ABS



Approval as per EN 54-24, 1438/CPD/0242

The horn loudspeaker DK 30/T-EN 54 certified in accordance to EN 54-24 offers a high sound pressure and weather resistance, ideal for industrial use. The high protection class IP 66 guarantees operating reliability even under difficult environmental conditions. For increased protection, the loudspeaker is equipped with built in ceramic terminal and a thermal fuse. The impact resistant ABS housing following UL94V0 guarantees long lasting stability. A U shaped, stainless universal holder is included for a flexible mounting. The flexible power adjustment can be easily done on the back side of the loudspeaker, 30 W, 20 W, 10 W, 5 W. The DK 30/T-EN 54 is also suitable for using in outdoor areas.



Technical Data

Rated Power Transformer power taps
Sensitivity EN 54-24, 1 W / 1 m
Sensitivity EN 54-24, max 1 m Transmission range Dispersion angle Ambient temperature Type of protection Weight Dimensions **Declaration of Performance**

30 W 30 / 20 / 10 / 5 W 91.9 dB 124 dB 592 ... 6900 Hz (-10 dB) 110° @ 1 kHz -20°C ... 90°C IP 66 (zertifiziert) gray, similar to RAL 7035 approx. 2.3 kg Ø: 235 mm D: 303 mm 003-13

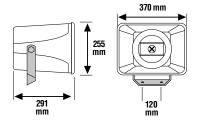


Incl. premounted 1.0 m cable and an IP 65 distribution box



30 W 2-way horn loudspeaker EN 54, ABS





Approval as per EN 54-24, 1438/CPD/0242

The 2-way music horn DK-MH 30/T plus-EN 54 with impact-resistant ABS housing in light gray (similar to RAL 7035) and protection class IP 66, complements the series of horn loudspeaker for voice alarm. For more safety, it is also equipped with ceramic terminal and thermal fuse. An enormous sound pressure and a convincing music quality, likewise as simple and flexible installation with stainless aluminum universal mount. The flexible power adjustment can be easily done on the back side of the loudspeaker, 30 W, 15 W, 7,5 W, 3,75 W. The DK MH30/T plus-EN 54 is also suitable for using in outdoor areas.

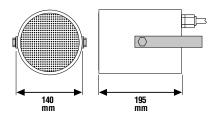
Technical Data

Rated Power
Transformer power taps
Sensitivity EN 54-24, 1 W / 1 m
Sensitivity EN 54-24, max 1 m
Transmission range
Dispersion angle
Ambient temperature
Color
Weight
Dimensions
Declaration of Performance

30 W 30 / 15 / 7,5 / 3,75 W 90.4 dB 104.8 dB 237 ... 21100 Hz (-10 dB) 60° (H), 99° (V) @ 1 kHz -20 °C ... 90 °C white, similar to RAL 9010 approx. 4.5 kg W: 370 mm H: 255 mm D: 291 mm 003-13

582473





10 W unidirectional sound projector EN 54, metal

Approval as per EN 54-24, 0359/CPD/0172

This unidirectional 10 W sound projector features a broad frequency response and a high degree of efficiency. Its IP 65 protection class guarantees universal applicability indoors as well as outdoors.

Its modern design and its excellent sound quality make this sound projector eminently suitable for use in hotels, shopping malls, airports, railway platforms, etc.

The mounted thermal fuse as well as the ceramic terminal enable application in compliance with BS5839 Part 8.

Technical Data

Rated Power Transformer power taps
Sensitivity EN 54-24, 1 W / 1 m
Sensitivity EN 54-24, max 1 m Transmission range Dispersion angle Ambient temperature Type of protection Color Weight Dimensions Declaration of Performance

10 W 10 / 5 / 2,5 / 1,25 W 10 / 5 / 2,5 / 1,25 W 89 dB 99 dB 150 ... 20000 Hz (-10 dB) 214° (H), 219° (V) @ 1 kHz -25 ° C ... 55 ° C IP 65 white, similar to RAL 9003 approx. 2.62 kg Ø: 140 mm D: 195 mm CPR-DoP-2014002



Pre-mounted fire-resistant, 6-core connection cable, length 0.90 m Including bracket and mounted at housing (please mounted at housing instructions)!



Delivery time on request

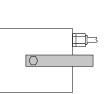
582474

140









195 mm

Approval as per EN 54-24, 0359/CPD/0172

This unidirectional 20 W sound projector features a broad frequency response and a high degree of efficiency. Its IP 65 protection class guarantees universal applicability indoors as well as

Its modern design and its excellent sound quality make this sound projector eminently suitable for use in hotels, shopping malls, airports, railway platforms, etc.

The mounted thermal fuse as well as the ceramic terminal enable application in compliance with BS5839 Part 8.

Technical Data

Rated Power Transformer power taps Sensitivity EN 54-24, 1 W / 1 m Sensitivity EN 54-24, max 1 m Transmission range Dispersion angle Ambient temperature Type of protection Color Weight Dimensions Declaration of Performance

20 W 20 / 10 / 5 / 2,5 W 89 dB 102.5 dB 150 ... 20000 Hz (-10 dB) 214° (H), 219° (V) @ 1 kHz -25°C ... 55°C IP 65 white, similar to RAL 9003 approx. 2.65 kg Ø: 140 mm D: 195 mm CPR-DoP-2014002

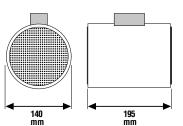


Pre-mounted fire-resistant, 6-core connection cable, length 0.90 m



20 W bidirectional sound projector EN 54, metal





Approval as per EN 54-24, 0359/CPD/0172

This bidirectional 20 W sound projector features a broad frequency response and a high degree of efficiency. Its IP 65 protection class guarantees universal applicability indoors as well as outdoors. Its modern design and its excellent sound quality make this sound projector eminently suitable for use in hotels, shopping malls, airports, railway platforms, etc.

The mounted thermal fuse as well as the ceramic terminal enable application in compliance with BS5839 Part 8.

Technical Data

Rated Power
Transformer power taps
Sensitivity EN 54-24, 1 W / 1 m
Sensitivity EN 54-24, max 1 m
Transmission range
Dispersion angle
Ambient temperature
Type of protection
Color
Weight
Dimensions
Declaration of Performance

20 W
20 / 10 / 5 / 2,5 W
87 dB
100 dB
150 ... 20000 Hz (-10 dB)
214° (H), 219° (V) @ 1 kHz
-25 ° C ... 55 ° C
IP 65
white, similar to RAL 9003
approx. 3.23 kg
©: 140 mm D: 195 mm
CPR-Dop-2014002




Pre-mounted fire-resistant, 6-core connection cable, length 0.90 m Including bracket mounted at housing (please refer to installation instructions)!



Delivery time on request

582441

Sound Projector DA-S 20-130/T EN54



Approval as per EN 54-24, 1438/CPD/0234

The DA-S 20-130/T-EN54 sound projector with a 130-mm broadband loudspeaker chassis has high stability, is high-performance and certified as per EN54-24. Due to its good speech intelligibility, this sound projector is especially suitable for applications in corridors and work floors. Equipped with ceramic clamps and thermal fuse, the sound projectors meet the highest safety requirements. The sound projector has a maximum power of 20 W and can also be modified to 15 W, 10 W and 5 W. The chassis's of the sound projectors are best protected against humidity due to their special construction choice of material and production details. The DA-S sound projector with IP65 are completely made of robust aluminum and additionally plastic-coated with RAL 9010. Corrosion can thus not occur. Optionally, you can get a mast bracket (Part No. 581281) for the DA-S 20-130/T-EN54 for a mast diameter of about 200 mm.

Technical Data

Loading capacity
Transformer power taps
Sensitivity EN 54-24, 1 W / 1 m
Sensitivity EN 54-24, max 1 m
Transmission range
Dispersion angle
Ambient temperature
Type of protection
Color
Weight
Dimensions
CE certificate

20 W
20 / 15 / 10 / 5 W
92.1 dB
105.4 dB
800 ... 16.700 Hz
360° (H), 360° (V)
-20 °C ... 90 °C
IP65
white, similar to RAL 9010
approx. 2.52 kg
Ø: 150 mm D: 183 mm
1438-CPD-0234



Approval as per EN 54-24, 1438/CPD/0325

The compact DL-K 16-130/T-EN 54 is equipped with a corrosion-resistant 130 mm full range speaker chassis with ceramic terminal and thermal fuse. The 16 W high ball speaker certified to EN 54-24 with ABS housing (UL94 HB) offers a high sound pressure level and a balanced frequency response.

Technical Data

16 W
16 / 8 / 4 W
85 dB
97 dB
130 13300 Hz (-10 dB)
196° @ 1kHz ` ´
-20 °C 80 °C
IP 35
white, similar to RAL 9010
approx. 1.5 kg
Ø: 185 mm D: 157 mm
005-13



Pre-mounted, 5-core connection cable, length 4,50 m Including canopy



Delivery time on request.

582461





Approval as per EN 54-24, 1438/CPD/0325

The DL-54 K 20-165/T-EN with an impact-resistant, UV-resistant ABS-housing in white (UL94 V0) features a corrosion-resistant 165-mm broadband loudspeaker chassis with ceramic terminal and thermal fuse. The spherical loudspeaker certified according to EN 54-24 meets the highest safety requirements of IP 35 (IEC 529). The power setting of DL-K 20-165 / T can be easily adjusted by turning the screw at the top of the ball. The low-resistance mode is also possible.

Technical Data

Rated Power	20 W
Transformer power taps	20 / 10 / 5 / 2,5 W
Sensitivity EN 54-24, 1 W / 1 m	91.5 dB
Sensitivity EN 54-24, max 1 m	104.5 dB
Transmission range	128 17900 Hz (-10 dB)
Dispersion angle	163° @ 1 kHz ` ´
Ambient temperature	-20 °C 80 °C
Type of protection	IP 35
Color	white, similar to RAL 9010
Weight	approx. 2.2 kg
Dimensions	Ø: 260 mm D: 245 mm
Declaration of Performance	005-13

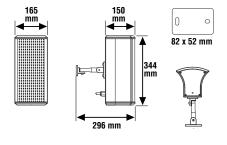


Pre-mounted, 5-core connection cable, length 4,50 m Including canopy



20 W column loudspeaker EN 54, metal





Approval as per EN 54-24, 0359/CPD/00456

The 20 W column loudspeaker has a broad frequency range and a high sound pressure level. This guarantees an accurate and intelligible transmission of the evacuation message, as well as excellent sound reproduction. It can be used indoors as well as outdoors, in dry as well as in humid surroundings. Due to its flat design and the white coating, the loudspeaker can be easily integrated in hotels, conference rooms, cinemas, factories, trade fair halls and other buildings. The loudspeaker complies with standard BS 5859 Part 8, and is certified in accordance with EN 54 Part 24.

Technical Data

Rated Power Transformer power taps Rated impedance
Sensitivity EN 54-24, 1 W / 1 m
Sensitivity EN 54-24, max 1 m
Transmission range Dispersion angle Ambient temperature Storage temperature Air humidity Type of protection Material Color Weight Dimensions Declaration of Performance

20 W 20 / 10 / 5 / 2.5 W 0,5/1/2/4 kΩ 91 dB 104 dB 104 dB 300 ... 15000 Hz (-10 dB) 146° (H) / 87° (V) @ 1 kHz -25° C ... 55° C -40° C ... 70° C < 95 % IP 66 Aluminum white, similar to RAL 9003 approx. 3.75 kg W: 165 mm H: 344 mm D: 150 mm CPR-DoP-2014003




Wall mount included

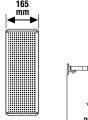


Delivery time on request.

582477

40 W column oudspeaker EN 54, metal







Approval as per EN 54-24, 0359/CPD/00455

The 40 W column loudspeaker has a broad frequency range and a high acoustic pressure level. This guarantees an accurate and intelligible transmission of the evacuation message, as well as excellent sound reproduction. It can be used indoors as well as outdoors, in dry as well as in humid surroundings. Due to its flat design and the white coating, the loudspeaker can be easily integrated in hotels, conference rooms, cinemas, factories, trade fair halls and other buildings. The loudspeaker complies with standard BS 5859 Part 8, and is certified in accordance with EN 54 Part 24.

Technical Data


Rated Power Transformer power taps Rated impedance Sensitivity EN 54-24, 1 W / 1 m Sensitivity EN 54-24, max 1 m Transmission range Dispersion angle Ambient temperature Storage temperature Air humidity Type of protection Material Color Weight Dimensions Declaration of Performance

40 W 40 / 20 / 10 / 5 W 0,25 / 0,5 / 1 / 2 kΩ 94 dB 110 dB 300 ... 15000 Hz (-10 dB) 147° (H) / 48° (V) @ 1 kHz -25° C ... 55° C -40° C ... 70° C < 95 % IP 66 Aluminum white, similar to RAL 9003 approx. 5.75 kg W: 165 mm H: 568 mm D: 150 mm CPR-DoP-2014003



Wall mount included






Standard Loudspeaker

Ceiling Loudspeaker	82
Wall Surface Mounted Loudspeaker	83-84
Sound Projector	85
Spherical Loudspeaker	85
Horn Loudspeaker	86
Music Cabinet Loudspeaker	87
Accessories	87

Standard Loudspeaker

Ceiling Loudspeaker

581263



6 W 5" ceiling loudspeaker, metal

The cost-effective ceiling loudspeaker features an excellent sound reproduction and an esthetically appealing design. It is versatile and distinguishes itself by its high sound pressure and its broad frequency range. It features 6 W Dual Cone driver unit and a back-mounted 100 V transformer. The loudspeaker is CE and RoHS compliant.

Technical Data

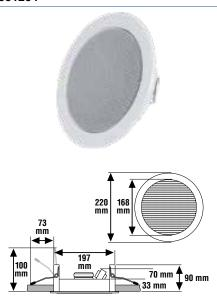
Rated Power
Transformer power taps
Rated impedance
SPL 1 W / 1 m
Transmission range
Dispersion angle
Ambient temperature
Storage temperature
Air humidity
Material
Color
Weight
Cut-out size
Dimensions

6 W 6/3/1,5 W 1,7/3,3/6,7 kΩ 90 dB 120 ... 20000 Hz (-10 dB) 160° -25 °C ... 55 °C -40 °C ... 70 °C <95 % Metal white, similar to RAL 9003 approx. 0.71 kg $(\not O$ min.) 150 mm $\not O$: 180 mm $\not O$: 180 mm $\not O$: 150 mm



Delivery time on request.

581254



Ceiling Loudspeaker EDL 06-165/T

The metal bayonet recessed ceiling loudspeaker with a 165 mm broadband loudspeaker chassis and high efficacy offers excellent sound for all applications. Spring-loaded snap lock with cranked leg spring, clamping strength and shorter tension interval facilitate fast and simple mounting. Flush installation is thus possible with suspended ceilings.

Technical Data

Loading capacity

Transformer power taps

SPL Pmax / 1 m

SPL 1 W / 1 m

Transmission range

Dispersion angle

Color

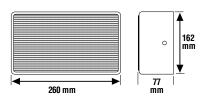
White, similar to RAL 9010

Weight approx. 1.3 kg
Dimensions Ø: 220 mm D: 100 mm

Accessories

581255 Fire dome (EF 165) for recessed ceiling loudspeakers Part No. 581254





6 W cabinet loudspeaker, ABS

The loudspeaker has a shallow installation height. Its elegant design makes it suited for applications in various environments, such as shopping centers, education institutions, office buildings, hotels, and restaurants.

The loudspeaker features a high-grade loudspeaker chassis, which provides an extraordinary audio output and guarantees long-term durability. The quick and simple installation saves time and costs. The loudspeaker is CE and RoHS compliant.

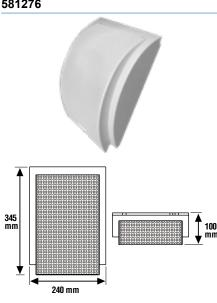
Technical Data

Rated Power	6 W
Transformer power taps	6/3W
Rated impedance	1,7 / 3,3 kΩ
SPL 1 W / 1 m	90 dB
Transmission range	200 20000 Hz (-10 dB)
Dispersion angle	120°
Ambient temperature	-25 °C 55 °C
Storage temperature	-40 °C 70 °C
Air humidity	< 95 %
Material	ABS
Color	white, similar to RAL 9010
Weight	approx. 1 kg
Dimensions	W: 260 mm H: 162 mm D: 77 mm



Delivery time on request.

581276



10 W cabinet loudspeaker, ABS

The Cabinet loudspeaker is suitable for various applications, such as shopping centers, supermarkets, educational institutions, office buildings, hotels, and restaurants. It stands out due to its high sound pressure and its wide frequency rang, and offers excellent voice and music reproduction. Available output settings are 5 W and 10 W. A spring terminal on the back side makes cable connection easier. The elegant design in shock-resistant ABS material is kept in discrete white. The loudspeaker features an extraordinary bass response.

The loudspeaker is CE and RoHS compliant.

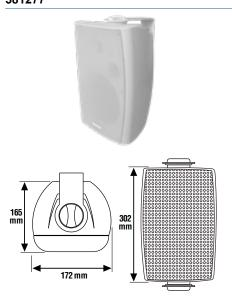
Technical Data

Rated Power Transformer power taps Rated impedance SPL 1 W / 1 m	10 W 10 / 5 W 1 / 2 kΩ 92 dB
Transmission range Dispersion angle Ambient temperature Storage temperature Air humidity Material Color Weight Dimensions	150 17000 Hz (-10 dB) 170° -25 °C 55 °C -40 °C 70 °C < 95 % ABS white, similar to RAL 9003 approx. 1.6 kg W: 345 mm H: 240 mm D: 100 mm



Delivery time on request.

581277



40 W cabinet loudspeaker, ABS

The Cabinet loudspeaker is very well capable of reproducing background music. Spring clips on the back side make a simple installation possible. The loudspeaker is ideal for use in bars, restaurants, shopping centers, video stores, conference rooms, office buildings, trade fair halls, gyms, presentation rooms, etc. The adjustable brackets allow for the flexible positioning of the loudspeaker.

The loudspeaker is CE and RoHS compliant.

Technical Data

reciliicai Data	
Rated Power	40 W
Transformer power taps	40 / 20 / 10 W
Rated impedance	0,25 / 0,5 / 1 kΩ
SPL 1 W / 1 m	84 dB
Transmission range	100 20000 Hz (-10 dB)
Dispersion angle	160°
Ambient temperature	-25 °C 55 °C
Storage temperature	-40 °C 70 °C
Air humidity	< 95 %
Material	ABS
Color	white, similar to RAL 9003
Weight	approx. 3.2 kg
Dimensions	W: 302 mm H: 172 mm D: 165 mm



Standard Loudspeaker

Wall Surface Mounted Speaker

581228

Wall surface mount speaker i Speak 6

Plastic wall speaker with integrated 100 V transformer. The loudspeaker is designed to be easily mounted on any flat surface.

6 W 6 W - 3 W

99 dB

Technical Data

Color

Loading capacity Transformer power taps SPL Pmax / 1 m SPL 1 W / 1 m Transmission range Dispersion angle Material

92 dB 130 ... 17000 Hz 180° (H) x 140° (V) ABS plastic housing / steel white, similar to RAL 9018 approx. 1 kg W: 166 mm H: 267 mm D: 80 mm

Weight

Dimensions

581252





Wall Surface Mount Speaker EWA06-165/T, white

Wall surface-mount speaker EWA 06-165/T with high-quality 165 mm broadband loudspeaker chassis with softline design.

The wall surface-mount speaker with high density MDF wood casing for low resonance sound is very versatile in use, for example for providing PA services in government buildings, schools or hospitals. The proven spring-loaded snap lock on the back panel guarantees quick wall mounting.

Technical Data

Dimensions

Loading capacity Transformer power taps SPL Pmax / 1 m SPL 1 W / 1 m Transmission range Dispersion angle Color Weight

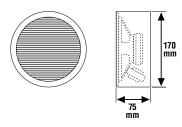
6 W 6/3/1,5W 106.4 dB 98.6 dB 197 ... 21.900 Hz 180°

white, similar to RAL 9010

approx. 1.7 kg W: 254 mm H: 195 mm D: 81 mm

581257





Wall/Ceiling Loudspeaker Round EDL A 10-165/T

Surface mount loudspeaker made of powder-coated metal in white with high efficacy and a high-quality 165 mm broad band loudspeaker chassis.

The EDL-A 10-165/T can be installed on ceilings and walls where flush mounting is not possible. Flat and elegant design for unobtrusive installations which can be realized without bothersome "extruding lips" thanks to the hidden mounting

Technical Data

Loading capacity Transformer power taps SPL Pmax / 1 m SPL 1 W / 1 m Transmission range Dispersion angle Color Weight Dimensions

10 / 6 / 3 / 1,5 W 112.2 dB 102.2 dB 290 ... 23.400 Hz

white, similar to RAL 9010 approx. 1.23 kg Ø: 170 mm D: 75 mm



Delivery time on request

Features

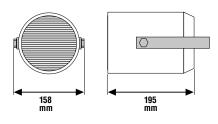
· Vandal-proof

Standard Loudspeaker

Sound Projector

581258





20 W unidirectional sound projector, ABS

Due to its high-quality ABS enclosure and its special mechanical design, this sound projector can be used in places where air humidity and temperatures are high. With its broad frequency range and high sound pressure level, this loudspeaker is eminently suitable for use in train stations, shopping centers, warehouses, etc.

20 W 20 / 10 / 5 W 92 dB

The sound projector is CE and RoHS compliant.

Technical Data

Rated Power Transformer power taps SPL 1 W / 1 m Transmission range Dispersion angle Ambient temperature
Storage temperature
Type of protection
Color
Weight

Dimensions

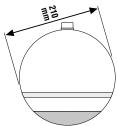
92 uB 140 ... 20000 Hz (-10 dB) 150° -20 °C ... 90 °C -40 °C ... 70 °C IP 55 white, similar to RAL 9003 approx. 1.56 kg Ø: 138 mm D: 201 mm

Delivery time on request.

Spherical Loudspeaker

581215





20 W spherical loudspeaker, metal

Spherical loudspeaker with real surround sound. A 360° horizontal and 160° vertical sound emission results in almost total coverage. Excellent emission, a steady frequency response and good efficiency make this loudspeaker the answer to many acoustics problems.

Ideal for fitting large areas for sound, such as warehouses, entrance halls or factories. Can be used for both voice as well as music.

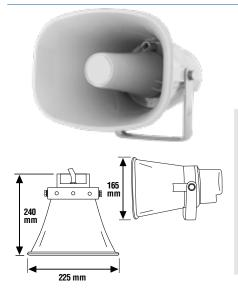
Technical Data

Rated Power Transformer power taps SPL 1 W / 1 m SPL Pmax / 1 m Transmission range Dispersion angle Color Weight Connection lead

20 W 20 / 10 / 5 W 89.6 dB 101.6 dB 130 ... 13300 Hz (-10 dB) 160°

white approx. 1.46 kg max. 2 m Ø: 185 mm

Dimensions



15 W horn loudspeaker, ABS

The horn loudspeaker distinguishes itself by its high IP rating and reliability. The enclosure consists of robust and fire-resistant ABS with very low weight. With its esthetic and elegant design, the loudspeaker is suitable for application in a variety of locations, such as in train stations, ports, police stations, traffic junctions, etc. The horn loudspeaker features robust adjustable mounting brackets for precise dispersion of sound.


The loudspeaker is CE and RoHS compliant.

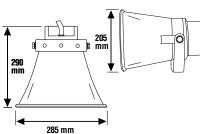
Technical Data

Rated Power	15 W
Transformer power taps	15 / 7,5 W
Rated impedance	0,67 / 1,3 kΩ
SPL 1 W / 1 m	103 dB
Transmission range	350 8000 Hz (-10 dB)
Dispersion angle	140°
Ambient temperature	-25 °C 55 °C
Storage temperature	-40 °C 70 °C
Air humidity	< 95 %
Type of protection	IP 66
Material	ABS
Color	white, similar to RAL 9003
Weight	approx. 1.56 kg
Dimensions	W: 240 mm H: 225 mm D: 165 mm

Delivery time on request.

581272





30 W horn loudspeaker, ABS

The horn loudspeaker distinguishes itself by its high IP rating and reliability. The enclosure consists of robust and fire-resistant ABS with very low weight. With its esthetic and elegant design, the loudspeaker is suitable for application in a variety of locations, such as in train stations, ports, police stations, traffic junctions, etc. The horn loudspeaker features robust adjustable mounting brackets for precise dispersion of sound.

The loudspeaker is CE and RoHS compliant.

Technical Data

Rated Power Transformer power taps Rated impedance SPL 1 W / 1 m Transmission range Dispersion angle Ambient temperature Storage temperature Air humidity
Type of protection
Material Color Weight Dimensions

30 W 30 / 15 W 0,33 / 0,67 kΩ 104 dB 300 ... 10000 Hz (-10 dB) -25 °C -40 °C < 95 % IP 66 ABS white, similar to RAL 9003

approx. 2.1 kg W: 290 mm H: 285 mm D: 205 mm

Loudspeaker Box VIVA-3 302 WT, 15 W, white

2-way encased loudspeaker with wall-mounting bracket and integrated 100 V transformer. The VIVA-3 series is perfectly suitable for background music. The 80 mm Mica Cone Rubber Edge Woofer, the 13 mm Mylar Dome Tweeter and the U-shaped wall-mounting bracket (included) contribute to the unbelievable popularity of this series among all of our customers. It also is equipped with a rotating logo which self-adjusts according to the mounting position.

Technical Data

Loading capacity

15 W 15 W – 7.5 W – 3 W – 8 Ohm Transformer power taps SPL Pmax / 1 m

102 dB SPL 1 W / 1 m 87 dB

Transmission range Dispersion angle

150 ... 20000 Hz 170° (H), 180° (V) ABS plastic housing, stainless steel U bracket & Material

hardware Color white Weight approx. 1.5 kg

Delivery time on request

Standard Loudspeaker Accessories


581286

Ceramic terminal and thermal fuse

A 3-pin ceramic terminal and a thermal fuse (trigger temperature 240 °C) provide the necessary protection to prevent a short circuit of the loudspeaker in case of fire and prevent further damage.



Notes







Volume Regulators

Volume Regulators

Volume Regulators

581238

Flush mounted volume controller, 5 W



Flushmounted Volume Controller 5 watts, with compulsory relay (24 V DC).

581239

Flush mounted volume controller, 30 W



Flushmounted Volume Controller 30 watts, with compulsory relay (24 V DC).

581240

Flush mounted volume controller, 60 W



Flushmounted Volume Controller 60 watts, with compulsory relay (24 V DC).



Passive Beam Steering Systems	LEN-20	92
	LEN-60	93
	LEN-100	94
	LEN-150	95
	LEN_220	96

582650.B

NEW M 6 Gewinde 85 M 6 thread 130

Linea LEN-20 EN 54-24, black

Passive 100 V loudspeaker, with weatherproof aluminium housing, designed for use with voice alarm systems - certified according to EN 54-24, Type B, equipped with two high-quality 4" drivers with treated cones for optimum efficiency in speech and voice alarms.

Technical Data

104 dB 130° (H) x 60° (V) nominal; 360° (H) x 360° (V) @ 500 Hz; SPL Pmax / 1 m Dispersion angle 190° (H) x 120° (V) @ 1000 Hz; 120° (H) x 60° (V) @ 2000

Hz; 95° (H) x 30° (V) @ 4000 Hz weatherproof aluminium housing, powder coated, steel

bracings black, similar to RAL 9005, powder-coated approx. 3 kg W: 130 mm H: 230 mm D: 120 mm

Color Weight Dimensions

Housing

Accessories Wall mount WAL-03, black 582613.B

Features

- EN 54-24 certified, 100 V loudspeaker for use with voice alarm systems
- suitable for both indoor and outdoor use
- · exceptionally even sound dispersion
- SIDE LOBE FREE passive realization
- equipped with high performance speakers
- · excellent speech intelligibility and sound quality
- a long reach
- weatherproof without requiring additional protection (protection class IP54 in accordance with IEC 529 / EN 60529)
- ball impact resistant front grille made from galvanised sheet steel
- · ultra-compact, low weight

582650.W



Linea LEN-20 EN 54-24, white

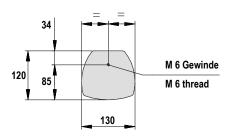
Same as 582650.B, but white.

Technical Data

Color white, similar to RAL 9016, powder-coated

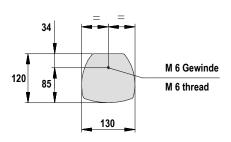
Accessories

Wall mount WAL-03, white 582613.W



582652.B

NEW



Linea LEN-60 EN 54-24, black

Passive 100 V loudspeaker, with weatherproof aluminium housing, designed for use with voice alarm systems - certified according to EN 54-24, Type B, equipped with two high-quality 4" drivers with treated cones for optimum efficiency in speech and voice alarms.

Technical Data

SPL Pmax / 1 m Dispersion angle 112 dB

130° (H) x 25° (V) nominal; 360° (H) x 90° (V) @500 Hz; 190° (H) x 40° (V) @ 1000 Hz; 120° (H) x 25° (V) @ 2000

Hz; 95° (H) x 13° (V) @ 4000 Hz weatherproof aluminium housing, powder coated, steel

bracings black, similar to RAL 9005, powder-coated approx. 7.5 kg W: 130 mm H: 640 mm D: 120 mm Color Weight Dimensions

Accessories

Housing

582614.B Wall mount WLX-100, black

Features

- EN 54-24 certified, 100 V loudspeaker for use with voice alarm systems
- suitable for both indoor and outdoor use
- exceptionally even sound dispersion
- SIDE LOBE FREE passive realization
- equipped with high performance speakers
- excellent speech intelligibility and sound quality
- a long reach
- weatherproof without requiring additional protection (protection class IP54 in accordance with IEC 529 /
- ball impact resistant front grille made from galvanised sheet steel

582652.W

Linea LEN-60 EN 54-24, white

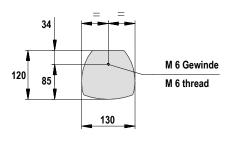
Same as 582652.B, but white.

Technical Data

Color white, similar to RAL 9016, powder-coated

Accessories

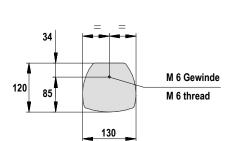
582614.W Wall mount WLX-100, white



582654.B

Linea LEN-100 EN 54-24, black

NEW



Passive 100 V loudspeaker, with weatherproof aluminium housing, designed for use with voice alarm systems - certified according to EN 54-24, Type B, equipped with two high-quality 4" drivers with treated cones for optimum efficiency in speech and voice alarms.

Technical Data

114 dB

SPL Pmax / 1 m Dispersion angle 130° (H) x 15° (V) nominal; 360° (H) x 55° (V) @500 Hz; 190° (H) x 25° (V) @ 1000 Hz; 120° (H) x 15° (V) @ 2000

Hz; 95° (H) x 8° (V) @ 4000 Hz weatherproof aluminium housing, powder coated, steel

bracings black, similar to RAL 9005, powder-coated approx. 9.5 kg W: 130 mm H: 990 mm D: 120 mm

Accessories 582614.B

Color Weight Dimensions

Housing

Wall mount WLX-100, black

Features

- EN 54-24 certified, 100 V loudspeaker for use with voice alarm systems
- suitable for both indoor and outdoor use
- exceptionally even sound dispersion
- SIDE LOBE FREE passive realization
- equipped with high performance speakers
- excellent speech intelligibility and sound quality
- a long reach
- weatherproof without requiring additional protection (protection class IP54 in accordance with IEC 529 / EN 60529)
- ball impact resistant front grille made from galvanised sheet steel

582654.W

Linea LEN-100 EN 54-24, white

Same as 582654.B, but white.



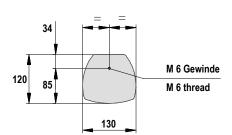


Color

Technical Data white, similar to RAL 9016, powder-coated

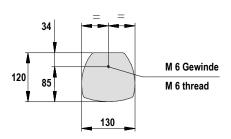
Accessories 582614.W

Wall mount WLX-100, white



582657.B Linea LEN-150 EN 54-24, black

NEW



Passive 100 V loudspeaker, with weatherproof aluminium housing, designed for use with voice alarm systems - certified according to EN 54-24, Type B, equipped with two high-quality 4" drivers with treated cones for optimum efficiency in speech and voice alarms.

Technical Data

SPL Pmax / 1 m Dispersion angle 118 dB

130° (H) x 14° (V) nominal; 360° (H) x 35° (V) @500 Hz; 190° (H) x 20° (V) @ 1000 Hz; 120° (H) x 14° (V) @ 2000

Hz; 95° (H) x 8° (V) @ 4000 Hz weatherproof aluminium housing, powder coated, steel

bracings black, similar to RAL 9005, powder-coated approx. 14.5 kg W: 130 mm H: 1460 mm D: 120 mm Color Weight Dimensions

Accessories

Housing

582614.B Wall mount WLX-100, black

Features

- EN 54-24 certified, 100 V loudspeaker for use with voice alarm systems
- suitable for both indoor and outdoor use
- exceptionally even sound dispersion
- SIDE LOBE FREE passive realization
- equipped with high performance speakers
- · excellent speech intelligibility and sound quality
- a long reach
- weatherproof without requiring additional protection (protection class IP54 in accordance with IEC 529 /
- ball impact resistant front grille made from galvanised sheet steel

582657.W





Linea LEN-150 EN 54-24, white

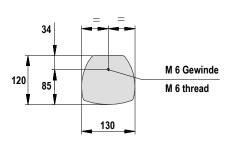
Same as 582657.B, but white.

Technical Data

Color white, similar to RAL 9016, powder-coated

Accessories

582614.W Wall mount WLX-100, white

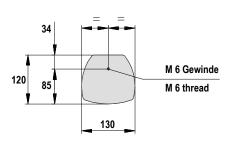


582660.B

Linea LEN-220 EN 54-24, black







Passive 100 V loudspeaker, with weatherproof aluminium housing, designed for use with voice alarm systems - certified according to EN 54-24, Type B, equipped with two high-quality 4" drivers with treated cones for optimum efficiency in speech and voice alarms.

Technical Data

120 dB

SPL Pmax / 1 m Dispersion angle 130° (H) x 14° (V) nominal; 360° (H) x 55° (V) @500 Hz; 190° (H) x 15° (V) @ 1000 Hz; 120° (H) x 14° (V) @ 2000

Hz; 95° (H) x 8° (V) @ 4000 Hz weatherproof aluminium housing, powder coated, steel

bracings black, similar to RAL 9005, powder-coated approx. 19.5 kg W: 130 mm H: 2200 mm D: 120 mm Color Weight Dimensions

Accessories

Housing

582614.B Wall mount WLX-100, black

Features

- EN 54-24 certified, 100 V loudspeaker for use with voice alarm systems
- suitable for both indoor and outdoor use
- · exceptionally even sound dispersion
- SIDE LOBE FREE passive realization
- equipped with high performance speakers
- · excellent speech intelligibility and sound quality
- weatherproof without requiring additional protection (protection class IP54 in accordance with IEC 529 / EN 60529)
- ball impact resistant front grille made from galvanised sheet steel

Linea LEN-20 EN 54-24, white



582660.W



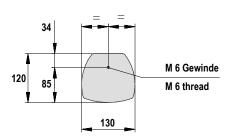
Same as 582660.B, but white.

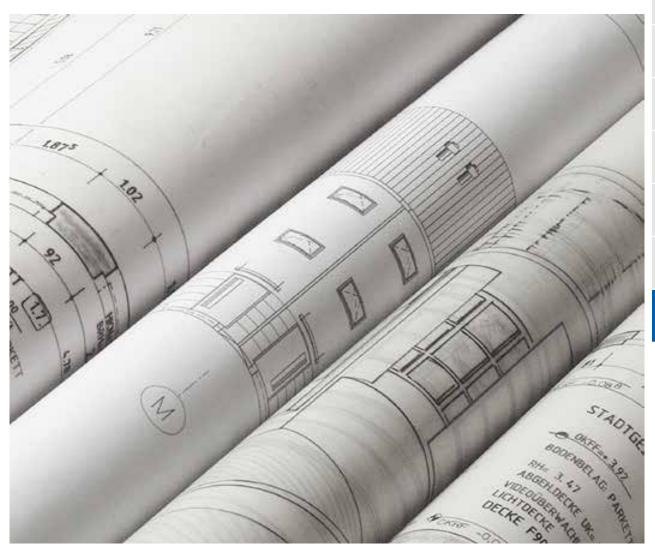
Technical Data

Color white, similar to RAL 9016, powder-coated

Accessories

582614.W Wall mount WLX-100, white





IndexPart Number Index98Keyword Index99-101

Part Number Index

Part No.	Page	Part No.	Page	Part No.	Page	Part No.	Page
580231	18	582407.FD	67	583331.21	35	583506	24
580232	18	582407.safe	66	583332	35	583507	30
580242	13, 19	582408	67	583341.21	37	583520	22
580243	13, 19	582408.FD	68	583342	17	583526	22
580248.11	20	582408.SAFE	68	583351	36	583529	24
580249.11	20	582420	69, 70	583361.22	6	583535	41
580261	21	582420.10	70	583362.22	7	583560	32
580262	21	582421	70	583371.21	33	583565	32
581215	85, 90	582422	71	583381.31	34	583651	53
581216	87	582422.10	71	583386.21	43, 51	583652	53
581228	84	582423	72	583392.11	44	583653	54
581238	90	582424	73	583393.11	45	583703	46
581239	90	582425	72	583394.11	44	583704	46
581240	90	582430	74	583401.21	55	583705	46
581252	84	582431	75	583410	56	583706	46
581254	82	582432	75	583413	15, 58	583707	46
581257	84	582433	76	583414	15, 57	583708	46
581258	85	582441	78	583422.21	55	583708.HO	46
581263	82	582460	79	583441	55	583709	46
581270	83	582461	79	583441.10	15, 55	583710	46
581271	86	582470	69	583444	55	583940	9
581272	86	582473	77	583444.10	55	583941	10
581276	83	582474	77	583451.21	55	583944	11
581277	83	582475	7.7.7.7.7.7.7.7.7.7.7.7.7.7.7.7.7	583452.21	55	583945	12
581286	87	582476	80	583466A	57	584100	48
581310	42	582477	80	583467A	57	584101	48
581316	42	582479	74	583469A	57	584102	48
581317	42	582480	63	583471.21	56	584961	27
581320			92	583472.21		584962	
581329		582650.W		583473.21		584963	
581340		582652.B		583476.21		586102	
581352		582652.W		583477.21		586103	
581353		582654.B		583481A		586104	
581355		582654.W		583482A		586115	
581357		582657.B		583483A		586116	
581721		582657.W		583486A		772386	
581721		582660.B		583487A		781336	
581723				583488A		784840.10	
581724		582660.W		583489		784841.10	
581725		583300.HO		583490		784856	
581725		583307		583491A		788603.10	
		583308					
581732		583311		583492		788606	
582400		583315.02		583496		805683	
582401		583316.21		583501.RE		HN-D32N	
582402		583316.SM		583502.RE		LSC-506	
582404		583317.21		583503.RE		LSC-606	
582406		583317.SM		583504.RE		X-MAP04	37
582407	66	583318	30	583505.RE	26		

Keyword Index

Keyword	Page	Keyword	Page
A		Digital Call Station DCS15 redundant	23
A L . 4 TM/ D0000	40 =4	Digital Call Station DCS plus	
Adapter TWI-RS232		Digital firefighter microphone DCSF1 redundant	26
Adhesive label for DCS "Esser by Honeywell"		Digital firefighter microphone DCSF12 redundant	t 25
Alarm transponder VARIODYN D1		Digital Key Module DKM18 for redundant call	
Audio-connection cable length 1.8 m	57	stations	24
В		Digital Key Module DKM plus	22
Dealgus achla DC 22 VADIODVAI D4	-	Digital Output Module DOM4-8	
Backup cable RC 22 VARIODYN D1		Digital Output Module DOM4-24	7
Backup cable RC 41 VARIODYN D1, 0.5 m		Doormaster-Smart-PAL-Telephone interface	45
Backup cable RC 41 VARIODYN D1, 2 m		Dummy plate 1 HU	46
Backup cable RC 44 VARIODYN D1, 0.5 m		Dummy plate 2 HU	
Backup cable RC 44 VARIODYN D1, 2 m		Dummy plate 3 HU	
Battery 12 V / 65 Ah		Dummy plate 4 HU	
Battery for emergency power supply 12 V / 10		Dummy plate 4 HU (DCSF)	
	14, 40	Dummy plate 4 HU (DCSF/DKM)	
C		DVD/CD/MP3/FM/AM audio player	
Cable for cabinet rear panel DOM4-8	55	Dynamic Microphone with Gooseneck	
-	55	E	
Cable set 24 V DC VARIODYN D1 Comprio 4			
57	/	Emergency power supply 24 V / 150 A	
Cable set for connecting batteries to VARIOD	YN D1	Emergency power supply PSU 24 V-2	
4XDxxxB amplifier		Emergency power supply PSU 24 V-2 net	
CAT5 patch cable, 0.5 m gray (Periphery)		Emergency power supply PSU 24 V-4	
CAT5 patch cable, 0.5 m green (DOM to amp		Emergency power supply PSU 24 V-4 net	39
		Enclosure for a firefighter paging microphone DC	SF
CAT5 patch cable, 1 m blue (DAL)			27
CAT5 patch cable, 1 m gray (Periphery)		Enclosure for one firefighter paging microphone	and
CAT5 patch cable, 1 m yellow (Ethernet)		one DKM	
CAT5 patch cable, 2 m blue (DAL)		End-of-Line module EOL	
CAT5 patch cable, 2 m yellow (Ethernet)		essernet module, 62.5 kBd for IQ8Control	
CAT5 patch cable, 3 m blue (DAL)		essernet module, 500 kBd for IQ8Control	
CAT5 patch cable, 3 m gray (Periphery)		External power supply DCU 2403	50
CAT5 patch cable, 3 m yellow (Ethernet)		F	
Ceiling Loudspeaker EDL 06-165/T			
Ceilling Speaker DL-E 06-130/T-EN		Fiber Optic module for FO Switch, multimode	44
Ceilling Speaker DL-E 06-130/T-EN.SAFE		Fiber Optic module for FO Switch, single mode	
Ceramic terminal and thermal fuse		Fibre Optic Switch for Ethernet ring	
Connection cable battery -PSU		Fire Brigade Call Station DCSF7	
Contact Interface Module CIM		Firedome for Ceiling Speaker Part No. 582407	
Control cable 12 for UIM		Fire dome for ceiling speaker Part No. 582408	
		Flush mounted volume controller, 5 W	
D		Flush mounted volume controller, 30 W	
DC/DC converter output voltage 12 V DC	50	Flush mounted volume controller, 60 W	
Desktop call station with pre chime DIGIM4		Flush-mounted XLR panel jack	
Desktop microphone with pre chime DIGIM1		FM/AM/USB/SD player	
Digital Call Station DCS2 redundant		Four-channel amplifier 4XD125B	
		Four-channel amplifier 4XD250B 1:	s, 19

Keyword Index

Keyword	Page	Keyword	Page
Four-channel amplifier 4XD300	20	10 W 6.5" round wall or ceiling surface mount	
Four-channel amplifier 4XD500		loudspeaker, metal	72
Four-channel amplifier 4XV300		6 W cabinet loudspeaker, ABS	83
Four-channel amplifier 4XV500	21	10 W 8" ceiling loudspeaker EN 54, metal	63
	4 .1.	10 W 8" round wall or ceiling surface mount lou	dspe-
Н		aker, metal	73
Hand-held microphone for VARIODYN D1 Con	nprio	10 W cabinet loudspeaker, ABS	
•	14	15 W horn loudspeaker, ABS	86
Horn Loudspeaker DK 10/T EN54		15 W horn loudspeaker EN 54, ABS	74
Horn Loudspeaker DK 15/T EN54		16 W spherical speaker EN 54, ABS	79
Housing for SEI	40	20 W column loudspeaker EN 54, metal	80
		20 W spherical loudspeaker, metal	85
I		20 W spherical speaker EN 54, ABS	79
Input cable DOM (G1) – amplifier (as of G2)	56	24 W 6.5" 2-way ceiling loudspeaker EN 54, me	etal 63
Input cable DOM (G1) - XV amplifier (G1)		30 W 2-way horn loudspeaker EN 54, ABS	76
Installation kit for redundant DCS		30 W horn loudspeaker, ABS	86
Interface module RS232 / 24 V	49	30 W horn loudspeaker EN 54, ABS	75
		40 W cabinet loudspeaker, ABS	83
K		40 W column oudspeaker EN 54, metal	80
Keyboard cover for DCS plus und DKM plus	24	6 W cabinet loudspeaker, wooden, EN 54-24	70
Keyboard cover for DCS VARIODYN D1 call st		Loudspeaker Box VIVA-3 302 WT, 15 W, white	87
	30	LWL converter for DCS multi mode	29
Key cap		LWL converter for DCS single mode	
		LWL converter multi mode	
L		LWL converter single mode	
Linea LEN-20 EN 54-24, black	92	M	
Linea LEN-20 EN 54-24, white	92, 96	IVI	
Linea LEN-60 EN 54-24, black	93	Mains Switching Unit MSU	3.3
Linea LEN-60 EN 54-24, white	93	Measuring microphone for D1 AVC in a 5" rece	ssed
Linea LEN-100 EN 54-24, black	94	ceiling housing	42
Linea LEN-100 EN 54-24, white		Microphone P4, for AVC	42
Linea LEN-150 EN 54-24, black		MMA 240 mixing amplifier	
Linea LEN-150 EN 54-24, white		Module housing for top-hat mounting rail	
Linea LEN-220 EN 54-24, black		Mounting kit 1	46
Loop Isolator Module LIM		Mounting kit for microphone P4	
2 x 6 W, 2 x 4" AB cabinet loudspeaker EN 54,	MDF	N	
2x6 W 2x4" ceiling loudspeaker EN 54, metal		Noise Detector	42
6 W 4" cabinet loudspeaker EN 54, metal		0	
6 W 5" ceiling loudspeaker EN 54 with fire dom		0	
metal		Output cable 2 amplifier DOM	15, 56
6 W 5" ceiling loudspeaker, metal		Output cable amplifier DOM	
6 W 6.5" ceiling loudspeaker EN 54, metal		Overvoltage protection for UIM contacts	35
6 W 6.5" ceiling loudspeaker EN 54.SAFE, me		P	
6 W 6.5" ceiling loudspeaker EN 54 with fire do		Г	
metal		PAMMI Plus client	53
6 W 6 5" flush mounted well loudeneaker EN 5		PAMMI Plus PA server	

Keyword Index

PAMMI Plus server/client 54 PC Touch Screen Call Station 32 Peripheral clip for top hat rail 58 Power amplifier 2XD250 18 Power amplifier 2XD400 18 Power supply for LWL converter 29 Power supply for telephone interface 45 Profile half-cylinder with standard closure 27 R Recessed Ceiling Loudspeaker DL 06-130/T-EN5464 Recessed Ceiling Loudspeaker DL 06-165/T-EN5464 Recessed Ceiling Loudspeaker DL 10-165/T plus-EN54 65 S SEI serial essernet interface EDP, bidirectional 49 10 W unidirectional sound projector EN 54, metal 77 20 W bidirectional sound projector EN 54, metal 78 20 W unidirectional sound projector EN 54, metal 77 20 W bidirectional sound projector EN 54, metal 77 Sound Projector DA-S 20-130/T EN54 78 Surface mount box 43 Surge voltage protection for Ethernet or DAL bus 48 Surge voltage protection module for connection to the mains 48 Surge voltage protection module for loudspeaker cables 48 System Communication Unit SCU 34 T TALK D dynamic microphone 60 TALK ST table stand 60 U Universal Interface Module UIM 35 UP-box for DIGISystem desktop paging microphon DIGIST09 31 V VARIODYN D1 Comprio 4-8 net (with Ethernet) 11 VARIODYN D1 Comprio 4-8 (Stand alone without Ethernet) 12 VARIODYN D1 Comprio 4-24 net (with Ethernet) 12 VARIODYN D1 Comprio 4-24 (Stand alone without Ethernet) 10	Keyword Page	!
PC Touch Screen Call Station 32 Peripheral clip for top hat rail 58 Power amplifier 2XD250 18 Power amplifier 2XD400 18 Power supply for LWL converter 29 Power supply for telephone interface 45 Profile half-cylinder with standard closure 27 R Recessed Ceiling Loudspeaker DL 06-130/T-EN5464 Recessed Ceiling Loudspeaker DL 06-165/T-EN5464 Recessed Ceiling Loudspeaker DL 10-165/T plus-EN54 65 S SS SEI serial essernet interface EDP, bidirectional 49 10 W unidirectional sound projector EN 54, metal 77 20 W bidirectional sound projector EN 54, metal 78 20 W unidirectional sound projector EN 54, metal 77 20 W unidirectional sound projector EN 54, metal 77 Sound Projector DA-S 20-130/T EN54 78 Surface mount box 43 Surge voltage protection for Ethernet or DAL bus 48 Surge voltage protection module for connection to the mains 48 Surge voltage protection module for loudspeaker cables 48 System Communication Unit SCU 34 T TALK D dynamic microphone 60 TALK ST table stand 60 U Universal Interface Module UIM 35 UP-box for DIGISystem desktop paging microphon DIGIST09 31 V VARIODYN D1 Comprio 4-8 net (with Ethernet) 11 VARIODYN D1 Comprio 4-8 (Stand alone without Ethernet) 9 VARIODYN D1 Comprio 4-24 net (with Ethernet) 12 VARIODYN D1 Comprio 4-24 (Stand alone without Ethernet) 9 VARIODYN D1 Comprio 4-24 (Stand alone without	PAMMI Plus server/client 54	
Peripheral clip for top hat rail 58 Power amplifier 2XD250 18 Power amplifier 2XD400 18 Power supply for LWL converter 29 Power supply for telephone interface 45 Profile half-cylinder with standard closure 27 R Recessed Ceiling Loudspeaker DL 06-130/T-EN5464 Recessed Ceiling Loudspeaker DL 06-165/T-EN5464 Recessed Ceiling Loudspeaker DL 10-165/T plus-EN54 65 S SEI serial essernet interface EDP, bidirectional 49 10 W unidirectional sound projector EN 54, metal 77 20 W bidirectional sound projector EN 54, metal 78 20 W unidirectional sound projector EN 54, metal 77 20 W unidirectional sound projector EN 54, metal 77 20 W projector DA-S 20-130/T EN54 78 Surface mount box 43 Surge voltage protection for Ethernet or DAL bus 48 Surge voltage protection module for connection to the mains 48 Surge voltage protection module for loudspeaker cables 48 System Communication Unit SCU 34 T TALK D dynamic microphone 60 TALK ST table stand 60 U Universal Interface Module UIM 35 UP-box for DIGISystem desktop paging microphon DIGIST09 31 V VARIODYN D1 Comprio 4-8 net (with Ethernet) 11 VARIODYN D1 Comprio 4-8 (Stand alone without Ethernet) 9 VARIODYN D1 Comprio 4-24 net (with Ethernet) 12 VARIODYN D1 Comprio 4-24 net (with Ethernet) 12 VARIODYN D1 Comprio 4-24 (Stand alone without		
Power amplifier 2XD250 18 Power amplifier 2XD400 18 Power supply for LWL converter 29 Power supply for LWL converter 29 Power supply for telephone interface 45 Profile half-cylinder with standard closure 27 R Recessed Ceiling Loudspeaker DL 06-130/T-EN5464 Recessed Ceiling Loudspeaker DL 06-165/T-EN5464 Recessed Ceiling Loudspeaker DL 10-165/T plus-EN54 65 S SEI serial essernet interface EDP, bidirectional 49 10 W unidirectional sound projector EN 54, metal 77 20 W bidirectional sound projector EN 54, metal 77 20 W unidirectional sound projector EN 54, metal 78 20 W unidirectional sound projector EN 54, metal 77 Sound Projector DA-S 20-130/T EN54 78 Surface mount box 43 Surge voltage protection for Ethernet or DAL bus 48 Surge voltage protection module for connection to the mains 48 Surge voltage protection module for loudspeaker cables 48 System Communication Unit SCU 34 T TALK D dynamic microphone 60 TALK ST table stand 60 U Universal Interface Module UIM 35 UP-box for DIGISystem desktop paging microphon DIGIST09 31 V VARIODYN D1 Comprio 4-8 net (with Ethernet) 11 VARIODYN D1 Comprio 4-8 (Stand alone without Ethernet) 9 VARIODYN D1 Comprio 4-24 net (with Ethernet) 12 VARIODYN D1 Comprio 4-24 net (with Ethernet) 12 VARIODYN D1 Comprio 4-24 (Stand alone without		
Power amplifier 2XD400 18 Power supply for LWL converter 29 Power supply for telephone interface 45 Profile half-cylinder with standard closure 27 R Recessed Ceiling Loudspeaker DL 06-130/T-EN5464 Recessed Ceiling Loudspeaker DL 06-165/T-EN5464 Recessed Ceiling Loudspeaker DL 10-165/T plus-EN54 65 S SEI serial essernet interface EDP, bidirectional 49 10 W unidirectional sound projector EN 54, metal 77 20 W bidirectional sound projector EN 54, metal 77 20 W unidirectional sound projector EN 54, metal 78 20 W unidirectional sound projector EN 54, metal 77 Sound Projector DA-S 20-130/T EN54 78 Surface mount box 43 Surge voltage protection for Ethernet or DAL bus 48 Surge voltage protection for Ethernet or DAL bus 48 Surge voltage protection module for connection to the mains 48 Surge voltage protection module for loudspeaker cables 48 System Communication Unit SCU 34 T TALK D dynamic microphone 60 TALK ST table stand 60 U Universal Interface Module UIM 35 UP-box for DIGISystem desktop paging microphon DIGIST09 31 V VARIODYN D1 Comprio 4-8 net (with Ethernet) 11 VARIODYN D1 Comprio 4-8 (Stand alone without Ethernet) 9 VARIODYN D1 Comprio 4-24 net (with Ethernet) 12 VARIODYN D1 Comprio 4-24 net (with Ethernet) 12 VARIODYN D1 Comprio 4-24 (Stand alone without		
Power supply for LWL converter 45 Profile half-cylinder with standard closure 27 R Recessed Ceiling Loudspeaker DL 06-130/T-EN5464 Recessed Ceiling Loudspeaker DL 06-165/T-EN5464 Recessed Ceiling Loudspeaker DL 10-165/T plus-EN54 65 S SEI serial essernet interface EDP, bidirectional 49 10 W unidirectional sound projector EN 54, metal 77 20 W bidirectional sound projector EN 54, metal 77 20 W unidirectional sound projector EN 54, metal 77 20 W unidirectional sound projector EN 54, metal 77 20 W unidirectional sound projector EN 54, metal 77 Sound Projector DA-S 20-130/T EN54 78 Surface mount box 43 Surge voltage protection for Ethernet or DAL bus 48 Surge voltage protection module for connection to the mains 48 Surge voltage protection module for loudspeaker cables 48 System Communication Unit SCU 34 T TALK D dynamic microphone 60 TALK ST table stand 60 U Universal Interface Module UIM 35 UP-box for DIGISystem desktop paging microphon DIGIST09 31 V VARIODYN D1 Comprio 4-8 net (with Ethernet) 11 VARIODYN D1 Comprio 4-8 (Stand alone without Ethernet) 9 VARIODYN D1 Comprio 4-24 net (with Ethernet) 12 VARIODYN D1 Comprio 4-24 (Stand alone without		
Power supply for telephone interface 27 Profile half-cylinder with standard closure 27 R Recessed Ceiling Loudspeaker DL 06-130/T-EN5464 Recessed Ceiling Loudspeaker DL 06-165/T-EN5464 Recessed Ceiling Loudspeaker DL 10-165/T plus-EN54 65 S SEI serial essernet interface EDP, bidirectional 49 10 W unidirectional sound projector EN 54, metal 77 20 W bidirectional sound projector EN 54, metal 78 20 W unidirectional sound projector EN 54, metal 77 20 W bidirectional sound projector EN 54, metal 78 20 W unidirectional sound projector EN 54, metal 77 Sound Projector DA-S 20-130/T EN54 78 Surface mount box 43 Surge voltage protection for Ethernet or DAL bus 48 Surge voltage protection module for connection to the mains 48 Surge voltage protection module for loudspeaker cables 48 System Communication Unit SCU 34 T TALK D dynamic microphone 60 TALK ST table stand 60 U Universal Interface Module UIM 35 UP-box for DIGISystem desktop paging microphon DIGIST09 31 V VARIODYN D1 Comprio 4-8 net (with Ethernet) 11 VARIODYN D1 Comprio 4-8 (Stand alone without Ethernet) 9 VARIODYN D1 Comprio 4-24 net (with Ethernet) 12 VARIODYN D1 Comprio 4-24 (Stand alone without		
Profile half-cylinder with standard closure R Recessed Ceiling Loudspeaker DL 06-130/T-EN5464 Recessed Ceiling Loudspeaker DL 06-165/T-EN5464 Recessed Ceiling Loudspeaker DL 10-165/T plus-EN54 65 S SEI serial essernet interface EDP, bidirectional 49 10 W unidirectional sound projector EN 54, metal 77 20 W bidirectional sound projector EN 54, metal 78 20 W unidirectional sound projector EN 54, metal 77 20 W bidirectional sound projector EN 54, metal 78 20 W unidirectional sound projector EN 54, metal 77 Sound Projector DA-S 20-130/T EN54 78 Surface mount box 43 Surge voltage protection for Ethernet or DAL bus 48 Surge voltage protection module for connection to the mains 48 Surge voltage protection module for loudspeaker cables 48 System Communication Unit SCU 34 T TALK D dynamic microphone 60 TALK ST table stand 60 U Universal Interface Module UIM 35 UP-box for DIGISystem desktop paging microphon DIGIST09 31 V VARIODYN D1 Comprio 4-8 net (with Ethernet) 11 VARIODYN D1 Comprio 4-8 (Stand alone without Ethernet) 9 VARIODYN D1 Comprio 4-24 net (with Ethernet) 12 VARIODYN D1 Comprio 4-24 (Stand alone without		
Recessed Ceiling Loudspeaker DL 06-130/T-EN5464 Recessed Ceiling Loudspeaker DL 06-165/T-EN5464 Recessed Ceiling Loudspeaker DL 10-165/T plus-EN54 65 S SEI serial essernet interface EDP, bidirectional 49 10 W unidirectional sound projector EN 54, metal 77 20 W bidirectional sound projector EN 54, metal 78 20 W unidirectional sound projector EN 54, metal 78 20 W unidirectional sound projector EN 54, metal 77 Sound Projector DA-S 20-130/T EN54 78 Surface mount box 43 Surge voltage protection for Ethernet or DAL bus 48 Surge voltage protection module for connection to the mains 48 Surge voltage protection module for loudspeaker cables 48 System Communication Unit SCU 34 T TALK D dynamic microphone 60 TALK ST table stand 60 U Universal Interface Module UIM 35 UP-box for DIGISystem desktop paging microphon DIGIST09 31 V VARIODYN D1 Comprio 4-8 net (with Ethernet) 11 VARIODYN D1 Comprio 4-8 (Stand alone without Ethernet) 9 VARIODYN D1 Comprio 4-24 net (with Ethernet) 12		
Recessed Ceiling Loudspeaker DL 06-130/T-EN5464 Recessed Ceiling Loudspeaker DL 06-165/T-EN5464 Recessed Ceiling Loudspeaker DL 10-165/T plus-EN54 65 S SEI serial essernet interface EDP, bidirectional 49 10 W unidirectional sound projector EN 54, metal 77 20 W bidirectional sound projector EN 54, metal 78 20 W unidirectional sound projector EN 54, metal 78 20 W unidirectional sound projector EN 54, metal 77 Sound Projector DA-S 20-130/T EN54 78 Surface mount box 43 Surge voltage protection for Ethernet or DAL bus 48 Surge voltage protection module for connection to the mains 48 Surge voltage protection module for loudspeaker cables 48 System Communication Unit SCU 34 T TALK D dynamic microphone 60 TALK ST table stand 60 U Universal Interface Module UIM 35 UP-box for DIGISystem desktop paging microphon DIGIST09 31 V VARIODYN D1 Comprio 4-8 net (with Ethernet) 11 VARIODYN D1 Comprio 4-8 (Stand alone without Ethernet) 9 VARIODYN D1 Comprio 4-24 net (with Ethernet) 12 VARIODYN D1 Comprio 4-24 (Stand alone without	•	•
Recessed Ceiling Loudspeaker DL 06-165/T-EN5464 Recessed Ceiling Loudspeaker DL 10-165/T plus-EN54 65 S SEI serial essernet interface EDP, bidirectional 49 10 W unidirectional sound projector EN 54, metal 77 20 W bidirectional sound projector EN 54, metal 78 20 W unidirectional sound projector EN 54, metal 78 20 W unidirectional sound projector EN 54, metal 77 Sound Projector DA-S 20-130/T EN54 78 Surface mount box 43 Surge voltage protection for Ethernet or DAL bus 48 Surge voltage protection module for connection to the mains 48 Surge voltage protection module for loudspeaker cables 48 System Communication Unit SCU 34 T TALK D dynamic microphone 60 TALK ST table stand 60 U Universal Interface Module UIM 35 UP-box for DIGISystem desktop paging microphon DIGIST09 31 V VARIODYN D1 Comprio 4-8 net (with Ethernet) 11 VARIODYN D1 Comprio 4-8 (Stand alone without Ethernet) 9 VARIODYN D1 Comprio 4-24 net (with Ethernet) 12 VARIODYN D1 Comprio 4-24 (Stand alone without		
Recessed Ceiling Loudspeaker DL 10-165/T plus-EN54 65 S SEI serial essernet interface EDP, bidirectional 49 10 W unidirectional sound projector EN 54, metal 77 20 W bidirectional sound projector EN 54, metal 78 20 W unidirectional sound projector, ABS 85 20 W unidirectional sound projector EN 54, metal 77 Sound Projector DA-S 20-130/T EN54 78 Surface mount box 43 Surge voltage protection for Ethernet or DAL bus 48 Surge voltage protection module for connection to the mains 48 Surge voltage protection module for loudspeaker cables 48 System Communication Unit SCU 34 T TALK D dynamic microphone 60 TALK ST table stand 60 U Universal Interface Module UIM 35 UP-box for DIGISystem desktop paging microphon DIGIST09 31 V VARIODYN D1 Comprio 4-8 net (with Ethernet) 11 VARIODYN D1 Comprio 4-8 (Stand alone without Ethernet) 9 VARIODYN D1 Comprio 4-24 net (with Ethernet) 12		
SS SEI serial essernet interface EDP, bidirectional 49 10 W unidirectional sound projector EN 54, metal 77 20 W bidirectional sound projector EN 54, metal 78 20 W unidirectional sound projector EN 54, metal 78 20 W unidirectional sound projector EN 54, metal 77 Sound Projector DA-S 20-130/T EN54 78 Surface mount box 43 Surge voltage protection for Ethernet or DAL bus 48 Surge voltage protection module for connection to the mains 48 Surge voltage protection module for loudspeaker cables 48 System Communication Unit SCU 34 T TALK D dynamic microphone 60 TALK ST table stand 60 U Universal Interface Module UIM 35 UP-box for DIGISystem desktop paging microphon DIGIST09 31 V VARIODYN D1 Comprio 4-8 net (with Ethernet) 11 VARIODYN D1 Comprio 4-8 (Stand alone without Ethernet) 9 VARIODYN D1 Comprio 4-24 net (with Ethernet) 12 VARIODYN D1 Comprio 4-24 net (with Ethernet) 12		•
SEI serial essernet interface EDP, bidirectional 49 10 W unidirectional sound projector EN 54, metal 77 20 W bidirectional sound projector EN 54, metal 78 20 W unidirectional sound projector, ABS 85 20 W unidirectional sound projector EN 54, metal 77 Sound Projector DA-S 20-130/T EN54 78 Surface mount box 43 Surge voltage protection for Ethernet or DAL bus 48 Surge voltage protection module for connection to the mains 48 Surge voltage protection module for loudspeaker cables 48 System Communication Unit SCU 34 T TALK D dynamic microphone 60 TALK ST table stand 60 U Universal Interface Module UIM 35 UP-box for DIGISystem desktop paging microphon DIGIST09 31 V VARIODYN D1 Comprio 4-8 net (with Ethernet) 11 VARIODYN D1 Comprio 4-8 (Stand alone without Ethernet) 9 VARIODYN D1 Comprio 4-24 net (with Ethernet) 12 VARIODYN D1 Comprio 4-24 net (with Ethernet) 12	•	
SEI serial essernet interface EDP, bidirectional 49 10 W unidirectional sound projector EN 54, metal 77 20 W bidirectional sound projector EN 54, metal 78 20 W unidirectional sound projector, ABS 85 20 W unidirectional sound projector, ABS 85 20 W unidirectional sound projector EN 54, metal 77 Sound Projector DA-S 20-130/T EN54 78 Surface mount box 43 Surge voltage protection for Ethernet or DAL bus 48 Surge voltage protection module for connection to the mains 48 Surge voltage protection module for loudspeaker cables 48 System Communication Unit SCU 34 T TALK D dynamic microphone 60 TALK ST table stand 60 U Universal Interface Module UIM 35 UP-box for DIGISystem desktop paging microphon DIGIST09 31 V VARIODYN D1 Comprio 4-8 net (with Ethernet) 11 VARIODYN D1 Comprio 4-8 (Stand alone without Ethernet) 9 VARIODYN D1 Comprio 4-24 net (with Ethernet) 12 VARIODYN D1 Comprio 4-24 (Stand alone without		•
10 W unidirectional sound projector EN 54, metal 77 20 W bidirectional sound projector EN 54, metal 78 20 W unidirectional sound projector, ABS 85 20 W unidirectional sound projector EN 54, metal 77 Sound Projector DA-S 20-130/T EN54 78 Surface mount box 43 Surge voltage protection for Ethernet or DAL bus 48 Surge voltage protection module for connection to the mains 48 Surge voltage protection module for loudspeaker cables 48 System Communication Unit SCU 34 T TALK D dynamic microphone 60 TALK ST table stand 60 U Universal Interface Module UIM 35 UP-box for DIGISystem desktop paging microphon DIGIST09 31 V VARIODYN D1 Comprio 4-8 net (with Ethernet) 11 VARIODYN D1 Comprio 4-8 (Stand alone without Ethernet) 9 VARIODYN D1 Comprio 4-24 net (with Ethernet) 12 VARIODYN D1 Comprio 4-24 net (with Ethernet) 12 VARIODYN D1 Comprio 4-24 (Stand alone without	S	
20 W bidirectional sound projector EN 54, metal 78 20 W unidirectional sound projector, ABS 85 20 W unidirectional sound projector EN 54, metal 77 Sound Projector DA-S 20-130/T EN54 78 Surface mount box 43 Surge voltage protection for Ethernet or DAL bus 48 Surge voltage protection module for connection to the mains 48 Surge voltage protection module for loudspeaker cables 48 System Communication Unit SCU 34 T TALK D dynamic microphone 60 TALK ST table stand 60 U Universal Interface Module UIM 35 UP-box for DIGISystem desktop paging microphon DIGIST09 31 V VARIODYN D1 Comprio 4-8 net (with Ethernet) 11 VARIODYN D1 Comprio 4-8 (Stand alone without Ethernet) 9 VARIODYN D1 Comprio 4-24 net (with Ethernet) 12 VARIODYN D1 Comprio 4-24 net (with Ethernet) 12 VARIODYN D1 Comprio 4-24 (Stand alone without	SEI serial essernet interface EDP, bidirectional 49	ļ.
20 W bidirectional sound projector EN 54, metal 78 20 W unidirectional sound projector, ABS 85 20 W unidirectional sound projector EN 54, metal 77 Sound Projector DA-S 20-130/T EN54 78 Surface mount box 43 Surge voltage protection for Ethernet or DAL bus 48 Surge voltage protection module for connection to the mains 48 Surge voltage protection module for loudspeaker cables 48 System Communication Unit SCU 34 T TALK D dynamic microphone 60 TALK ST table stand 60 U Universal Interface Module UIM 35 UP-box for DIGISystem desktop paging microphon DIGIST09 31 V VARIODYN D1 Comprio 4-8 net (with Ethernet) 11 VARIODYN D1 Comprio 4-8 (Stand alone without Ethernet) 9 VARIODYN D1 Comprio 4-24 net (with Ethernet) 12 VARIODYN D1 Comprio 4-24 net (with Ethernet) 12 VARIODYN D1 Comprio 4-24 (Stand alone without	10 W unidirectional sound projector EN 54, metal 77	
20 W unidirectional sound projector, ABS 20 W unidirectional sound projector EN 54, metal 77 Sound Projector DA-S 20-130/T EN54 78 Surface mount box 43 Surge voltage protection for Ethernet or DAL bus 48 Surge voltage protection module for connection to the mains 48 Surge voltage protection module for loudspeaker cables 48 System Communication Unit SCU 34 T TALK D dynamic microphone 60 TALK ST table stand 60 U Universal Interface Module UIM 35 UP-box for DIGISystem desktop paging microphon DIGIST09 31 V VARIODYN D1 Comprio 4-8 net (with Ethernet) 11 VARIODYN D1 Comprio 4-8 (Stand alone without Ethernet) 9 VARIODYN D1 Comprio 4-24 net (with Ethernet) 12 VARIODYN D1 Comprio 4-24 net (with Ethernet) 12 VARIODYN D1 Comprio 4-24 (Stand alone without		
20 W unidirectional sound projector EN 54, metal 77 Sound Projector DA-S 20-130/T EN54 78 Surface mount box 43 Surge voltage protection for Ethernet or DAL bus 48 Surge voltage protection module for connection to the mains 48 Surge voltage protection module for loudspeaker cables 48 System Communication Unit SCU 34 T TALK D dynamic microphone 60 TALK ST table stand 60 U Universal Interface Module UIM 35 UP-box for DIGISystem desktop paging microphon DIGIST09 31 V VARIODYN D1 Comprio 4-8 net (with Ethernet) 11 VARIODYN D1 Comprio 4-8 (Stand alone without Ethernet) 9 VARIODYN D1 Comprio 4-24 net (with Ethernet) 12 VARIODYN D1 Comprio 4-24 net (with Ethernet) 12 VARIODYN D1 Comprio 4-24 (Stand alone without		
Sound Projector DA-S 20-130/T EN54 78 Surface mount box 43 Surge voltage protection for Ethernet or DAL bus 48 Surge voltage protection module for connection to the mains 48 Surge voltage protection module for loudspeaker cables 48 System Communication Unit SCU 34 T TALK D dynamic microphone 60 TALK ST table stand 60 U Universal Interface Module UIM 35 UP-box for DIGISystem desktop paging microphon DIGIST09 31 V VARIODYN D1 Comprio 4-8 net (with Ethernet) 11 VARIODYN D1 Comprio 4-8 (Stand alone without Ethernet) 9 VARIODYN D1 Comprio 4-24 net (with Ethernet) 12 VARIODYN D1 Comprio 4-24 (Stand alone without	· -	
Surface mount box 43 Surge voltage protection for Ethernet or DAL bus 48 Surge voltage protection module for connection to the mains 48 Surge voltage protection module for loudspeaker cables 48 System Communication Unit SCU 34 T TALK D dynamic microphone 60 TALK ST table stand 60 U Universal Interface Module UIM 35 UP-box for DIGISystem desktop paging microphon DIGIST09 31 V VARIODYN D1 Comprio 4-8 net (with Ethernet) 11 VARIODYN D1 Comprio 4-8 (Stand alone without Ethernet) 9 VARIODYN D1 Comprio 4-24 net (with Ethernet) 12 VARIODYN D1 Comprio 4-24 (Stand alone without		
Surge voltage protection for Ethernet or DAL bus 48 Surge voltage protection module for connection to the mains 48 Surge voltage protection module for loudspeaker cables 48 System Communication Unit SCU 34 T TALK D dynamic microphone 60 TALK ST table stand 60 U Universal Interface Module UIM 35 UP-box for DIGISystem desktop paging microphon DIGIST09 31 V VARIODYN D1 Comprio 4-8 net (with Ethernet) 11 VARIODYN D1 Comprio 4-8 (Stand alone without Ethernet) 9 VARIODYN D1 Comprio 4-24 net (with Ethernet) 12 VARIODYN D1 Comprio 4-24 (Stand alone without	•	
Surge voltage protection module for connection to the mains		
the mains 48 Surge voltage protection module for loudspeaker cables 48 System Communication Unit SCU 34 T TALK D dynamic microphone 60 TALK ST table stand 60 U Universal Interface Module UIM 35 UP-box for DIGISystem desktop paging microphon DIGIST09 31 V VARIODYN D1 Comprio 4-8 net (with Ethernet) 11 VARIODYN D1 Comprio 4-8 (Stand alone without Ethernet) 9 VARIODYN D1 Comprio 4-24 net (with Ethernet) 12 VARIODYN D1 Comprio 4-24 (Stand alone without 12 VARIODYN D1 Comprio 4-24 (Stand alone without 12		•
Surge voltage protection module for loudspeaker cables 48 System Communication Unit SCU 34 T TALK D dynamic microphone 60 TALK ST table stand 60 U Universal Interface Module UIM 35 UP-box for DIGISystem desktop paging microphon DIGIST09 31 V VARIODYN D1 Comprio 4-8 net (with Ethernet) 11 VARIODYN D1 Comprio 4-8 (Stand alone without Ethernet) 9 VARIODYN D1 Comprio 4-24 net (with Ethernet) 12 VARIODYN D1 Comprio 4-24 (Stand alone without 12 VARIODYN D1 Comprio 4-24 (Stand alone without 12		
cables 48 System Communication Unit SCU 34 T TALK D dynamic microphone 60 TALK ST table stand 60 U Universal Interface Module UIM 35 UP-box for DIGISystem desktop paging microphon DIGIST09 31 V VARIODYN D1 Comprio 4-8 net (with Ethernet) 11 VARIODYN D1 Comprio 4-8 (Stand alone without Ethernet) 9 VARIODYN D1 Comprio 4-24 net (with Ethernet) 12 VARIODYN D1 Comprio 4-24 (Stand alone without		•
T TALK D dynamic microphone 60 TALK ST table stand 60 U Universal Interface Module UIM 35 UP-box for DIGISystem desktop paging microphon DIGIST09 31 V VARIODYN D1 Comprio 4-8 net (with Ethernet) 11 VARIODYN D1 Comprio 4-8 (Stand alone without Ethernet) 9 VARIODYN D1 Comprio 4-24 net (with Ethernet) 12 VARIODYN D1 Comprio 4-24 (Stand alone without		!
TALK D dynamic microphone 60 TALK ST table stand 60 U Universal Interface Module UIM 35 UP-box for DIGISystem desktop paging microphon DIGIST09 31 V VARIODYN D1 Comprio 4-8 net (with Ethernet) 11 VARIODYN D1 Comprio 4-8 (Stand alone without Ethernet) 9 VARIODYN D1 Comprio 4-24 net (with Ethernet) 12 VARIODYN D1 Comprio 4-24 (Stand alone without		
TALK D dynamic microphone 60 TALK ST table stand 60 U Universal Interface Module UIM 35 UP-box for DIGISystem desktop paging microphon DIGIST09 31 V VARIODYN D1 Comprio 4-8 net (with Ethernet) 11 VARIODYN D1 Comprio 4-8 (Stand alone without Ethernet) 9 VARIODYN D1 Comprio 4-24 net (with Ethernet) 12 VARIODYN D1 Comprio 4-24 (Stand alone without	•	•
TALK ST table stand 60 U Universal Interface Module UIM 35 UP-box for DIGISystem desktop paging microphon DIGIST09 31 V VARIODYN D1 Comprio 4-8 net (with Ethernet) 11 VARIODYN D1 Comprio 4-8 (Stand alone without Ethernet) 9 VARIODYN D1 Comprio 4-24 net (with Ethernet) 12 VARIODYN D1 Comprio 4-24 (Stand alone without	Т	
U Universal Interface Module UIM 35 UP-box for DIGISystem desktop paging microphon DIGIST09 31 V VARIODYN D1 Comprio 4-8 net (with Ethernet) 11 VARIODYN D1 Comprio 4-8 (Stand alone without Ethernet) 9 VARIODYN D1 Comprio 4-24 net (with Ethernet) 12 VARIODYN D1 Comprio 4-24 (Stand alone without	TALK D dynamic microphone 60	!
Universal Interface Module UIM 35 UP-box for DIGISystem desktop paging microphon DIGIST09 31 V VARIODYN D1 Comprio 4-8 net (with Ethernet) 11 VARIODYN D1 Comprio 4-8 (Stand alone without Ethernet) 9 VARIODYN D1 Comprio 4-24 net (with Ethernet) 12 VARIODYN D1 Comprio 4-24 (Stand alone without	TALK ST table stand 60	
UP-box for DIGISystem desktop paging microphon DIGIST09 31 V VARIODYN D1 Comprio 4-8 net (with Ethernet) 11 VARIODYN D1 Comprio 4-8 (Stand alone without Ethernet) 9 VARIODYN D1 Comprio 4-24 net (with Ethernet) 12 VARIODYN D1 Comprio 4-24 (Stand alone without	U	
UP-box for DIGISystem desktop paging microphon DIGIST09 31 V VARIODYN D1 Comprio 4-8 net (with Ethernet) 11 VARIODYN D1 Comprio 4-8 (Stand alone without Ethernet) 9 VARIODYN D1 Comprio 4-24 net (with Ethernet) 12 VARIODYN D1 Comprio 4-24 (Stand alone without	Universal Interface Module LIIM 35	
V VARIODYN D1 Comprio 4-8 net (with Ethernet) 11 VARIODYN D1 Comprio 4-8 (Stand alone without Ethernet) 9 VARIODYN D1 Comprio 4-24 net (with Ethernet) 12 VARIODYN D1 Comprio 4-24 (Stand alone without Ethernet) 12		
V VARIODYN D1 Comprio 4-8 net (with Ethernet) 11 VARIODYN D1 Comprio 4-8 (Stand alone without Ethernet) 9 VARIODYN D1 Comprio 4-24 net (with Ethernet) 12 VARIODYN D1 Comprio 4-24 (Stand alone without		
VARIODYN D1 Comprio 4-8 (Stand alone without Ethernet) 9 VARIODYN D1 Comprio 4-24 net (with Ethernet) 12 VARIODYN D1 Comprio 4-24 (Stand alone without	V	
VARIODYN D1 Comprio 4-8 (Stand alone without Ethernet) 9 VARIODYN D1 Comprio 4-24 net (with Ethernet) 12 VARIODYN D1 Comprio 4-24 (Stand alone without	VARIODYN D1 Comprio 4-8 net (with Ethernet) 11	
Ethernet) 9 VARIODYN D1 Comprio 4-24 net (with Ethernet) 12 VARIODYN D1 Comprio 4-24 (Stand alone without	·	
VARIODYN D1 Comprio 4-24 net (with Ethernet) 12 VARIODYN D1 Comprio 4-24 (Stand alone without	·	,
VARIODYN D1 Comprio 4-24 (Stand alone without		
·	·	•
	·	i
Ventilation panel 1 HU (Honeywell branding) 46		

Keyword	Page
Ventilation panel 1 HU (without branding)	
View Control Module VCM	36
W	
Wall/Ceiling Loudspeaker Round EDL A 10-165/T	84
Wall Surface Mount Speaker EWA06-165/T, white	84
Wall surface mount speaker i Speak 6	84
Wall Surface Mount Speaker WA 06-165/T-EN54	69
Wall Surface mount Speaker WA 06-165/T	
Metal-EN54	70
Wall-surface mount terminal box for DCS	30
X	
XLR cable 1 m, plug jack length 1 m	57
XLR cable 10 m, plug jack length 10 m	57

More informations:

www.hls-austria.com Phone: +43(0)1 600 60 30 Fax: +43(0)1 600 60 30-900 Email: hls-austria@honeywell.com

Honeywell Life Safety Austria GmbH

Technologiestr. 5, building F, 3rd floor A-1230 Vienna

